


# Project Specification for My first Project

Created: May 13, 2018 8:09:53 PM

Author: arishh2@gmail.com (arishh2@gmail.com)

This document was generated using the Pidoco° Prototype Creator.  
Please consider the environment before printing this document.



# Contents

## 1 Screenflows

### 1.1 My Pidoco Screenflow 1

## 2 Pages

### 2.1 Admin Panel

### 2.2 Article Page

### 2.3 Comments approval

### 2.4 Homepage

### 2.5 Login

### 2.6 MM Users

### 2.7 Poll Setup

### 2.8 Signup

### 2.9 add article

### 2.10 add poll

### 2.11 edit article

### 2.12 header n footer

### 2.13 landing

### 2.14 nav mods

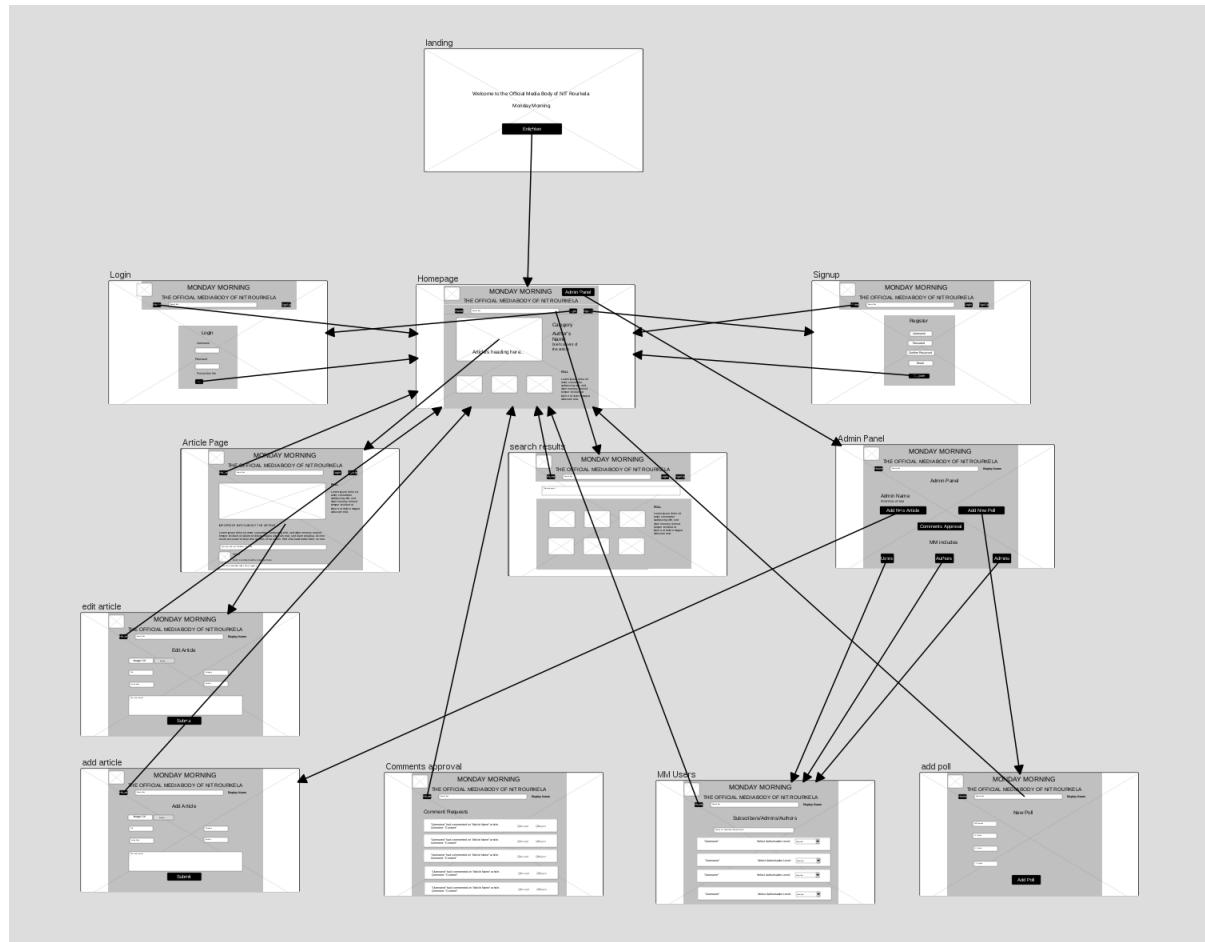
### 2.15 search results

---

---

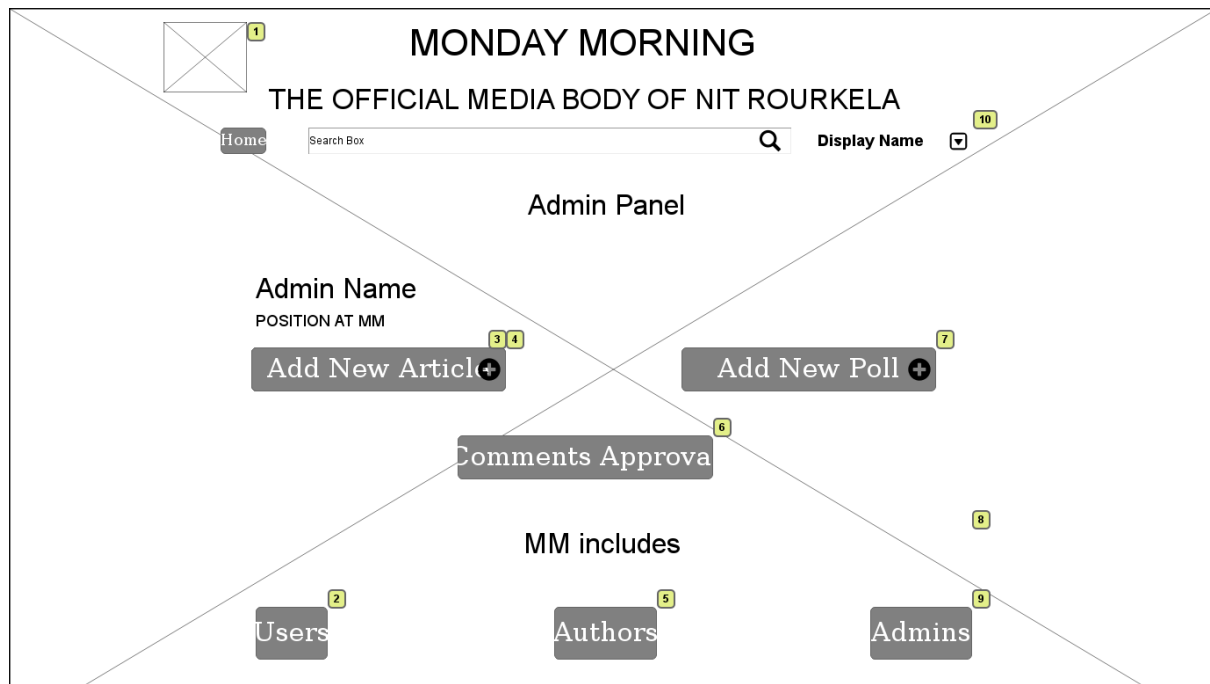
# 1. Screenflows

## 1.1 My Pidoco Screenflow 1



## 2. Pages

### 2.1 Admin Panel



- (1) - **Image**  
**Notes:** MM logo
- (2) - **IphoneButton**  
**Notes:** When clicked, goes to a page containing all users with a search bar at the top.  
Admin can change the authorisation level at that page  
**Interactions**  
-----  
**Click action**  
**Change page reaction** *Opening option:* Normal link (with reload) *Target:* MM Users .
- (3) - **IphoneButton**  
**Interactions**  
-----  
**Click action**  
**Change page reaction** *Opening option:* Normal link (with reload) *Target:* add article.
- (4) - **IphoneButton**  
**Interactions**  
-----  
**Click action**

**Change page reaction** *Opening option:* Normal link (with reload) *Target:* add article.

(5) - **IphoneButton**

**Notes:** When clicked, goes to a page containing all Authors with a search bar at the top.

Admin can change the authorisation level at that page

**Interactions**

-----

**Click action**

**Change page reaction** *Opening option:* Normal link (with reload) *Target:* MM Users .

(6) - **IphoneButton**

**Interactions**

-----

**Click action**

**Change page reaction** *Opening option:* Normal link (with reload) *Target:* Comments approval.

(7) - **IphoneButton**

**Interactions**

-----

**Click action**

**Change page reaction** *Opening option:* Normal link (with reload) *Target:* add poll.

(8) - **Group**

(9) - **IphoneButton**

**Notes:** When clicked, goes to a page containing all Admins with a search bar at the top.

Admin can change the authorisation level at that page

**Interactions**

-----

**Click action**

**Change page reaction** *Opening option:* Normal link (with reload) *Target:* MM Users .

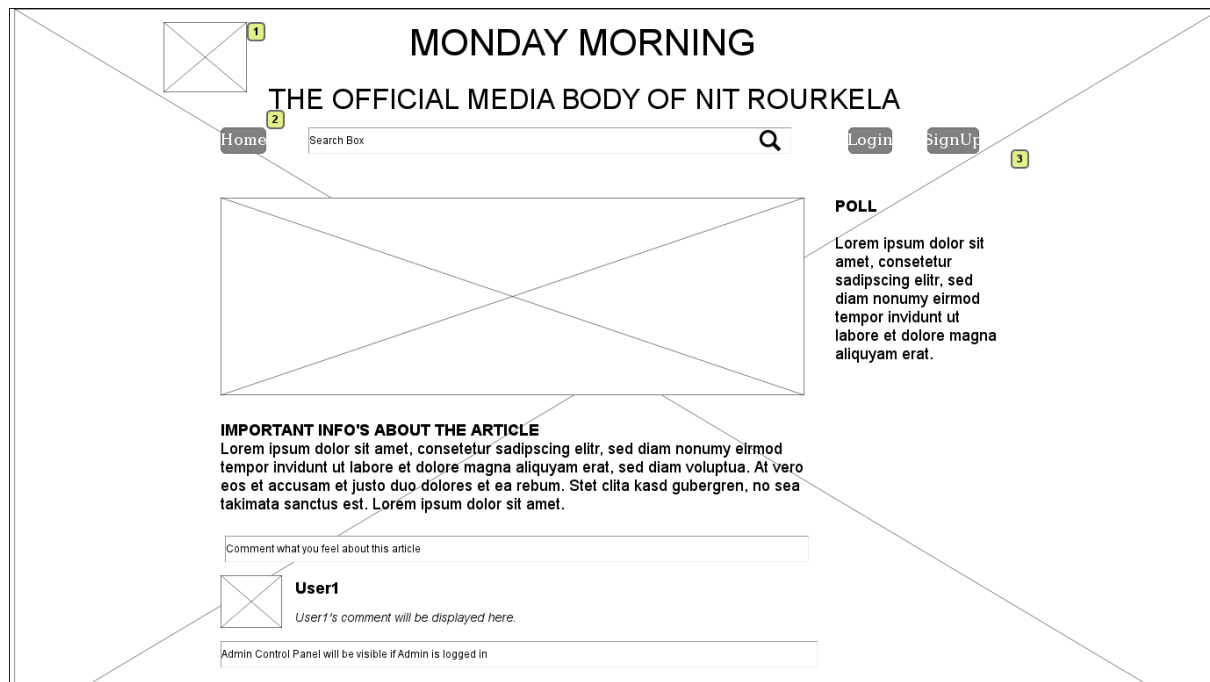
(10) **Icon**

- **Notes:** Show admin control panel  
then log out

---

---

## 2.2 Article Page



- (1) - **Image**  
**Notes:** MM logo

- (2) - **IphoneButton**  
**Interactions**

-----

### Click action

**Change page reaction** *Opening option:* Normal link (with reload) *Target:* Homepage.

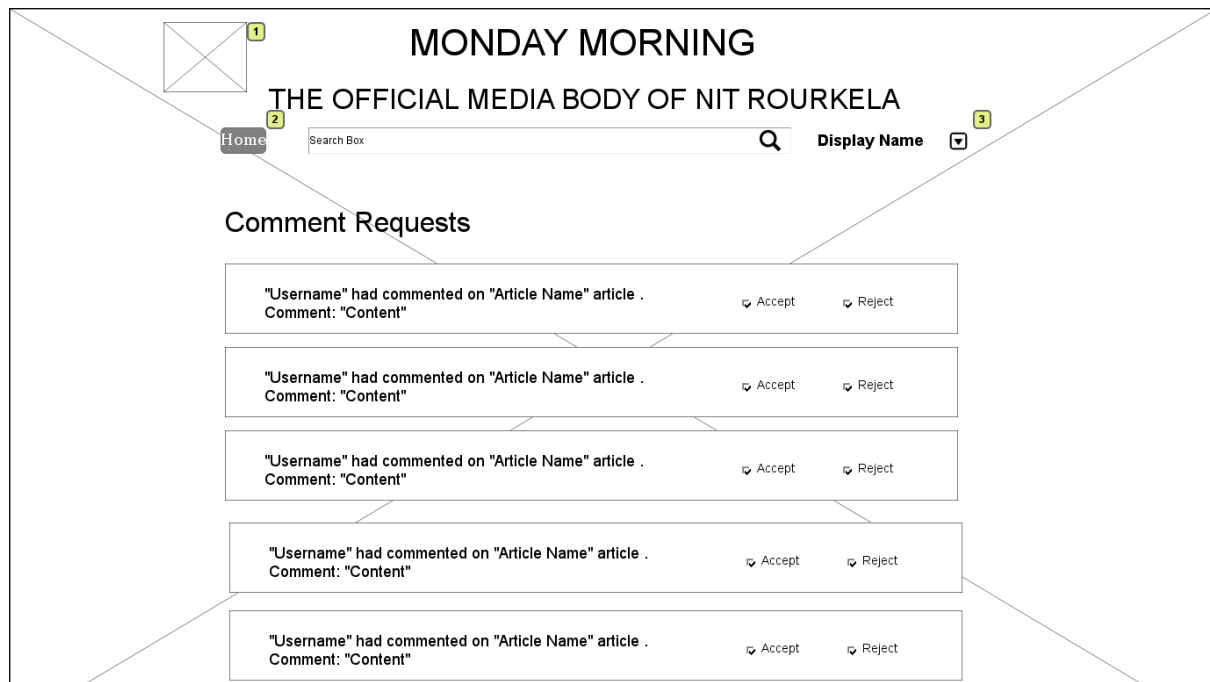
- (3) - **ClickArea**  
**Interactions**

-----

### Click action

**Change page reaction** *Opening option:* Normal link (with reload) *Target:* edit article.

## 2.3 Comments approval



(1) - **Image**

**Notes:** MM logo

(2) - **IphoneButton**

**Interactions**

-----

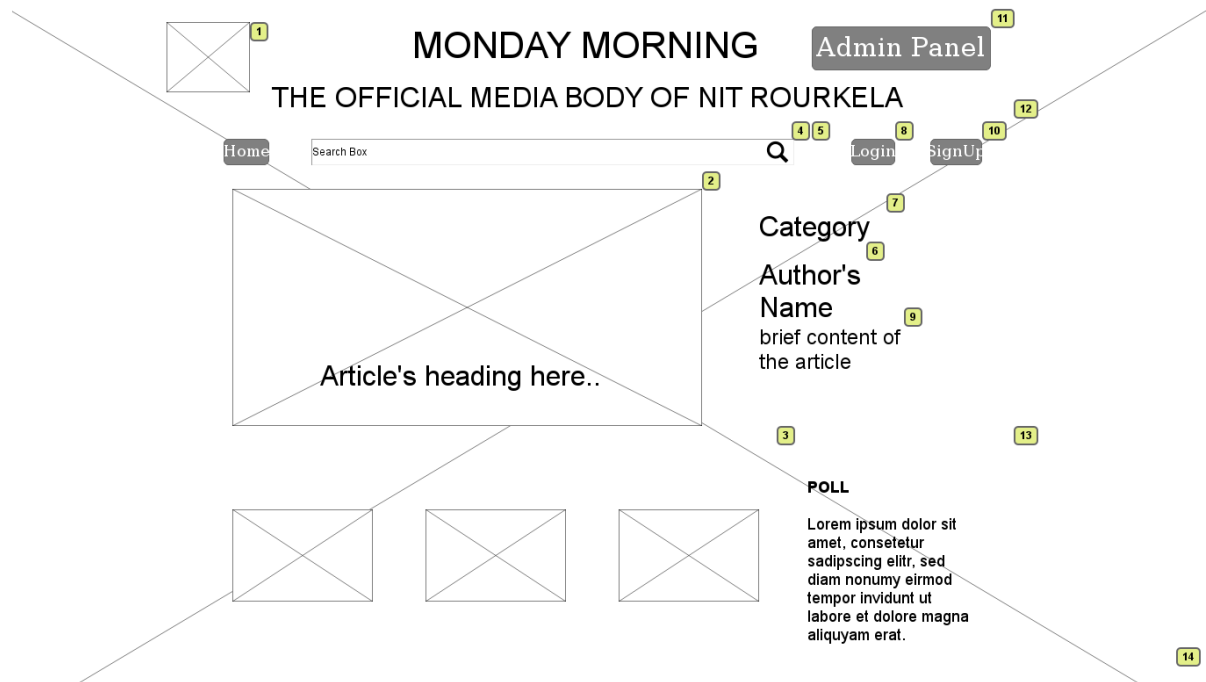
**Click action**

**Change page reaction** *Opening option:* Normal link (with reload) *Target:* Homepage.

(3) - **Icon**

**Notes:** Show admin control panel  
then log out

## 2.4 Homepage



- (1) - **Image**  
**Notes:** MM logo
- (2) - **Image**  
**Notes:** -->This is the editor's pick section, just thought to keep it big and first so that more attention is given to it.  
-->transition effect for images.  
**Interactions**  
-----  
**Click action**  
**Change page reaction** *Opening option:* Normal link (with reload) *Target:* Article Page.
- (3) - **ClickArea**  
**Notes:** -->this is the recent article column  
-->scrolling will be enabled only for this section,  
poll will be static while this section can be scrolled down
- (4) - **Icon**  
**Interactions**  
-----  
**Click action**  
**Change page reaction** *Opening option:* Normal link (with reload) *Target:* search results.

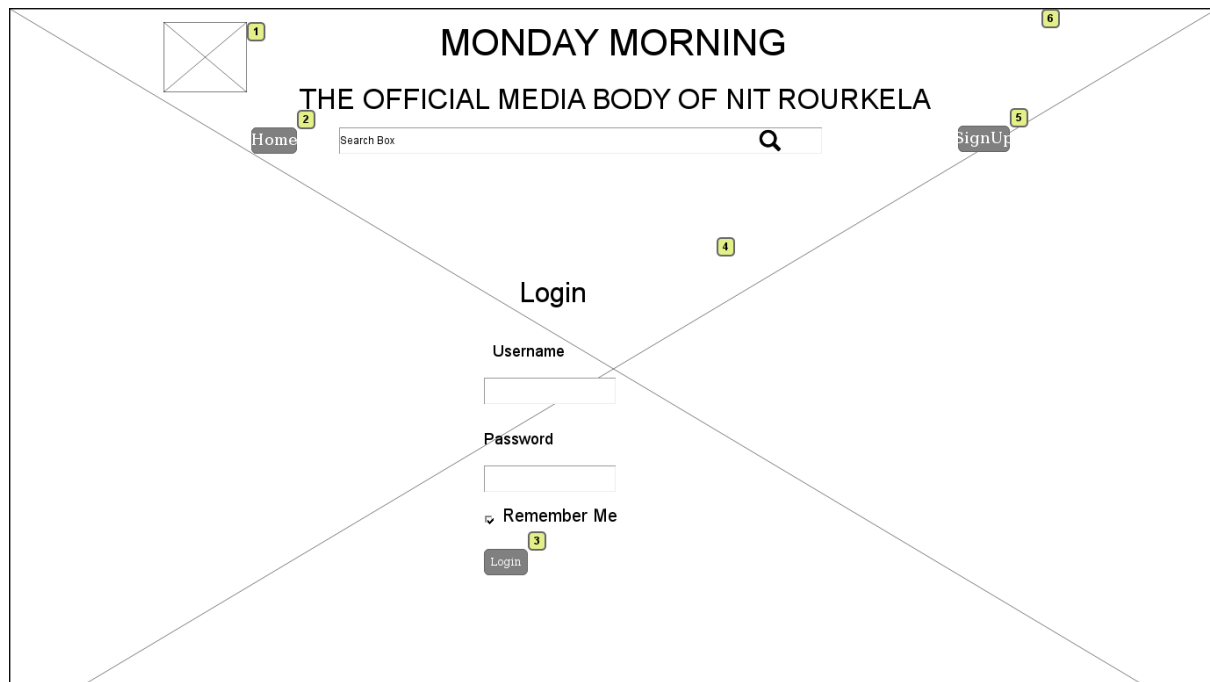


- (5) - **Textinput**  
**Notes:** -->overlay and animation to top of the page and stretch out to full width.
  - (6) - **Text**  
**Notes:** -->sliding in animation effect for author's name from inside left to outside right
  - (7) - **Text**  
**Notes:** -->sliding in animation effect from inside left to outside right
  - (8) - **IphoneButton**  
**Interactions**  
-----  
**Click action**  
**Change page reaction** *Opening option:* Normal link (with reload) *Target:* Login.
  - (9) - **Text**  
**Notes:** -->sliding in animation effect , then wrapping down to open .
  - (10) **IphoneButton**  
- **Interactions**  
-----  
**Click action**  
**Change page reaction** *Opening option:* Normal link (with reload) *Target:* Signup.
  - (11) **IphoneButton**  
- **Interactions**  
-----  
**Click action**  
**Change page reaction** *Opening option:* Normal link (with reload) *Target:* Admin Panel.
  - (12) **ClickArea**  
- **Notes:** -->buttons will have sliding animation effect  
-->navbar fixed to the top
  - (13) **ClickArea**  
- **Notes:** -->poll section will remain static and cannot be scrolled , while the article section beside it can be scrolled through
- 
-

(14) **ClickArea**

- **Notes:** -->small icon , when hovered over should pop up ask a question and forum links

## 2.5 Login



- (1) - **Image**  
**Notes:** MM logo
- (2) - **IphoneButton**  
**Interactions**  
-----  
**Click action**  
**Change page reaction** *Opening option:* Normal link (with reload) *Target:* Homepage.
- (3) - **IphoneButton**  
**Interactions**  
-----  
**Click action**  
**Change page reaction** *Opening option:* Normal link (with reload) *Target:* Homepage.
- (4) - **ClickArea**  
**Notes:** -->have a animation in mind and will try to build it from scratch  
-->or try to add that to the website  
-->else simple overlay popup login page same as in current MM website
- (5) - **IphoneButton**  
**Interactions**  
-----

**Click action**

**Change page reaction** *Opening option:* Normal link (with reload) *Target:* Signup.

(6) - **Group**

## 2.6 MM Users

MONDAY MORNING

THE OFFICIAL MEDIA BODY OF NIT ROURKELA

Home Search Box Display Name

Subscribers/Admins/Authors

Search for Subscribers/Admins/Authors

"Username" Select Authorisation Level: Subscriber

"Username" Select Authorisation Level: Subscriber

"Username" Select Authorisation Level: Subscriber

"Username" Select Authorisation Level: Subscriber

- (1) - **Image**  
**Notes:** MM logo

- (2) - **IphoneButton**  
**Interactions**

-----

### Click action

**Change page reaction** *Opening option:* Normal link (with reload) *Target:* Homepage.

- (3) - **Combobox**  
\* Subscriber  
\* Author  
\* Admin

- (4) - **Combobox**  
\* Subscriber  
\* Author  
\* Admin

- (5) - **Combobox**  
\* Subscriber  
\* Author  
\* Admin

(6) - **Combobox**

\* Subscriber


\* Author

\* Admin

(7) - **Icon**

**Notes:** Show admin control panel  
then log out

## 2.7 Poll Setup



## 2.8 Signup

MONDAY MORNING

THE OFFICIAL MEDIA BODY OF NIT ROURKELA

Home Search Box Login SignUp

Register

Username

Password

Confirm Password

Email

Register

- (1) - **Image**  
**Notes:** MM logo
- (2) - **IphoneButton**  
**Interactions**  
-----  
**Click action**  
**Change page reaction** *Opening option:* Normal link (with reload) *Target:* Homepage.
- (3) - **IphoneButton**  
**Interactions**  
-----  
**Click action**  
**Change page reaction** *Opening option:* Normal link (with reload) *Target:* Homepage.
- (4) - **ClickArea**  
**Notes:** -->have a animation in mind and will try to build it from scratch  
-->or try to add that to the website  
-->else simple overlay popup register page same as in current MM website



## 2.9 add article

MONDAY MORNING

THE OFFICIAL MEDIA BODY OF NIT ROURKELA

Home Search Box Q Display Name

Add Article

Image Uri Browse...

Title Category

Article Date Authors

The main content

Submit

- (1) - **Image**  
**Notes:** MM logo
- (2) - **IphoneButton**  
**Interactions**  
-----  
**Click action**  
**Change page reaction** *Opening option:* Normal link (with reload) *Target:* Homepage.
- (3) - **Icon**  
**Notes:** Show admin control panel  
then log out

## 2.10 add poll

MONDAY MORNING

THE OFFICIAL MEDIA BODY OF NIT ROURKELA

Home Search Box Q Display Name ▾

New Poll

Poll Question

+1 Option

0 Option

-1 Option

Add Poll

- (1) - **Image**  
**Notes:** MM logo
- (2) - **Icon**  
**Notes:** Show admin control panel then log out
- (3) - **ClickArea**  
**Interactions**  
-----  
**Click action**  
**Change page reaction** *Opening option:* Normal link (with reload) *Target:* Homepage.

## 2.11 edit article

MONDAY MORNING

THE OFFICIAL MEDIA BODY OF NIT ROURKELA

Home Search Box Q Display Name

Edit Article

Image Url Browse...

Title Category

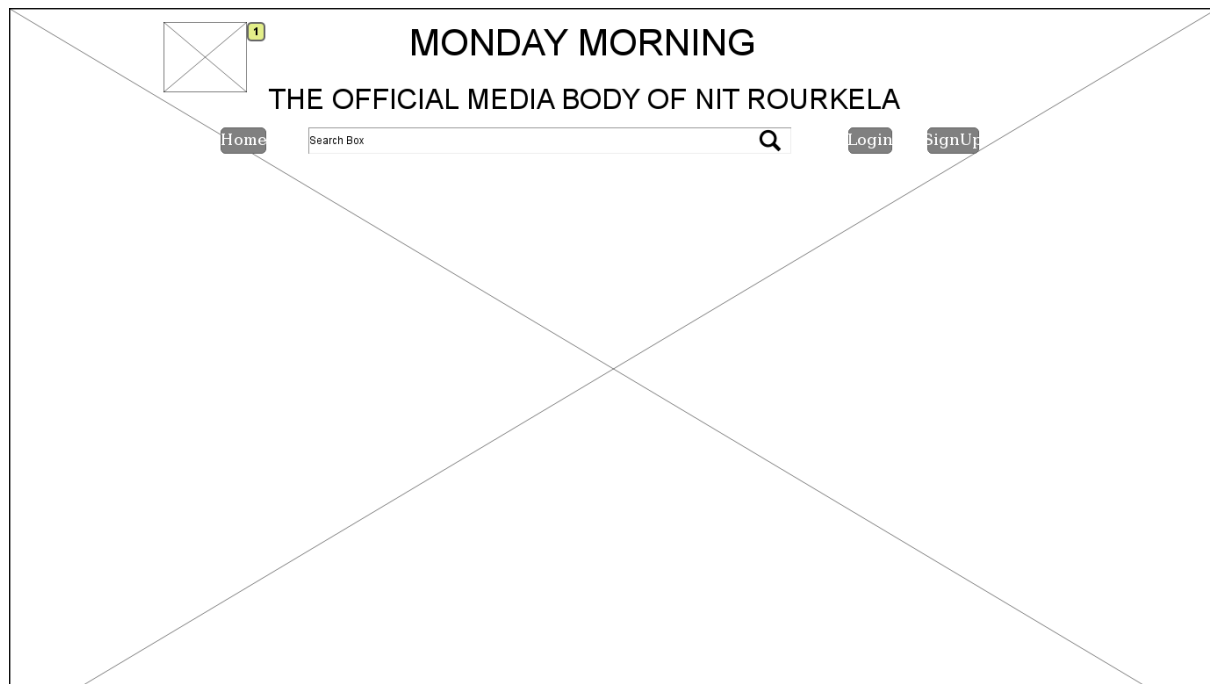
Article Date Authors

The main content

Submit

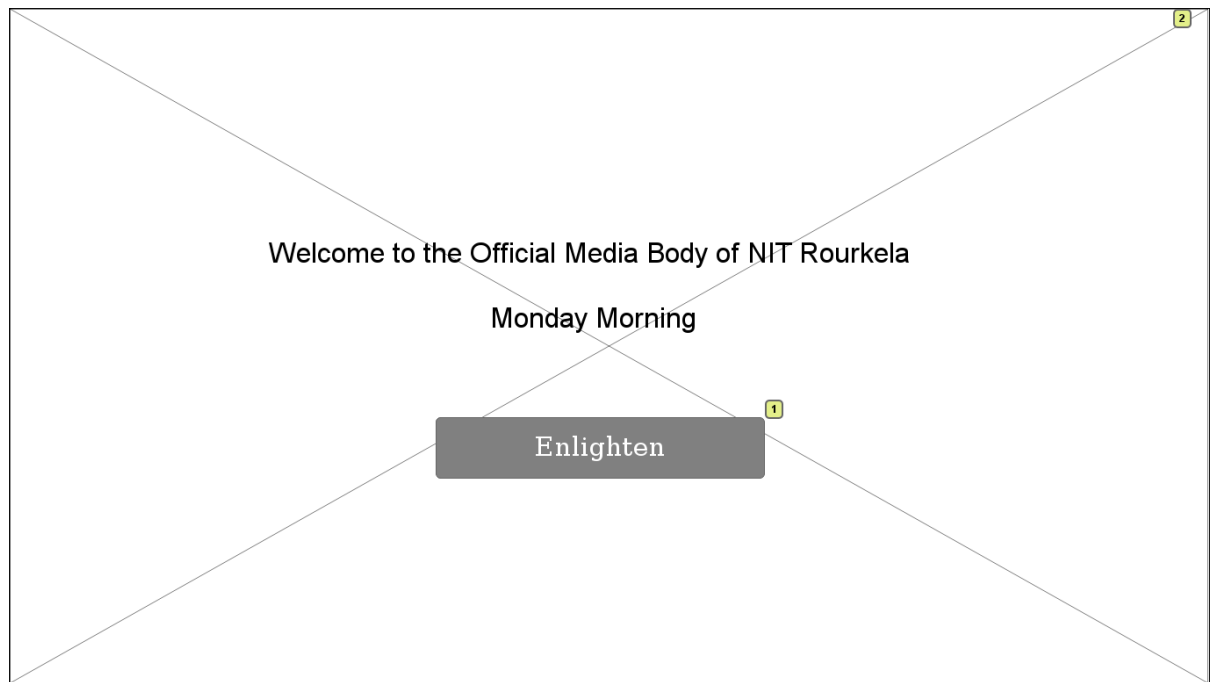
- (1) - **Image**  
**Notes:** MM logo
- (2) - **IphoneButton**  
**Interactions**  
-----  
**Click action**  
**Change page reaction** *Opening option:* Normal link (with reload) *Target:* Homepage.
- (3) - **Icon**  
**Notes:** Show admin control panel then log out
- (4) - **Image**  
**Notes:** -->This page is almost the same as add article page, but the details of the article to be edited will be filled in the input space.

## 2.12 header n footer



- (1) - **Image**  
**Notes:** MM logo

## 2.13 landing



(1) - **IphoneButton**

**Notes:** -->When this button is clicked, the animation should be like this landing page must immerse inside and homepage must faded in.

**Interactions**

-----

**Click action**

**Show overlay** *Target:* No target specified..

-----

**Click action**

**Change page reaction** *Opening option:* Normal link (with reload) *Target:* Homepage.

(2) - **Image**

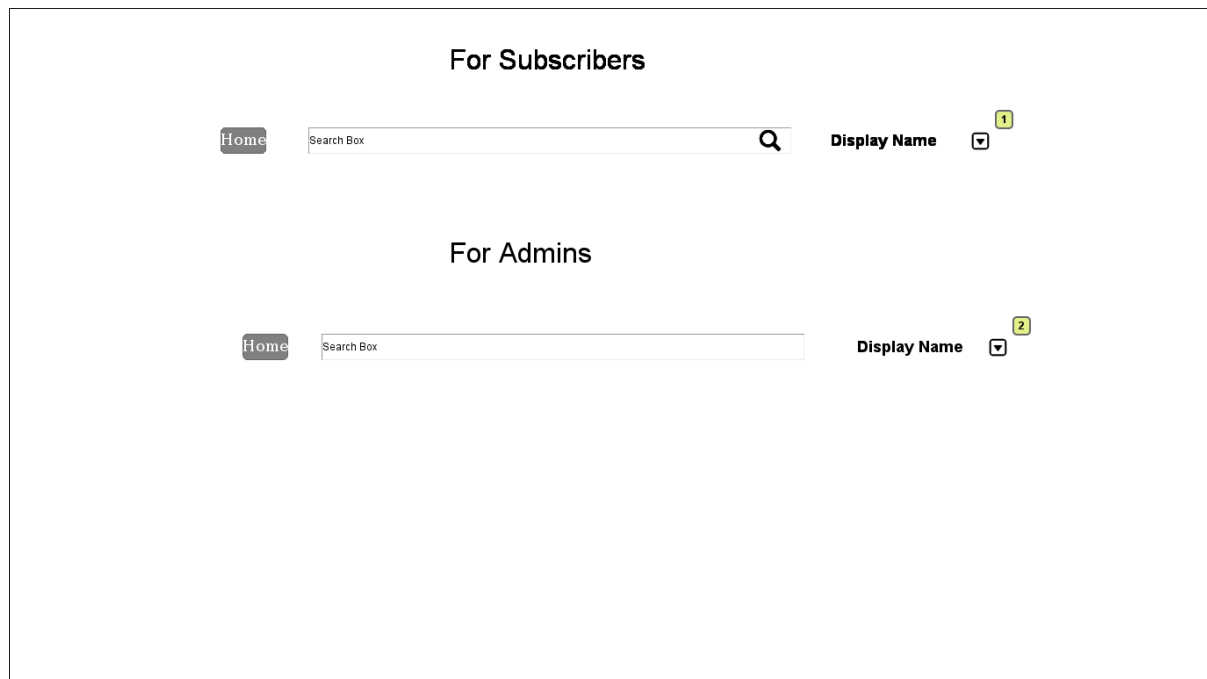
**Notes:** -->A background color will be here

-->this page will submerge inside

---

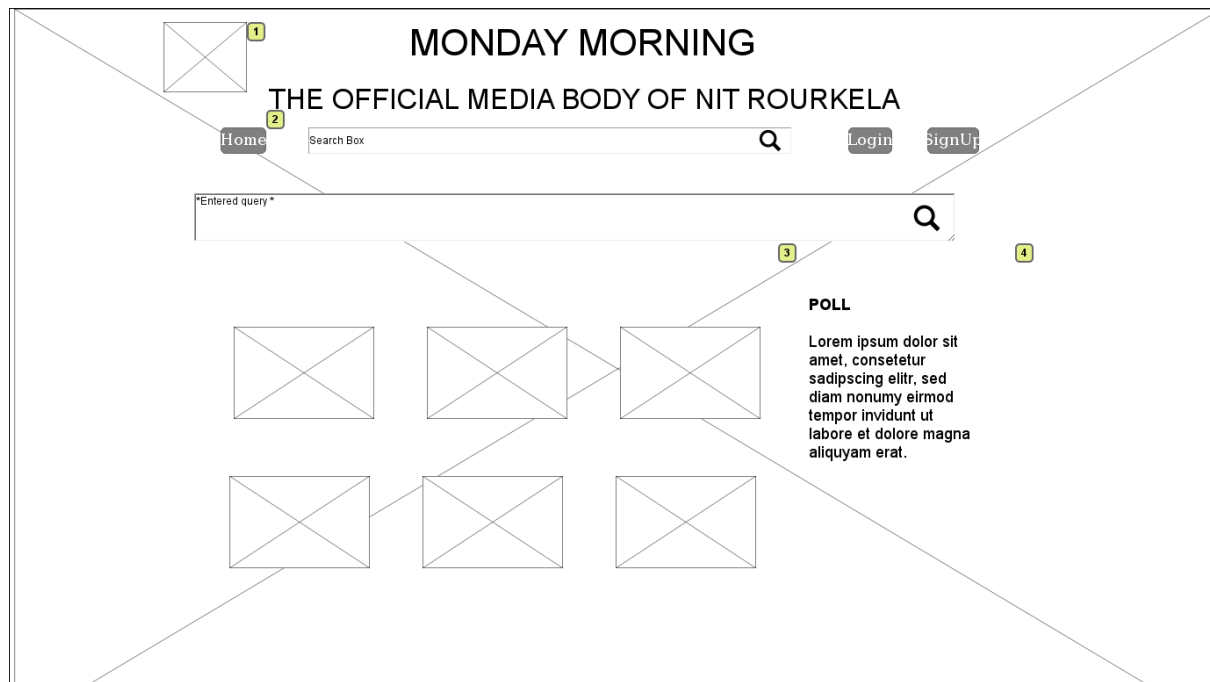
---

## 2.14 nav mods



- (1) - **Icon**  
**Notes:** Show log out feature
- (2) - **Icon**  
**Notes:** Show admin control panel  
then log out

## 2.15 search results



- (1) - **Image**  
**Notes:** MM logo
- (2) - **IphoneButton**  
**Interactions**  
-----  
**Click action**  
**Change page reaction** *Opening option:* Normal link (with reload) *Target:* Homepage.
- (3) - **ClickArea**  
**Notes:** -->this is the search results article column  
-->scrolling will be enabled only for this section,  
poll will be static while this section can be scrolled down
- (4) - **ClickArea**  
**Notes:** -->poll section will remain static and cannot be scrolled , while the  
article section beside it can be scrolled through