

ELECTRIC VEHICLE DATA ANALYSIS



CAFV Eligibility
All

EV Type
All

Model
All

State
All

Total Vehicles

150,413

Avg Electric range

67.83Miles

Total BEV Vehicles

116,745

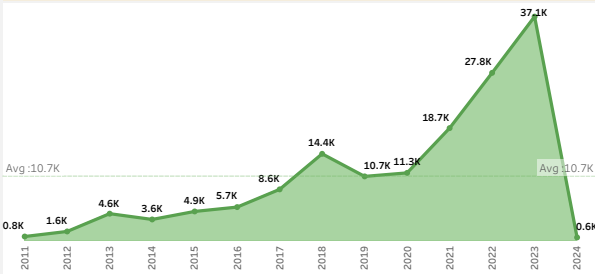
% of Total:77.6%

Total PHEV Vehicles

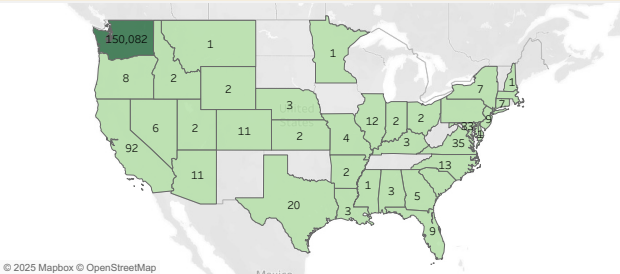
33,668

% of Total:22.4%

Total Vehicles by Model Year

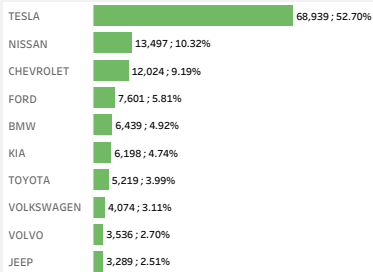


Total Vehicles by State

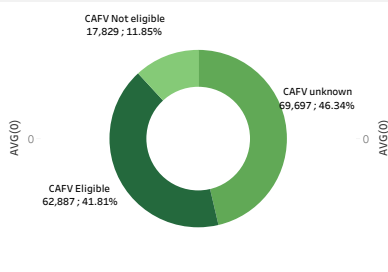


Top 10 Total Vehicles by Make

Top N 10



Total Vehicles by CAFV Eligibility



Top 10 Total Vehicles by Model

Model	Make	EV Type	Total Ve..	% of Tot..
MODEL Y	TESLA	BEV	28,501	18.95%
MODEL 3	TESLA	BEV	27,708	18.42%
LEAF	NISSAN	BEV	13,187	8.77%
MODEL S	TESLA	BEV	7,609	5.06%
BOLT EV	CHEVROLET	BEV	5,732	3.81%
MODEL X	TESLA	BEV	5,114	3.40%
VOLT	CHEVROLET	PHEV	4,890	3.25%
ID.4	VOLKSWAGEN	BEV	2,999	1.99%
NIRO	KIA	BEV	1,854	1.23%
		PHEV	1,022	0.68%
PACIFICA	CHRYSLER	PHEV	2,642	1.76%
WRANGLER	JEEP	PHEV	2,626	1.75%
MUSTANG MACH-E	FORD	BEV	2,619	1.74%
PRIUS PRIME	TOYOTA	PHEV	2,527	1.68%