

Total Employees
1480

Attrition
238

Attrition %
16.1%

Average Age
37

Average Years in
Company
7.01

HR ATTRITION ANALYSIS

Human Resources

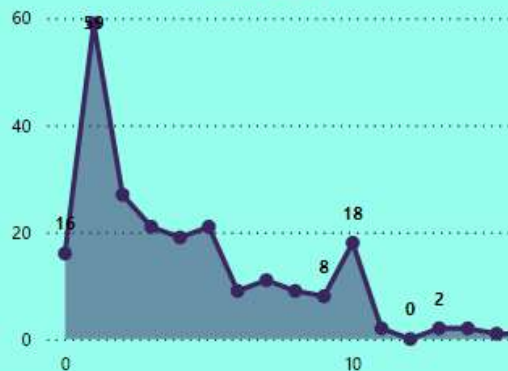
Research & Develo...

Sales

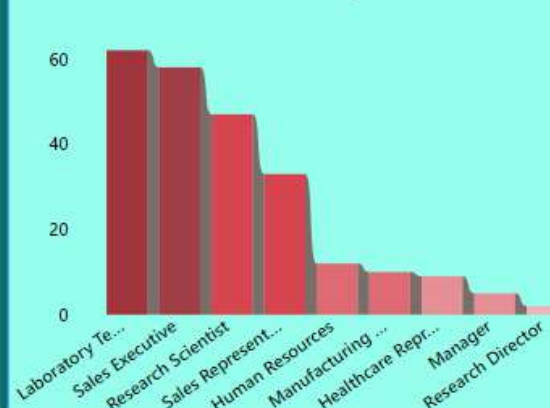
Female

Male

Attrition by Current Years At Company

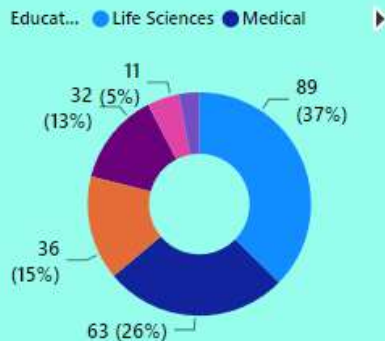


Attrition Count by JobRole

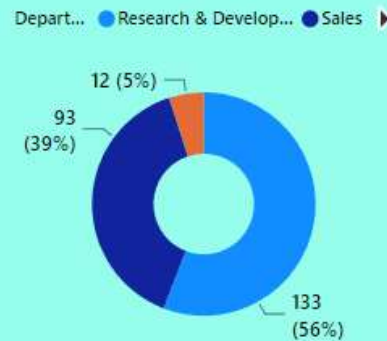


JobRole	1	2	3	4	Total
Healthcare Representative	27	19	43	43	132
Human Resources	10	16	13	13	52
Laboratory Technician	56	48	76	81	261
Manager	21	21	27	33	102
Manufacturing Director	27	33	49	38	147
Research Director	15	16	27	22	80
Research Scientist	55	53	90	95	293
Total	293	282	444	461	1480

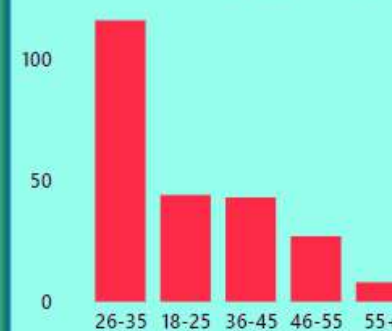
Attrition by Education



Attrition by Department



Attrition by Age Group



Attrition by Salary Slab

