



**AMRITA**  
VISHWA VIDYAPEETHAM

**Amrita School of Computing**

**23CSE113 – USER INTERFACE DESIGN**

**Harish.R**

**CH.SC.U4CSE24163**

**BACHELOR OF TECHNOLOGY**

**IN**

**COMPUTER SCIENCE AND ENGINEERING**

**AMRITA VISHWA VIDYAPEETHAM**

**AMRITA SCHOOL OF COMPUTING**

**CHENNAI**

# **CAPSTONE PROJECT**

**By CH.SC.U4CSE24118**

## **TITLE**

**Café Rouge Bistro**  
**(CAFÉ WEBSITE)**

This website has a brief account on the shop. It includes the shop's menu, its details like address, phone number, email id, and also it has a form to submit the customer details. This website only direct's us to the menu, shop gallery, about the café and shows the details about the services.

**THANK YOU**

## 1. LOGIN PAGE

### CODE:

```
<!DOCTYPE html>
<html lang="en">
<head>
  <meta charset="UTF-8">
  <meta name="viewport" content="width=device-width, initial-scale=1.0">
  <title>Log-in</title>
  <style>
    * {
      margin: 0;
      padding: 0;
      box-sizing: border-box;
    }

    body {
      font-family: 'Segoe UI', Tahoma, Geneva, Verdana, sans-serif;
      display: flex;
      justify-content: center;
      align-items: center;
      height: 100vh;
    }

    .login-container {
      background-color: transparent;
      backdrop-filter: blur(15px);
      padding: 30px;
      border-radius: 8px;
      box-shadow: 0px 4px 12px rgba(0, 0, 0, 0.503);
      width: 400px;
      text-align: center;
      margin: 20px;
    }

    h2 {
      font-size: 24px;
      margin-bottom: 20px;
    }

    .input-group {
      margin-bottom: 15px;
      text-align: left;
    }

    .input-group input:hover {
      border: 2px solid rgba(0, 0, 0, 0.489);
    }

    .input-group label {
```

```
padding-bottom: 5px;
display: block;
font-size: 14px;
margin-bottom: 5px;
}

.input-group input {
width: 100%;
padding: 10px;
border: 1px solid #ccc;
border-radius: 5px;
font-size: 14px;
}

button {
width: 100%;
padding: 10px;
background-color: #000000;
color: white;
border: none;
border-radius: 5px;
font-size: 16px;
cursor: pointer;
}

button:hover {
background-color: #697569;
color: aliceblue;
}

a {
color: #2eb433;
text-decoration: none;
}

@media (max-width: 768px) {
.login-container {
width: 90%;
padding: 20px;
}

h2 {
font-size: 20px;
margin-bottom: 15px;
}

.input-group input {
font-size: 16px;
padding: 12px;
}
```

```
button {
  font-size: 18px;
  padding: 12px;
}

p {
  font-size: 16px;
}

.input-group label {
  font-size: 16px;
}
}

@media (max-width: 480px) {
  .login-container {
    width: 95%;
    padding: 15px;
  }

  h2 {
    font-size: 18px;
    margin-bottom: 10px;
  }

  .input-group input {
    font-size: 14px;
    padding: 15px;
  }

  button {
    font-size: 20px;
    padding: 10px;
  }

  p {
    font-size: 18px;
  }

  .input-group label {
    font-size: 18px;
  }
  header {
    display: flex;
    justify-content: space-between;
    align-items: center;
    padding: 20px 50px;
    background-color: #f6f1eb;
  }
}

</style>
```

```

</head>
<body style="background: rgb(34,193,195);
background: linear-gradient(0deg, rgba(34,193,195,1) 0%, rgba(253,187,45,1)
100%);">
    <header>
        <div class="logo">
            <h1 style="text-align: center;font-family: Papyrus;margin-right:
150px;">Café Rouge Bistro</h1>
        </div>
    </header>
    <center><div class="login-container">
        <h2>Sign In</h2><br>
        <form id="loginForm">
            <div class="input-group">
                <label for="username">Username</label>
                <input type="text" id="username" name="username"
placeholder="Enter your username" required>
            </div>
            <div class="input-group">
                <label for="password">Password</label>
                <input type="password" id="password" name="password"
placeholder="Enter your password" required>
            </div>
            <div class="input-group">
                <label for="password">Confirm Password</label>
                <input type="password" id="passwords" name="password"
placeholder="Confirm password" required>
            </div><br>
            <button type="button" onclick="red()" class="btn">Login</button>
        </form>
    </center>
</div>
<script>
function red(){
var pass=document.getElementById("passwords").value
var nam=document.getElementById("username").value
var pas=document.getElementById("password").value

if (nam=="admin" && pas=="6" && pas===pass){
    window.location.replace('samp.html')
}
else{
    window.alert("Credentials Incorrect !!")
}
}
</script>
</body>
</html>

```

## 2. HOME PAGE

### CODE:

```
<!DOCTYPE html>
<html>
<head>

  <title>Café </title>
  <style>
    * {
      margin: 0;
      padding: 0;
      box-sizing: border-box;
      font-family: 'Arial', sans-serif;
    }
    body {
      background-color:rgb(227, 192, 192);
      color: rgb(85, 22, 22);
    }
    header {
      display: flex;
      justify-content: space-between;
      align-items: center;
      padding: 20px 50px;
      background-color: #f6f1eb;
    }
    .logo {
      font-size: 20px;
      font-weight: bold;
    }
    nav {
      display: flex;
      gap: 20px;
    }
    nav a {
      text-decoration: none;
      color:brown;
      font-size: 16px;
    }
    .contact-btn {
      background-color: rgb(225, 189, 139);
      padding: 10px 20px;
      border-radius: 20px;
      text-decoration: none;
      color: white;
    }
    .hero {
      background: url('download.webp') no-repeat center/cover;
      height: 500px;
      display: flex;
```





```

        <p style="font-family:Lucida Handwriting">Serving coffee everyday 7am -
4pm</p>
        <p style="font-family:Lucida Handwriting">Can watch live football
matches together!!!!!!</p>
    </div>

</body>
</html>

```

### 3. ABOUT US

#### CODE:

```

<!DOCTYPE html>
<html>
<head>

    <title>About us</title>
    <style>
        body {
            background-image: url("wade-austin-ellis-4YApsoSaNKA-unsplash.jpg");
            font-family: Arial, sans-serif;
            background-color: rgb(244, 226, 201);
            color:rgb(58, 46, 46);
            margin: 0;
            padding: 50px;
        }
        .container{
            font-family:    Brush Script MT;
            font-size: larger ;

        }

        @media (max-width: 900px) {
            .container {
                flex-direction: column;
                text-align: center;
            }
            .text-section, .image-section {
                width: 100%;
                padding: 0;
            }
            .text-section {
                margin-bottom: 20px;
            }
        }
    </style>
</head>
<body>

```

```
<div class="logo">
  <h1 style="text-align: center;font-family: Papyrus;color:
blanchedalmond;">Café Rouge Bistro</h1>
</div>
<center>
  <div class="container" style="background-color: transparent;backdrop-filter:
blur(15px);border-radius: 10px;color: rgb(48, 34, 4);font-size: xx-large;box-
shadow: 5px 5px 5px rgba(0, 0, 0, 0.544);width: 900px;padding: 20px;">
    <div class="text-section">
      <p>The Coffee Movement is more than just a cafe; it's a community
hub and a coffee laboratory all rolled into one.
      Founded in 2016 by Bryan Overstreet and Reef Bessette, the journey
began in the back of a 1969 VW bus, bringing a unique
      coffee experience to wherever their wheels took them.</p>

      <p>After a couple of years as a mobile cafe, they found a quaint
space in an unassuming street in Chinatown, with a view
      of the cable cars passing by. This small cafe has now become a
beloved gathering spot for the community and a hidden gem
      for coffee aficionados seeking some of the finest coffee from
roasters around the globe.</p>

      <p>Since then, The Coffee Movement has expanded, opening a second
shop and assembling a team dedicated to mastering the art
      of coffee and advocating for a culture of caring. We invite you to
drop by and explore our ever-changing selection of coffee
      roasters. Until then, take care of yourself and support your local
cafe.</p>

    </div>
  </center>
</div>
</body>
</html>
```

## 4. SERVICES

### CODE:

```
<!DOCTYPE html>
<html lang>
<head>
  <title>Our Services</title>
  <style>
    body {
      font-family: Arial, sans-serif;
      background-color: #f7f3eb;
      text-align: center;
      margin: 0;
      padding: 0;
    }

    h1 {
      margin: 40px 0;
      font-size: 2rem;
    }

    .services-container {
      display: flex;
      justify-content: center;
      gap: 20px;
      flex-wrap: wrap;
      max-width: 1200px;
      margin: auto;
    }

    .service-card {
      background: white;
      width: 30%;
      min-width: 280px;
      padding: 20px;
      border-radius: 8px;
      box-shadow: 0px 4px 10px rgba(0, 0, 0, 0.1);
      text-align: center;
    }

    .service-card img {
      width: 100%;
      height: 200px;
      object-fit: cover;
      border-radius: 5px;
    }

    .service-card h2 {
      margin: 15px 0;
      font-size: 1.5rem;
    }
  </style>
</head>
</html>
```

```

    }

    .service-card p {
        font-size: 1rem;
        color: #555;
    }

    .service-card .subheading {
        margin-top: 10px;
        font-weight: bold;
        font-size: 1.1rem;
        color: #222;
    }

    @media (max-width: 900px) {
        .services-container {
            flex-direction: column;
            align-items: center;
        }
        .service-card {
            width: 80%;
        }
    }
</style>
</head>
<body>

    <h1 style="font-family: Garamond;">Our Services</h1>

    <div class="services-container">
        <div class="service-card">
            
            <h2>Mobile Espresso Bar</h2>
            <p>Have Café Rouge Bistro pop up anywhere – your office, private
party, wedding, wherever. We offer full espresso and pour over menus with a
hospitality-first approach.</p>
            <p class="subheading">Bar Cart</p>
        </div>

        <div class="service-card">
            
            <h2>Office Coffee Program</h2>
            <p>Help your employees and clients feel more appreciated and
caffeinated by bringing The Coffee Movement to your space and elevate your
existing brand experience.</p>
            <p class="subheading">☕</p>
        </div>

        <div class="service-card">

```

```

        
        <h2>Consulting</h2>
        <p>Clients from Bubble Lab Robotics to DeLonghi have tapped into us
to get their businesses and products ready for launch. We can help you too -
whatever your needs may be.</p>
        <p class="subheading">Café & Barista Training</p>
    </div>
</div>

</body>
</html>

```

## 5. MENU

### CODE:

```

<!DOCTYPE html>
<html>
<head>

    <title>Menu</title>
    <style>
        body {
            font-family: Arial, sans-serif;
            background-color:rgb(247, 232, 211);
            color: black;
            margin: 0;
            padding: 20px;
            text-align: center;
        }

        h2 {
            font-size: 28px;
            margin-top: 40px;
            margin-bottom: 20px;
        }

        .menu-section {
            max-width: 800px;
            margin: 0 auto;
        }

        .menu-item {
            display: flex;
            justify-content: space-between;
            align-items: baseline;
            margin: 10px 0;
            padding: 5px 10px;
            font-size: 20px;
        }

        .description {

```

```

        font-size: 16px;
        color:rgb(95, 90, 90);
        margin-top: -5px;
    }
</style>
</head>
<body>
    <div class="logo">
        <a href="samp.html" style="text-align: center;font-family: Papyrus;font-size: larger;">Café Rouge Bistro</a>
    </div>
    <hr>
    <div class="menu-section">
        <h2>Classics</h2>
        <div class="menu-item"><label>Quick Filter</label> <label></label></div>
        <div class="menu-item"><label>Slow Drip</label> <label>$4</label></div>
        <div class="menu-item"><label>Espresso</label> <label>$3</label></div>
        <div class="menu-item"><label>Piccolo</label> <label>$4</lable></div>
        <div class="menu-item"><label>Cappuccino</label> <label>$4</label></div>
        <div class="menu-item"><label>Latte</label> <label>$5</label></div>
    </div>

    <div class="menu-section">
        <h2>Signature Drinks</h2>
        <div class="menu-item">
            <div>
                <label>Cocoa Cappuccino</label> <br>
                <label class="description">dark chocolate dusted
cappuccino</lable>
            </div>
            <label>$4.75</label>
        </div>
        <div class="menu-item">
            <div>
                <label>Tasting Flight</label> <br>
                <label class="description">three pours of today's featured
coffees - or - one coffee prepared three different ways</span>
            </div>
            <span>$6 / $8</span>
        </div>
        <div class="menu-item">
            <div>
                <label>Espresso Tonic</label> <br>
                <label class="description">extra shot espresso, ice, tonic
water, lemon</label>
            </div>
            <label>$6</label>
        </div>
    </div>
    <hr>

```

```

    <h1 style="text-align: center;font-family: Papyrus;">Please do visit
again</h1>
    <h1 style="text-align: center;font-family: Papyrus;">GOOD DAY♥♥</h1>

</body>
</html>

```

## 6. FEEDBACK

### CODE:

```

<!DOCTYPE html>
<html lang="en">
<head>
  <meta charset="UTF-8">
  <meta name="viewport" content="width=device-width, initial-scale=1.0">
  <title>Café Gallery & Feedback</title>
  <style>
    body {
      font-family: Arial, sans-serif;
      margin: 0;
      padding: 0;
      background-color: #f8f5f2;
      text-align: center;
    }

    .gallery {
      display: grid;
      grid-template-columns: repeat(auto-fit, minmax(300px, 1fr));
      gap: 10px;
      margin-top: 20px;
    }
    .gallery img {
      width: 100%;
      height: 250px;
      object-fit: cover;
      border-radius: 10px;
    }
    .feedback {
      margin-top: 40px;
      text-align: left;
    }
    .feedback-card {
      background: #f9f9f9;
      padding: 15px;
      border-radius: 8px;
      margin-bottom: 15px;
    }
    .feedback-form {
      display: flex;
      flex-direction: column;

```

```

        max-width: 500px;
        margin: 20px auto;
        text-align: left;
    }
    .feedback-form input, .feedback-card textarea, button {
        width: 100%;
        padding: 10px;
        margin: 10px 0;
        border-radius: 5px;
        border: 1px solid #ccc;
        font-size: 1rem;
    }
    button {
        background-color: #8b4513;
        color: white;
        border: none;
        cursor: pointer;
        padding: 10px;
        font-size: 1.1rem;
    }
    button:hover {
        background: #5a3522;
    }
    body {
        font-family: Arial, sans-serif;
        background-color: #f8f1e5;
        color: #5a3e2b;
        margin: 0;
        padding: 0;
        text-align: center;
    }

    .gallery {
        display: flex;
        flex-wrap: wrap;
        justify-content: space-around;
        margin-bottom: 40px;
    }
    .gallery img {
        width: 300px;
        height: 200px;
        border-radius: 10px;
        margin: 10px;
        box-shadow: 0px 4px 6px rgba(0, 0, 0, 0.2);
        transition: 0.3s;
    }
    .gallery img:hover {
        transform: scale(1.1);
        transition: 0.3s all ease;
    }
    .feedback-card {

```



```

        background: white;
        padding: 15px;
        border-radius: 10px;
        margin-bottom: 15px;
        box-shadow: 2px 2px 10px rgba(0, 0, 0, 0.1);
    }
    button {
        background-color: #8B4513;
        color: white;
        border: none;
        padding: 10px 15px;
        cursor: pointer;
        transition: background 0.3s;
    }
    button:hover {
        background: #5a372b;
    }
</style>
</head>
<body>
    <div class="gallery container">
        <h1>Our Café Gallery</h1>
        <div class="gallery">
            
            
            
            
        </div>
    </div>
    <div class="feedback container">
        <h2>Customer Feedback</h2>
        <div id="feedback-list">
        </div>
        <h3>Leave a Review</h3>
        <form id="feedback-form">
            <input type="text" id="name" placeholder="Your Name" required>
            <textarea id="feedback" placeholder="Write your review here..."
required></textarea><br><br><br>
            <button type="button" id="ee" onclick="mm()">Submit</button>
            <br><br>
            <center><h2 id="kk"></h2></center><br><br>
        </div>
    <script>
        function mm(){
            var h2=document.getElementById("kk")
            h2.textContent="Feedback Submitted!!"
            console.log(h2.textContent)

```

```
    }  
  </script>  
  
</body>  
</html>
```

## 7. CONTACT US CODE:

```
<!DOCTYPE html>  
<html>  
<head>  
  <title>Contact Form</title>  
  <style>  
    body {  
      font-family: Arial, sans-serif;  
      background-color: #f5f1e8;  
      text-align: center;  
      padding: 20px;  
    }  
    h1 {  
      font-size: 36px;  
    }  
    .container {  
      max-width: 800px;  
      margin: 0 auto;  
      text-align: left;  
    }  
    .info {  
      margin-bottom: 20px;  
    }  
    .form-group {  
      margin-bottom: 15px;  
    }  
    input, textarea {  
      width: 100%;  
      padding: 8px;  
      border: 1px solid #ccc;  
      border-radius: 4px;  
    }  
    .checkbox-group {  
      display: flex;  
      flex-direction: column;  
    }  
    button {  
      background-color: #000;  
      color: white;  
      padding: 10px 15px;  
      border: none;  
      cursor: pointer;
```



```

</div>

<script>
    document.getElementById("contactForm").addEventListener("submit",
function(event) {
    event.preventDefault();
    document.getElementById("nameError").textContent = "";
    document.getElementById("emailError").textContent = "";
    document.getElementById("checkboxError").textContent = "";
    document.getElementById("messageError").textContent = "";

    let valid = true;

    const firstName = document.getElementById("firstName").value.trim();
    const lastName = document.getElementById("lastName").value.trim();
    const nameRegex = /^[A-Za-z]+$/;

    if (!nameRegex.test(firstName)) {
        document.getElementById("nameError").textContent = "First name
should contain only letters.";
        valid = false;
    }
    if (lastName && !nameRegex.test(lastName)) {
        document.getElementById("nameError").textContent = "Last name
should contain only letters.";
        valid = false;
    }

    const email = document.getElementById("email").value.trim();
    const emailRegex = /^[^@\s]+@[^\s]+\.[^\s]+$/;

    if (!emailRegex.test(email)) {
        document.getElementById("emailError").textContent = "Please
enter a valid email address.";
        valid = false;
    }

    const checkboxes =
document.querySelectorAll("input[name='interest']");
    let checked = Array.from(checkboxes).some(checkbox =>
checkbox.checked);
    if (!checked) {
        document.getElementById("checkboxError").textContent = "Please
select at least one interest.";
        valid = false;
    }

    const message = document.getElementById("message").value.trim();
    if (message.length < 5) {
        document.getElementById("messageError").textContent = "Message
should be at least 5 characters.";
    }
}

```

```

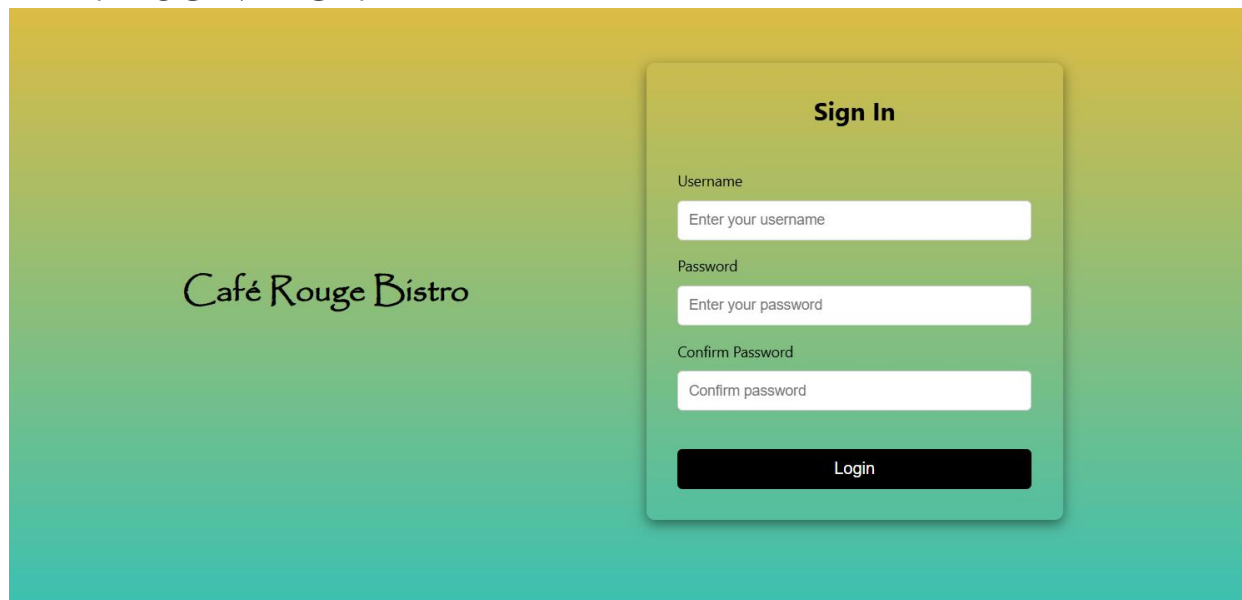
        valid = false;
    }

    if (valid) {
        alert("Form submitted successfully!");
        document.getElementById("contactForm").reset();
    }
    });
</script>
</body>
</html>

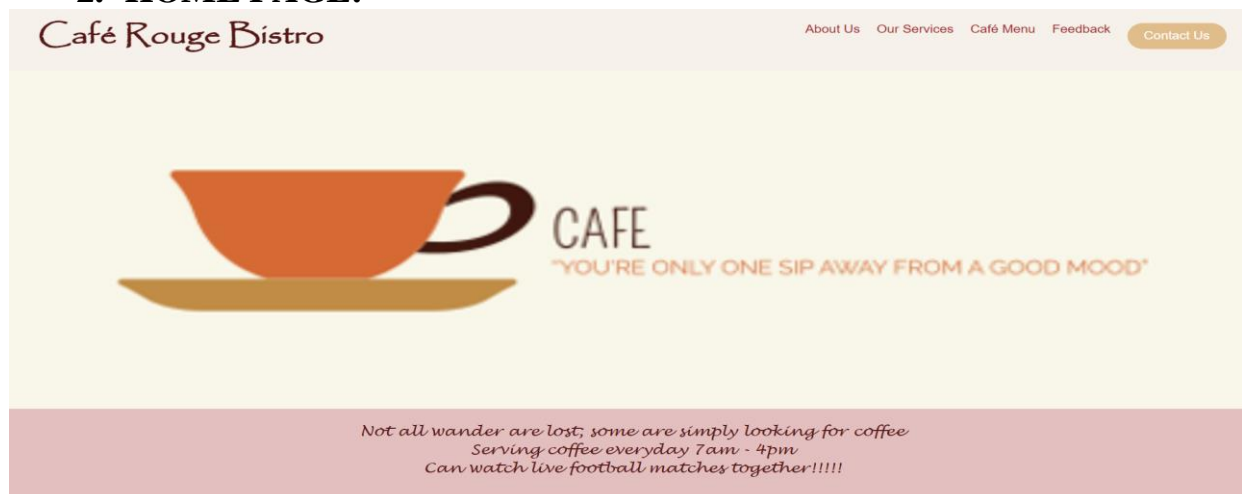
```

## OUTPUT SCREENSHOTS:

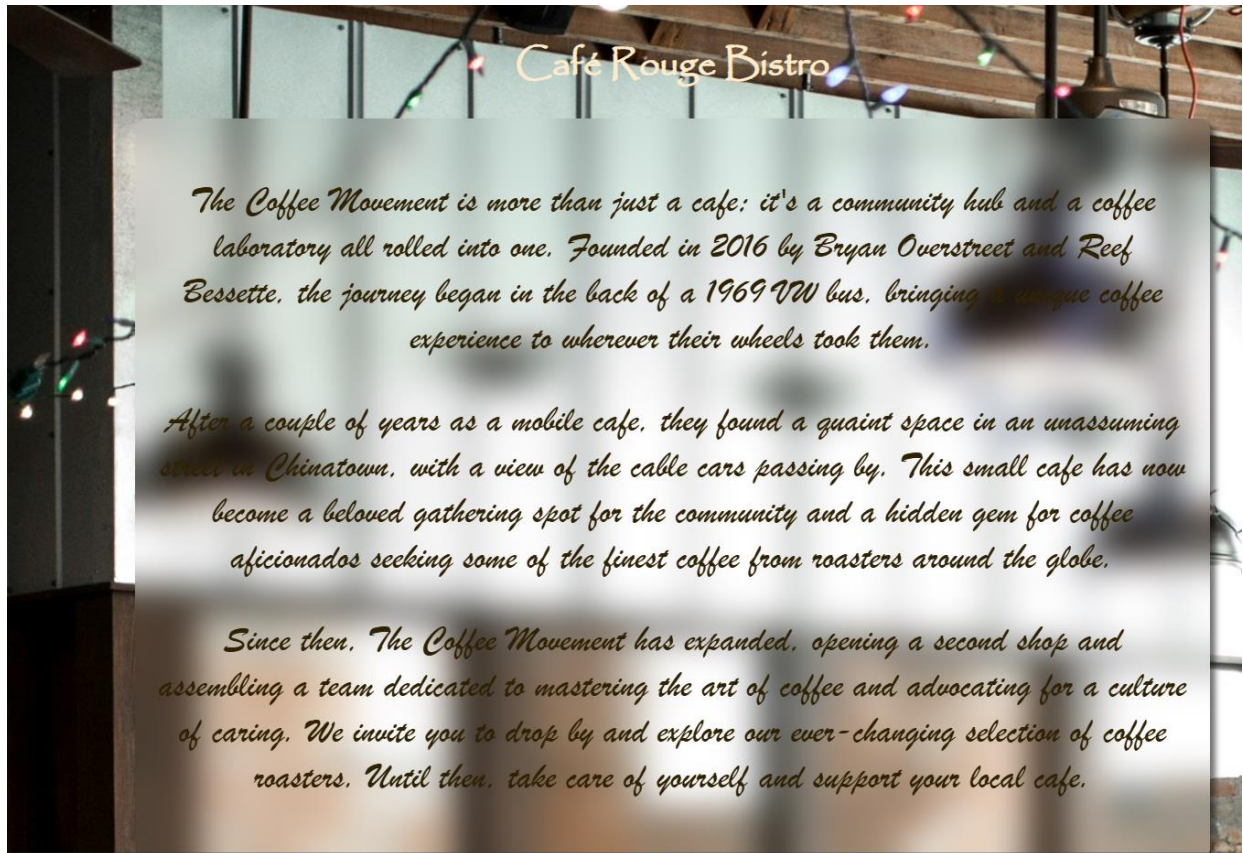
### 1. LOGIN PAGE:



### 2. HOME PAGE:



### 3. ABOUT US:



### 4. OUR SERVICES:

## Our Services



### Mobile Espresso Bar

Have Café Rouge Bistro pop up anywhere – your office, private party, wedding, wherever. We offer full espresso and pour over menus with a hospitality-first approach.

Bar Cart



### Office Coffee Program

Help your employees and clients feel more appreciated and caffeinated by bringing The Coffee Movement to your space and elevate your existing brand experience.



## 5. MENU:

*Café Rouge Bistro*

### Classics

Quick Filter	
Slow Drip	\$4
Espresso	\$3
Piccolo	\$4
Cappuccino	\$4
Latte	\$5

### Signature Drinks

Cocoa Cappuccino	\$4.75
dark chocolate dusted cappuccino	
Tasting Flight	\$6 / \$8
three pours of today's featured coffees - or - one coffee prepared three different ways	
Espresso Tonic	\$6
extra shot espresso, ice, tonic water, lemon	

Please do visit again

## 6. FEEDBACK AND GALLERY:



### Our Café Gallery



### Customer Feedback

Leave a Review

Your Name  Write your review

Submit

## 7. CONTACT US:

### Café Rouge Bistro

**Chinatown / Nob Hill**  
1030 Washington Street  
San Francisco

caferougebistro@gmail

Name (required)

4

hgb

First name should contain only letters.

Email (required)

bharan43@gmail.com

I'm interested in...

Espresso Pop-Up

☐

Office Coffee Program

☐

Consulting

☐

Other

☐

Please select at least one interest.

Message (required)

1234

Message should be at least 5 characters.

Submit

# THANK YOU!!