

WEATHER DATA ANALYSIS

Data Visualisation Report

Weather Forecasting Summary

Record Count
8,784

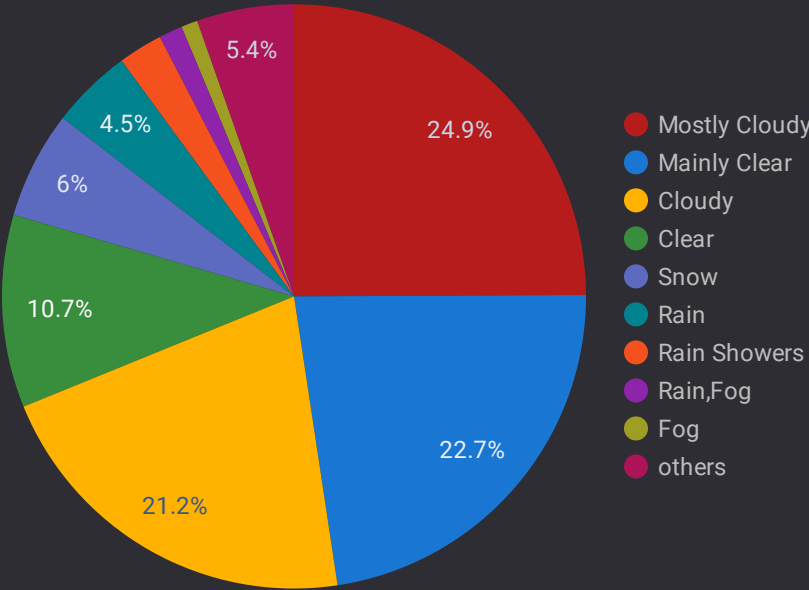
Wind Speed_km/h
131.3K

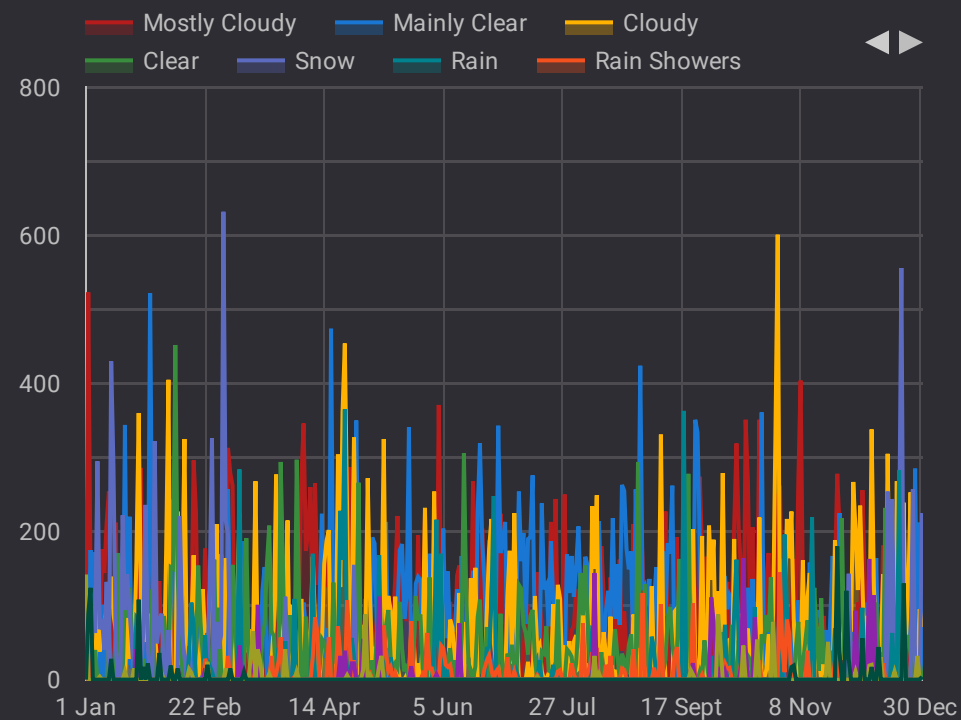
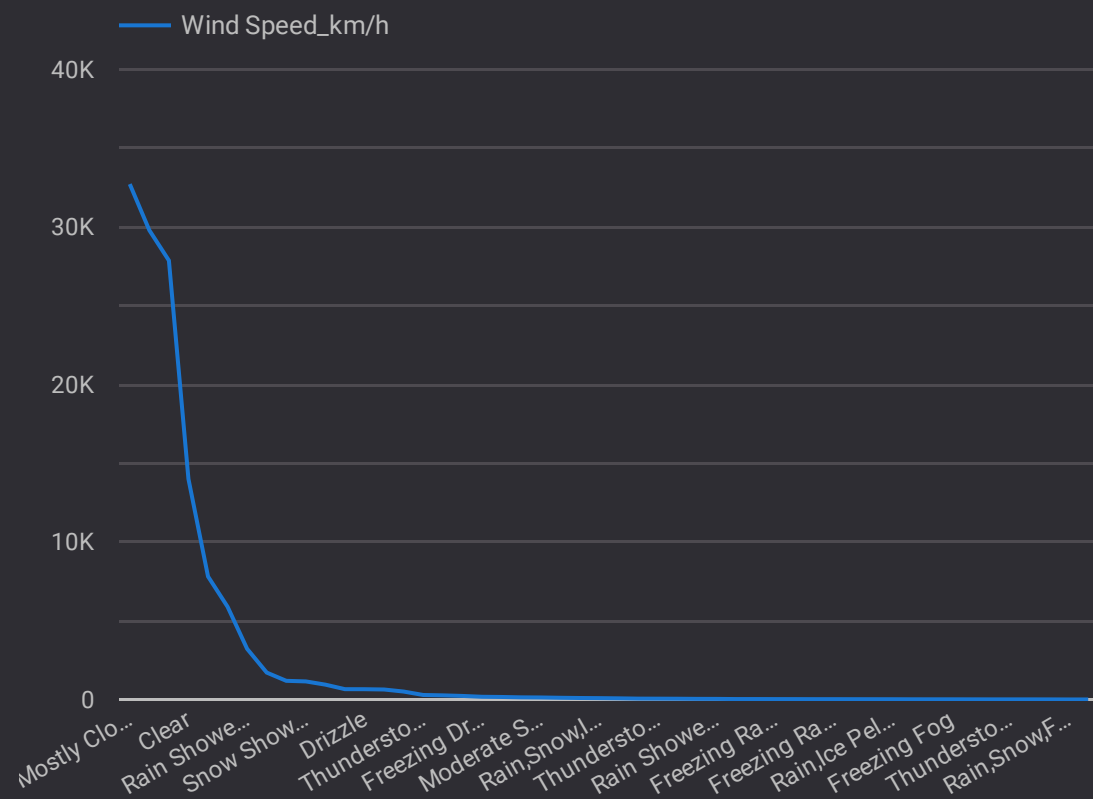
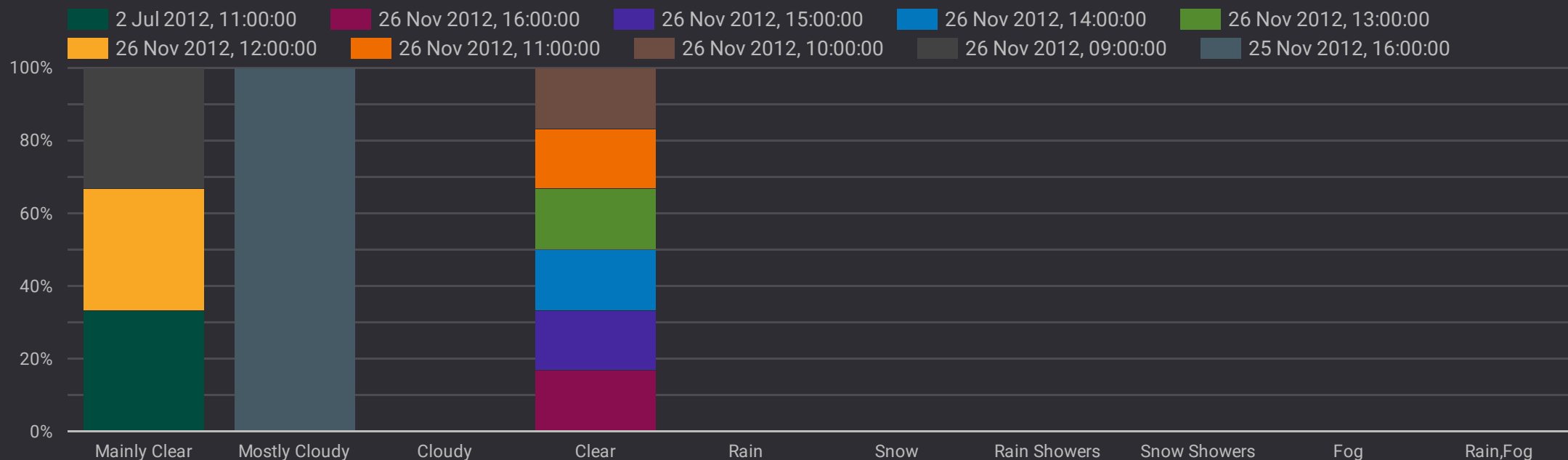
Temp_C
77.3K

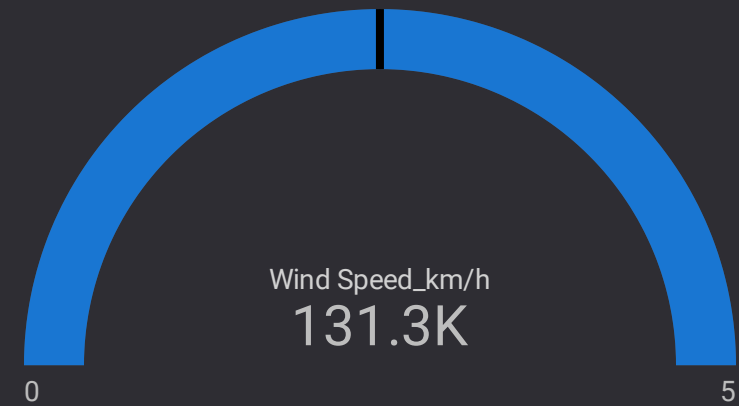
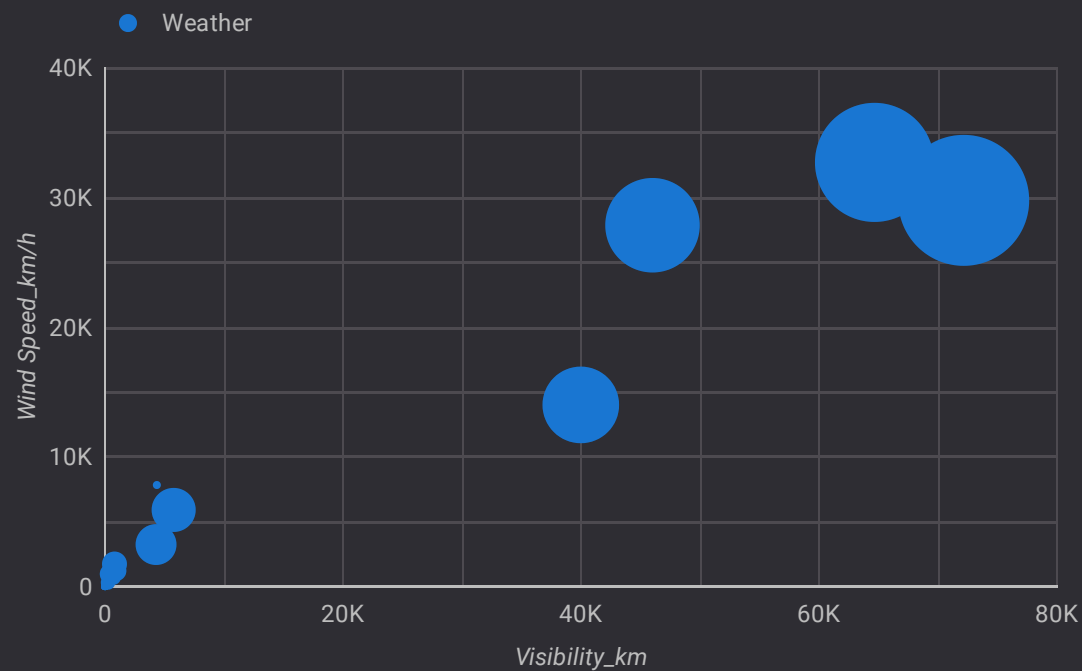
Visibility_km
243.0K

Press_kPa
887.6K

	Weather	Wind Speed_...	Record Count ▾
1.	Mainly Clear	9	206
2.	Mainly Clear	11	204
3.	Mainly Clear	13	197
4.	Mostly Cloudy	13	190
5.	Mostly Cloudy	15	189
6.	Mostly Cloudy	19	184
7.	Mostly Cloudy	11	183
8.	Mostly Cloudy	9	182
9.	Mainly Clear	7	178
10.	Mainly Clear	6	177
11.	Clear	9	175
12.	Mainly Clear	15	175
13.	Mostly Cloudy	17	175
14.	Mainly Clear	17	166
15.	Cloudy	11	159
16.	Clear	6	157
17.	Cloudy	9	153
18.	Mostly Cloudy	7	151







Wind Speed_km/h / Visibility_km										
Weather	9	11	13	15	17	7	19	6	20	22
Mainly Clear	6,628.9	6,666	6,479.8	6,037	5,906.3	5,607.7	4,077.6	5,891.1	4,155.7	3,646.2
Mostly Cloudy	5,666.4	5,855.8	5,934.7	6,170.8	5,551.5	4,523.2	5,753.4	3,103.1	3,980.6	3,396.7
Cloudy	4,162.3	4,157.2	3,690.2	3,892.1	4,184.6	2,800.7	3,628.8	2,328.2	2,973.8	2,862.3
Clear	5,226.3	4,419.8	3,114.9	2,730.4	1,966.9	4,309.7	1,606.3	4,348.5	1,708.2	1,300.2
Rain	390.2	285.8	442.5	506.2	674.7	244	662.6	192.5	449.8	310.1
Snow	267.4	284.1	258.6	175.8	250.3	191.6	499.2	203.3	318.9	330.3
Rain Showers	286.7	407.7	384.2	440.2	272.9	258.5	363.7	136.8	219.7	282.1
Snow Showers	40.2	25	58.8	52.4	81.3	38.7	77.3	41.1	77.2	145.1
Fog	85.9	71.3	61.1	65.5	15.2	153.2	19.3	184	14.5	6.4
Rain,Fog	95.4	59.9	67.6	110.6	116	36.8	96.6	7.2	65.8	43.3
Drizzle	33.8	19.3	41.1	84.5	69.2	12.9	72.4	32.2	159.1	106.1
Drizzle,Fog	43.6	40.9	62.6	46.2	34.8	20.8	23.2	45.7	26.9	12.9
Thunderstor...	-	30.5	37.9	22.6	31.4	6.4	-	-	24.1	35.4