

blinkit

India's Last Minute App

Outlet Location Type
All

Outlet Size
All

Item Type
All



\$1.20M

TOTAL SALES



\$141

AVERAGE SALES



8523

NO. OF ITEMS



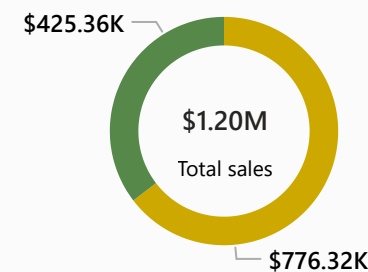
3.9

AVERAGE RATING



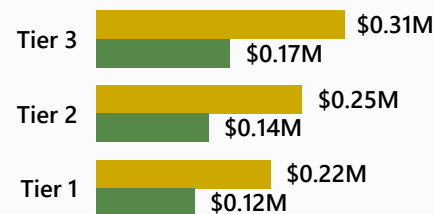
Fat Content

Low Fat Regular

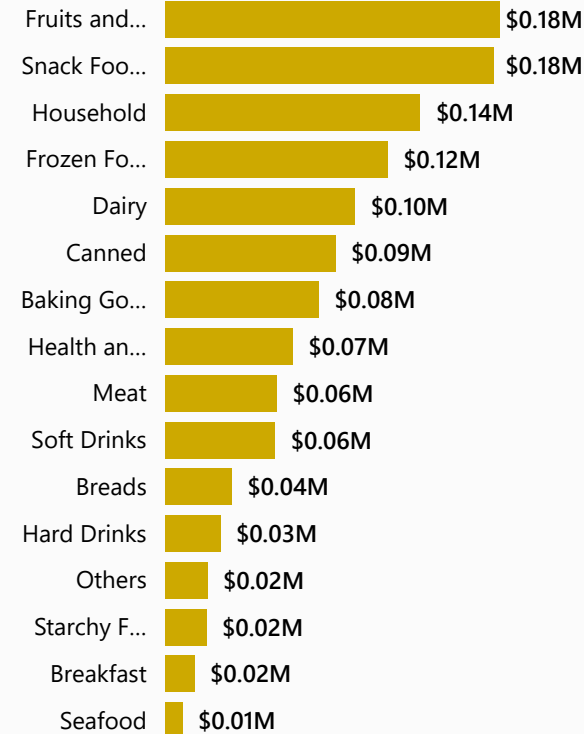


Fat By Outlet

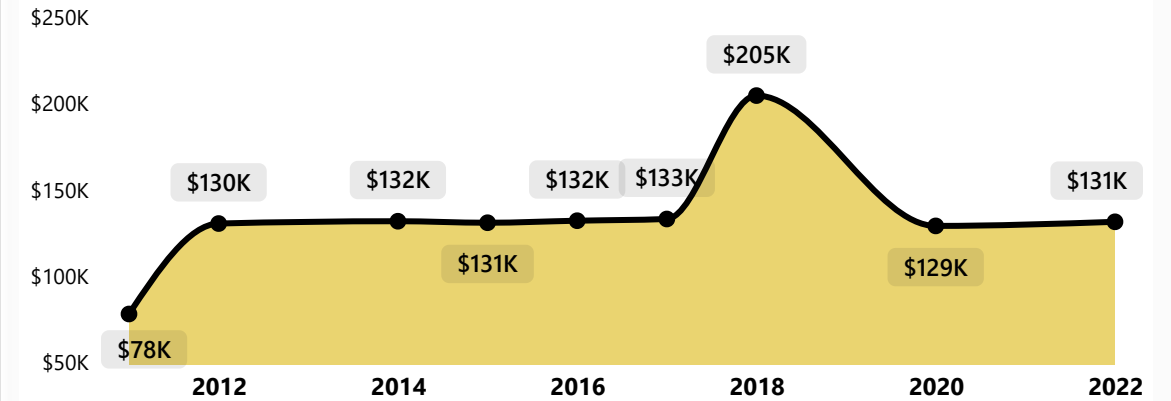
Low Fat Regular



Item Type

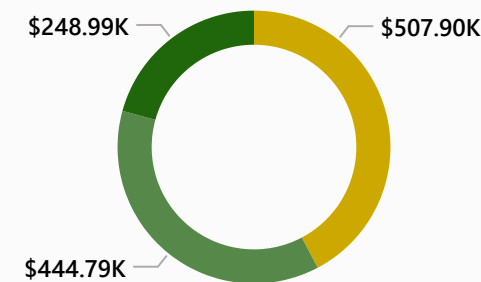


Outlet Establishment

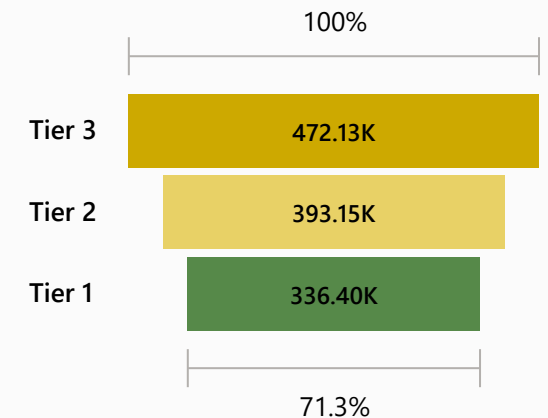


Outlet Size

Medium Small High



Outlet Location



OUTLET TYPE

Outlet Type	Total sales	Item visibility	Avg rating	Avg sales	No. of items
Supermarket Type2	\$131.48K	56.62	3.9	\$142	928
Supermarket Type1	\$787.55K	338.65	3.9	\$141	5577
Grocery Store	\$151.94K	113.57	3.9	\$140	1083
Supermarket Type3	\$130.71K	54.80	3.9	\$140	935