

Buat Apk Buku Kas Masjid



Oleh :
Harry Witriyono, M.Kom
NIDN. 0210126903
Program Studi Teknik Informatika, Fakultas Teknik
Universitas Muhammadiyah Bengkulu

| LAPORAN KEUANGAN MUSHOLLA AL ISRO' | | | | | |
|------------------------------------|------------|-----------------------|---------------------|---------------------|---------------------|
| TAHUN 2018 | | | | | |
| No. | Tanggal | Uraian | Masuk | Keluar | Saldo |
| 1 | 01/01/2018 | Sisa Saldo Tahun 2017 | Rp 2.500.000 | | Rp 2.500.000 |
| 2 | 01/01/2018 | Beli Semen 5 sak | | Rp 260.000 | Rp 2.240.000 |
| 3 | 02/02/2018 | Beli Seng 1 Kodi | | Rp 1.300.000 | Rp 940.000 |
| 4 | 04/02/2018 | Infaq dari Bp. Jack | Rp 1.000.000 | | Rp 1.940.000 |
| 5 | 07/03/2018 | Infaq dari Bu. Monic | Rp 700.000 | | Rp 2.640.000 |
| 6 | 08/03/2018 | Beli Sajadah | | Rp 600.000 | Rp 2.040.000 |
| Jumlah | | | Rp 4.200.000 | Rp 2.160.000 | Rp 2.040.000 |
| | | | | | |
| | | | | | |
| | | | Pulau Beringin, | | 2018 |
| | | | Bendahara, | | |
| | | | | | |
| | | | | | |
| | | | | | |
| | | | | | |

Desain Screen Login

The image shows a mobile application login screen. At the top, there is a dark blue header bar with the text "Buku Kas Masjid V. 2024" and a three-dot menu icon on the right. Below the header, the background is white. In the center, there are two rounded rectangular input fields. The first field is labeled "Username / Pengguna" and the second field is labeled "Password / Kata Kunci Buka". Below these fields is a bright green rounded rectangular button with the text "Login".

9:38

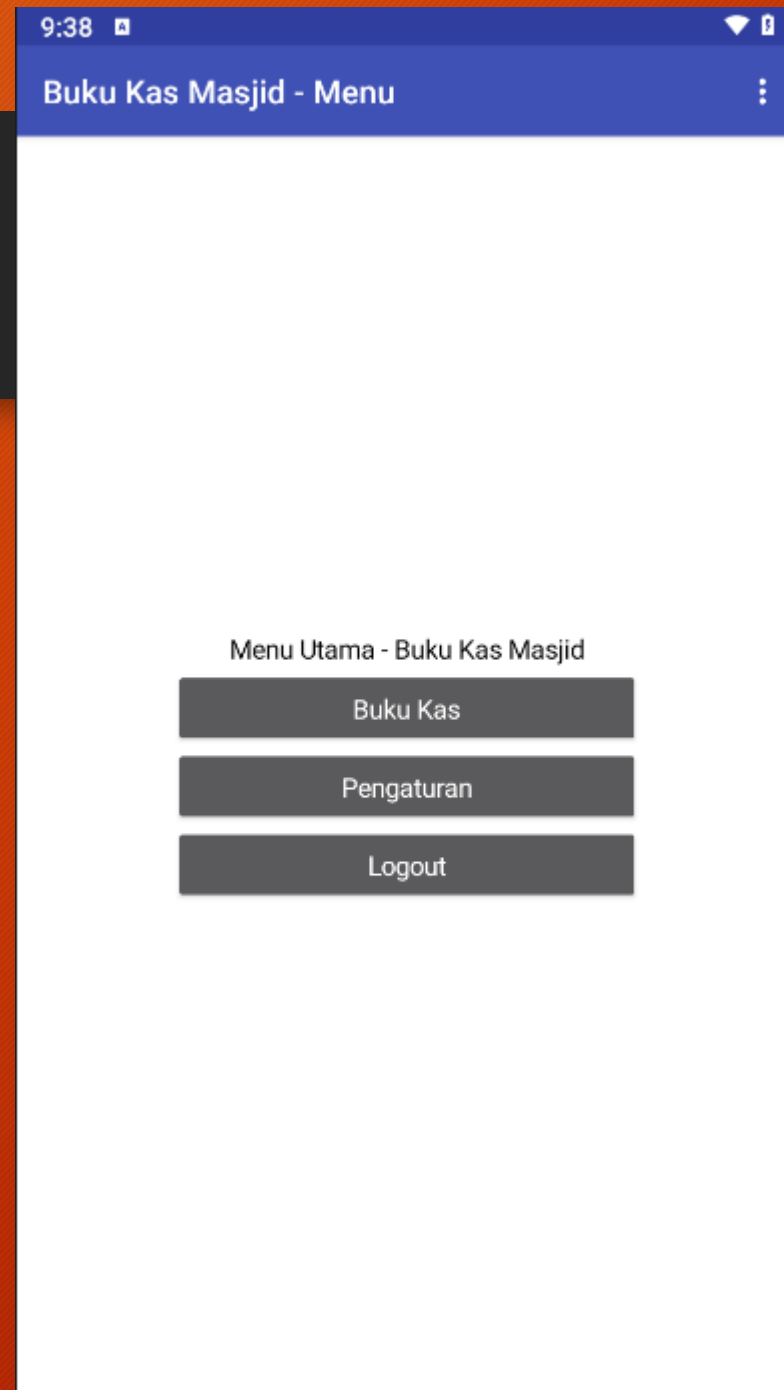
Buku Kas Masjid V. 2024

Username / Pengguna

Password / Kata Kunci Buka

Login

Desain Screen Menu



Desain Screen Pengaturan

9:39

Buku Kas Masjid - Pengaturan

Ubah Pengguna

Username / Pengguna

Password / Kata Kunci Buka

Simpan Perubahan

Desain Screen Buku Kas Masjid

9:41

Buku Kas Masjid - Kas

Menu UtamaLogout

Entri Buku Kas

Tanggal Transaksi

Uraian Transaksi

Debet / Uang Masuk

Kredit / Uang Keluar

NEW Baru

Simpan Rekord Baru

Hapus

17

Search list...

4

3

2

1

After Picking ListView

9:43

Buku Kas Masjid - Kas

Menu UtamaLogout

Entri Buku Kas

1/10/2024

Saldo Akhir Kas Bulan Sept. 2024

1500000

Kredit / Uang Keluar

BaruSimpan Rekord PerubahanHapus

Search list...

4

3

2

1

Kode Block App

Screen Login



when **ButtonLogin** .Click

do

if

not

is empty

Text_BoxPengguna . Text

or

not

is empty

Text_BoxPassword . Text

then

if

ButtonLogin . Text

=

"Daftarkan Pengguna Baru"

then

call **TinyDBPengguna** .Store Value

tag

Text_BoxPengguna . Text

value To Store

Text_BoxPassword . Text

call **Notifier1** .Show Alert

notice

"Pengguna baru berhasil disimpan !"

set **ButtonLogin** . Text

to

"Login"

else

if

Text_BoxPassword . Text

=

call **TinyDBPengguna** .Get Value

tag

Text_BoxPengguna . Text

value If Tag Not There

" "

then

open another screen

screenName

ScreenMenu

else

call **Notifier1** .Show Alert

notice

"Username atau Password tidak terdaftar !"

else

call **Notifier1** .Show Alert

notice

"Username atau Password tidak boleh kosong !"

Screen Menu

when ButtonLogout ▾ .Click

do open another screen screenName Screen1 ▾

when ButtonKas ▾ .Click

do open another screen screenName ScreenKas ▾

when ButtonPengaturan ▾ .Click

do open another screen screenName ScreenPengaturan ▾

Screen Pengaturan

when **Text_BoxPengguna** .On Text Changed

do set **Text_BoxPassword** . Text to call **TinyDBPengguna** .Get Value
tag **Text_BoxPengguna** . Text
value If Tag Not There " "

when ButtonSimpan .Click

do

if

not

is empty

Text_BoxPassword .Text

then

call Notifier1 .Show Choose Dialog

message

"Apakah datanya sudah benar ?"

title

"Ubah Pengguna"

button1 Text

"Ya"

button2 Text

"Tidak"

cancelable

false

else

call Notifier1 .Show Alert

notice

"Password tidak boleh kosong !"

when Notifier1 ▾ .After Choosing

choice

do

if

get choice ▾

= ▾

" Ya "

then

call TinyDBPengguna ▾ .Store Value

tag

Text_BoxPengguna ▾

Text ▾

value To Store

Text_BoxPassword ▾

Text ▾

call Notifier1 ▾ .Show Alert

notice

" Rekord pengguna sudah diubah ! "

open another screen screenName

Screen1 ▾

else

call Notifier1 ▾ .Show Alert

notice

" Rekord pengguna tidak jadi diubah ! "

Screen Buku Kas Masjid

when ScreenKas .Initialize

do
 set List_View1 . Elements to reverse list list
 call TinyDBKasMasjid .Get Tags
 call Text_BoxTglTransaksi .Request Focus
 set ButtonSimpan . Text to " Simpan Rekord Baru "

when ButtonMenu .Click

do open another screen screenName ScreenMenu

when ButtonLogout .Click

do open another screen screenName Screen1

when **ButtonSimpan** .Click

do if **is empty** **Text_BoxTglTransaksi** . Text or **is empty** **Text_BoxUraianTransaksi** . Text

then call **Notifier1** .Show Alert
notice "Tgl. Transaksi atau Uraiannya tidak boleh kosong !"

else if **ButtonSimpan** . Text = "Simpan Rekord Baru"

then call **TinyDBKasMasjid** .Store Value
tag **length of list** list call **TinyDBKasMasjid** .Get Tags + 1

value To Store make a dictionary
key "TglTransaksi" value **Text_BoxTglTransaksi** . Text
key "UraianTransaksi" value **Text_BoxUraianTransaksi** . Text
key "Debet" value **Text_BoxDebet** . Text
key "Kredit" value **Text_BoxKredit** . Text

call **Notifier1** .Show Alert
notice "Rekord kas baru sudah disimpan !"

else call **TinyDBKasMasjid** .Store Value
tag **List_View1** . Selection
value To Store make a dictionary
key "TglTransaksi" value **Text_BoxTglTransaksi** . Text
key "UraianTransaksi" value **Text_BoxUraianTransaksi** . Text
key "Debet" value **Text_BoxDebet** . Text
key "Kredit" value **Text_BoxKredit** . Text

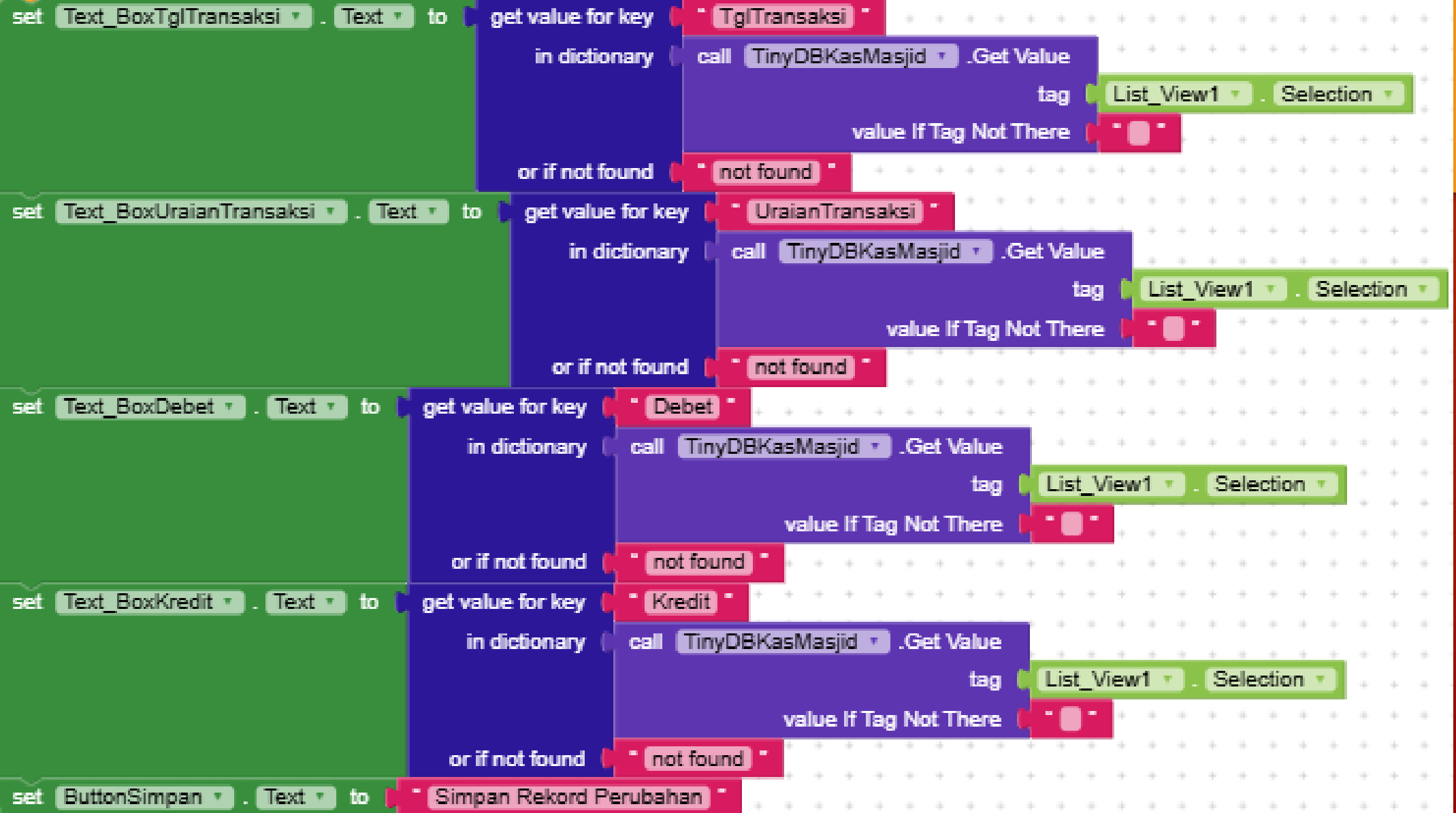
call **Notifier1** .Show Alert
notice "Rekord kas perbaikan sudah disimpan !"

set **ButtonSimpan** . Text to "Simpan Rekord Baru"

set **List_View1** . Elements to **reverse list** list call **TinyDBKasMasjid** .Get Tags

when List_View1 .After Picking

do



when **ButtonBaru** .Click

do

set **ButtonSimpan** . Text to " Simpan Rekord Baru "

set **Text_BoxTglTransaksi** . Text to " "

set **Text_BoxUraianTransaksi** . Text to " "

set **Text_BoxDebet** . Text to " "

set **Text_BoxKredit** . Text to " "

call **Text_BoxTglTransaksi** .Request Focus

when **ButtonHapus** .Click

do

call **Notifier1** .Show Choose Dialog

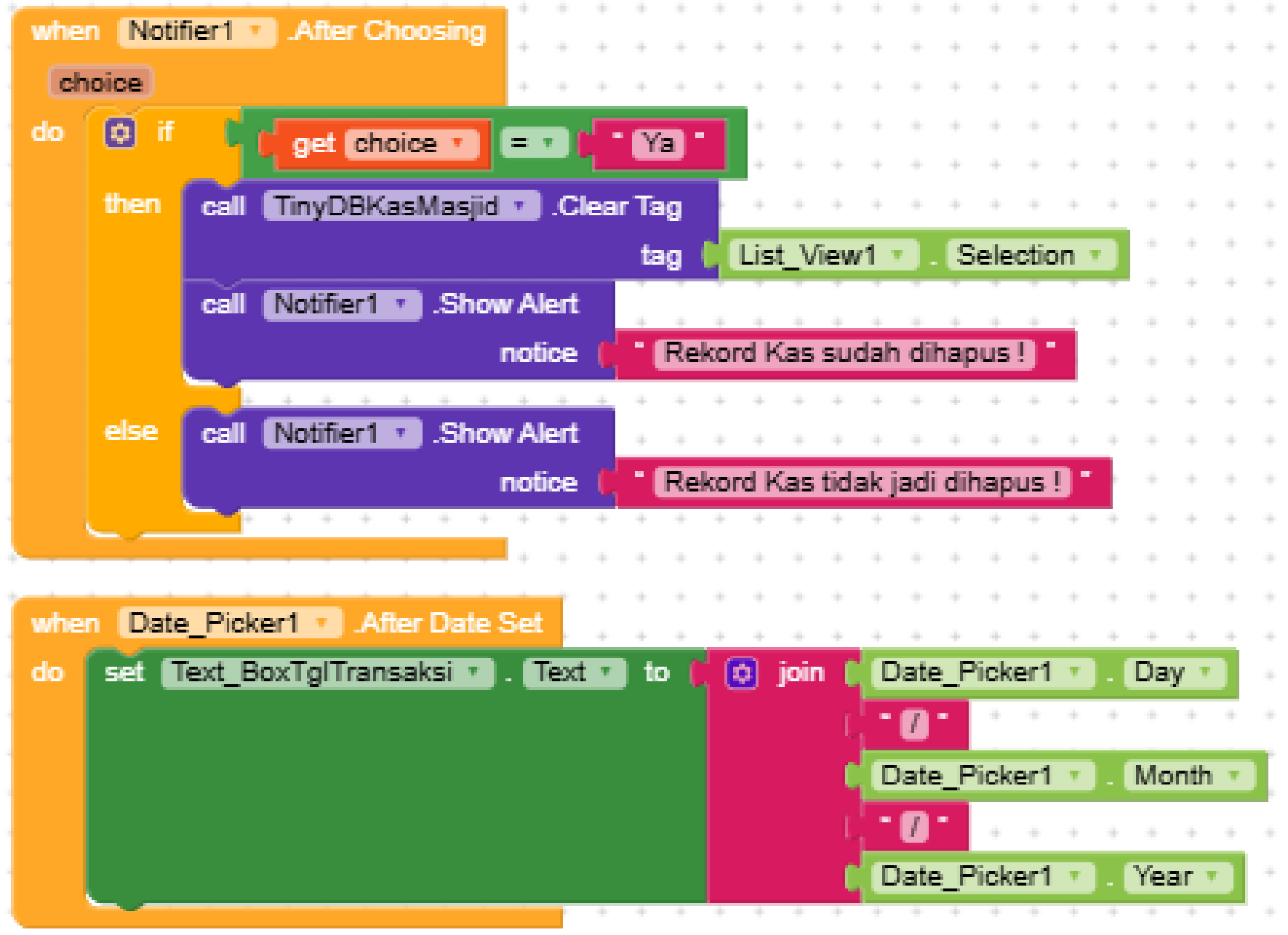
message " Apakah yakin akan menghapus rekord terpilih ? "

title " Hapus Rekord "

button1 Text " Ya "

button2 Text " Tidak "

cancelable false



Download AIA

<https://github.com/HarryWitriyono/Buku-Kas-Masjid>

