

प्रधान मंत्री आवास योजना - ग्रामीण

Pradhan Mantri Awas Yojana - Gramin

CPGRAMS

State

All

District

All

Block

All

MoRD Target (in No.)

Registered (in No.)

Geo-Tagged (in No.)

Sanctioned (in No.)

Completed (in No.)

2,70,21,751

2,67,38,031

2,62,38,093

2,43,25,226

1,86,46,130

Data Last refreshed on: 01-Jul-2022

Report

Overview

Completion Span Analysis

Geological/Geo-spatial analysis

Transaction Type Delays

Physically Completed houses pending for Financial Completion

Landless

Stagewise Delay

Select House Status:

MoRD Target

Registered

Geo-Tagged

Sanctioned

Completed

Target Report

House Construction Status - Cumulative

MoRD Target

Registered

Geo-Tagged

Sanctioned

Completed

27,021,751

26,738,031

26,238,093

24,325,226

18,646,130

69%

Total Target

2016-2017

2017-2018

2018-2019

2019-2020

2020-2021

2021-2022

4,227,610

3,154,244

2,512,968

5,805,288

4,339,034

6,982,607

Social Category

Construction Status by Social Category - Cumulative

16213106

10,955,677

8,148,875

10,254,067

6755442

8,025,218

4053203

3,115,482

2,472,037

74.38%

78.26%

79.35%

80%

60%

40%

20%

0%

15M

10M

5M

0M

SCST

Others

Minority



CPGRAMS

State

All

District

All

Block

All

MoRD Target (in No.)

2,70,21,751

Registered (in No.)

2,67,35,989

Geo-Tagged (in No.)

2,62,36,069

Sanctioned (in No.)

2,43,23,228

Completed (in No.)

1,86,44,184

Data Last refreshed on: 01-Jul-2022

Overview

Allottee type

Completion Span Analysis

Geological/Geo-spatial analysis

Transaction Type Delays

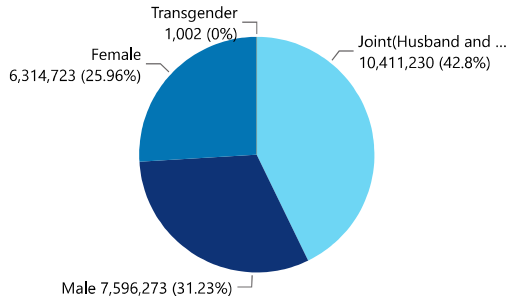
Physically Completed houses pending for Financial Completion

Landless

Stagewise Delay

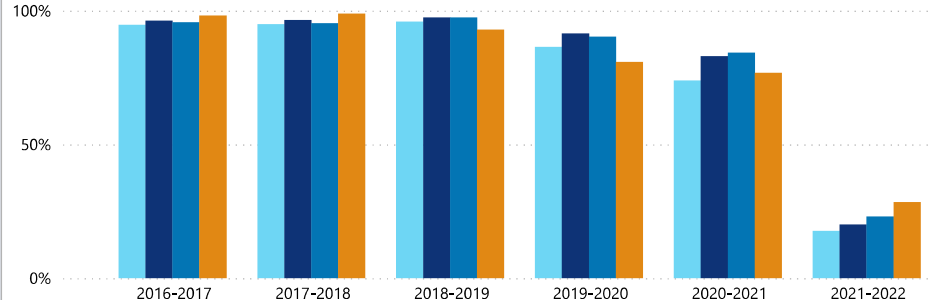
Allottee Typewise % Completion - Cumulative

Joint(Husband and Wife) Male Female Transgender



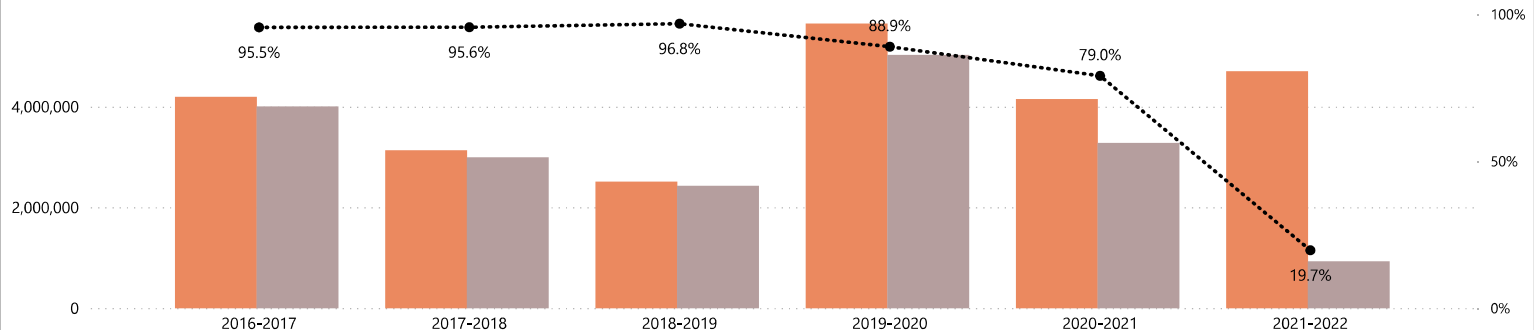
Allottee Typewise Yearwise % Completion

Joint(Husband and Wife) Male Female Transgender



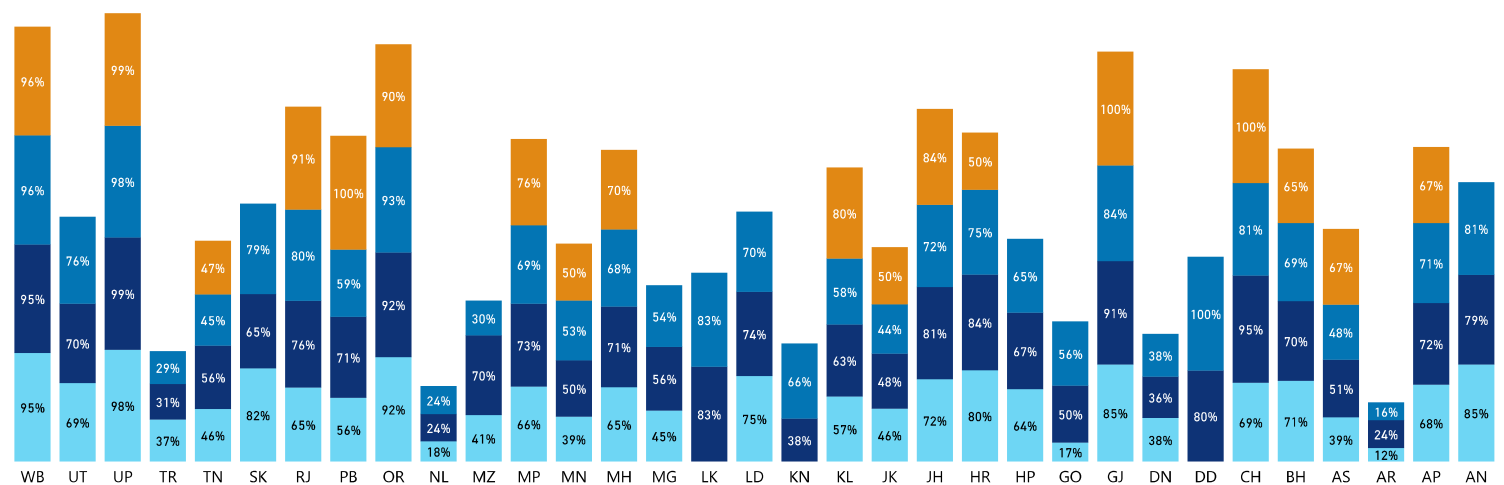
Yearwise % Completion

Sanctioned Completed Completion (% of Sanction)



House Completion (% of Sanction) by State and Allottee Type

Joint(Husband and Wife) Male Female Transgender





CPGRAMS

State

All

District

All

Block

All

MoRD Target (in No.)

2,70,21,751

Registered (in No.)

2,67,38,031

Geo-Tagged (in No.)

2,62,38,093

Sanctioned (in No.)

2,43,25,226

Completed (in No.)

1,86,46,130

Data Last refreshed on: 01-Jul-2022

[Report](#)

Overview

Allottee type

Completion Span Analysis

Geological/Geo-spatial
analysis

Transaction Type Delays

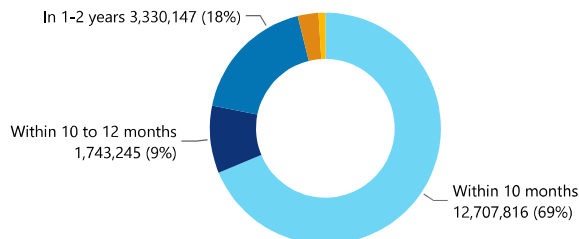
Physically Completed houses
pending for Financial
Completion

Landless

Stagewise Delay

Houses Completion within 365 days vs after 365 days

Within 10 months Within 10 to 12 months In 1-2 years In 2-3 years After 3 years



Average Completion Time of houses sanctioned under PMAYG

| State | Sanctioned | Completed | Avg Time (in Days) | Completed within 10 months | Within 10 to 12 months | Completed in 1-2 years | Completed in 2-3 years | Completed after 3 years |
|------------------------|------------|------------|--------------------|----------------------------|------------------------|------------------------|------------------------|-------------------------|
| ANDAMAN AND NICOBAR | 1,355 | 754 | 287 | 486 | 54 | 211 | 3 | 0 |
| ANDHRA PRADESH | 67,567 | 0 | 0 | 0 | 0 | 0 | 0 | 0 |
| ARUNACHAL PRADESH | 35,089 | 1,868 | 165 | 1,625 | 165 | 73 | 5 | 0 |
| ASSAM | 1,282,496 | 574,328 | 359 | 239,214 | 100,478 | 209,666 | 20,098 | 4872 |
| BIHAR | 3,644,029 | 2,548,223 | 383 | 1,210,951 | 226,482 | 842,124 | 199,810 | 68856 |
| CHHATTISGARH | 1,096,478 | 825,065 | 278 | 578,395 | 79,304 | 150,453 | 14,865 | 2048 |
| DADRA AND NAGAR HAVELI | 5,624 | 2,132 | 468 | 537 | 252 | 922 | 381 | 40 |
| DAMAN AND DIU | 47 | 13 | 84 | 13 | 0 | 0 | 0 | 0 |
| GOA | 242 | 133 | 474 | 34 | 15 | 74 | 10 | 0 |
| GUJARAT | 433,570 | 380,198 | 303 | 248,090 | 36,097 | 75,700 | 18,746 | 1565 |
| HARYANA | 26,793 | 20,914 | 451 | 8,722 | 1,963 | 6,153 | 3,728 | 348 |
| HIMACHAL PRADESH | 15,084 | 9,865 | 304 | 5,205 | 1,567 | 2,885 | 165 | 43 |
| JAMMU AND KASHMIR | 195,260 | 90,557 | 414 | 31,960 | 10,699 | 40,086 | 6,698 | 1114 |
| JHARKHAND | 1,584,039 | 1,205,945 | 310 | 754,391 | 139,571 | 258,636 | 41,284 | 12063 |
| KARNATAKA | 92,687 | 0 | 0 | 0 | 0 | 0 | 0 | 0 |
| KERALA | 34,433 | 20,173 | 320 | 11,058 | 2,600 | 5,891 | 536 | 88 |
| LADAKH | 1,231 | 942 | 210 | 749 | 106 | 87 | 0 | 0 |
| LAKSHADWEEP | 53 | 44 | 771 | 0 | 0 | 23 | 15 | 6 |
| MADHYA PRADESH | 3,677,058 | 2,562,319 | 239 | 2,040,390 | 207,883 | 260,020 | 38,508 | 15518 |
| MAHARASHTRA | 1,243,023 | 825,180 | 322 | 452,677 | 104,388 | 227,238 | 31,635 | 9242 |
| MANIPUR | 34,082 | 15,017 | 457 | 3,449 | 1,708 | 8,494 | 1,010 | 356 |
| MEGHALAYA | 61,633 | 29,609 | 490 | 6,476 | 2,710 | 17,147 | 2,218 | 1058 |
| MIZORAM | 13,532 | 5,511 | 345 | 2,894 | 639 | 1,711 | 235 | 32 |
| NAGALAND | 22,299 | 4,239 | 418 | 923 | 863 | 2,323 | 130 | 0 |
| Total | 24,254,109 | 18,489,662 | 282 | 12,706,670 | 1,743,127 | 3,329,991 | 532,456 | 177418 |



CPGRAMS

State

All

District

All

Block

All

MoRD Target (in No.)

2,70,21,751

Registered (in No.)

2,67,38,031

Geo-Tagged (in No.)

2,62,38,093

Sanctioned (in No.)

2,43,25,226

Completed (in No.)

1,86,46,130

Data Last refreshed on: 01-Jul-2022

[Report](#)

Overview

Allottee type

Completion Span Analysis

Geological/Geo-spatial analysis

Transaction Type Delays

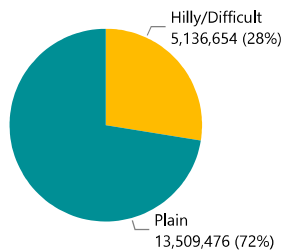
Physically Completed houses pending for Financial Completion

Landless

Stagewise Delay

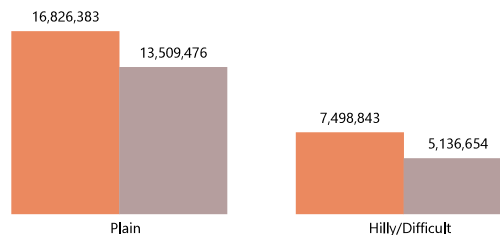
House(s) Completed by Region

● Hilly/Difficult ● Plain



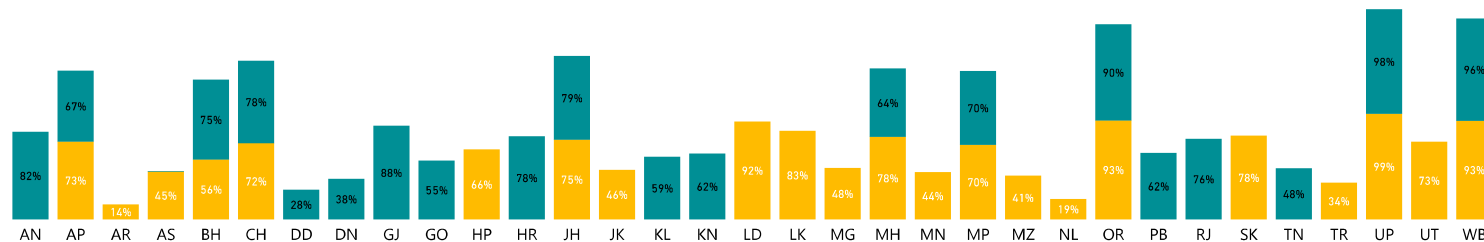
House Completion Status by State and Region

● Sanctioned ● Completed



House Completion (% of Sanction) by State and Region

● Hilly/Difficult ● Plain



Average Completion Time of houses sanctioned under PMAYG

| Season | Summer | | | | Rainy | | | | Winter | | | | Spring | | | |
|------------------------|--------|-----|-----|---------------------|-------|-----|-----|---------------------|--------|-----|-----|---------------------|--------|-----|-----|---------------------|
| | Apr | May | Jun | Avg Completion Days | Jul | Aug | Sep | Avg Completion Days | Oct | Nov | Dec | Avg Completion Days | Jan | Feb | Mar | Avg Completion Days |
| ANDAMAN AND NICOBAR | 339 | 322 | 310 | 310 | 323 | 13 | 311 | 318 | | 234 | 203 | 231 | 245 | 228 | 343 | 253 |
| ARUNACHAL PRADESH | 91 | 108 | 243 | 154 | 264 | 161 | 166 | 176 | 103 | 215 | 116 | 112 | 114 | 64 | 193 | 164 |
| ASSAM | 400 | 395 | 437 | 409 | 363 | 344 | 320 | 340 | 325 | 342 | 321 | 330 | 297 | 353 | 403 | 354 |
| BIHAR | 295 | 353 | 388 | 364 | 425 | 420 | 401 | 416 | 397 | 425 | 355 | 392 | 340 | 373 | 292 | 334 |
| CHHATTISGARH | 235 | 242 | 273 | 263 | 239 | 228 | 427 | 303 | 284 | 231 | 220 | 251 | 253 | 280 | 252 | 270 |
| DADRA AND NAGAR HAVELI | 476 | 394 | 492 | 471 | 363 | 159 | | 352 | 388 | 470 | 526 | 492 | 474 | 436 | 477 | 467 |
| DAMAN AND DIU | | | | | | | | | | | | | | | 84 | 84 |
| GOA | | | 649 | 649 | 381 | 405 | 385 | 391 | 511 | 482 | 418 | 493 | 445 | 159 | 663 | 484 |
| GUJARAT | 291 | 324 | 343 | 329 | 369 | 292 | 319 | 326 | 251 | 237 | 218 | 243 | 295 | 155 | 312 | 279 |
| HARYANA | 461 | 541 | 448 | 483 | 385 | 422 | 337 | 386 | 534 | 519 | 413 | 497 | 438 | 579 | 371 | 424 |
| HIMACHAL PRADESH | 247 | 301 | 262 | 268 | 344 | 413 | 304 | 389 | 460 | 255 | 392 | 419 | 217 | 241 | 275 | 265 |
| JAMMU AND KASHMIR | 423 | 403 | 422 | 420 | 405 | 378 | 432 | 414 | 436 | 404 | 387 | 418 | 421 | 329 | 410 | 402 |
| JHARKHAND | 365 | 325 | 320 | 332 | 332 | 316 | 279 | 312 | 250 | 277 | 275 | 263 | 301 | 348 | 366 | 338 |
| KERALA | 354 | 338 | 342 | 345 | 269 | 279 | 249 | 265 | 263 | 267 | 266 | 266 | 284 | 323 | 364 | 335 |
| LADAKH | 237 | 224 | 102 | 213 | 85 | 75 | 100 | 133 | 245 | 256 | 212 | 269 | 166 | | 272 | 219 |
| Total | 286 | 288 | 294 | 289 | 273 | 288 | 294 | 284 | 281 | 290 | 262 | 278 | 237 | 309 | 281 | 273 |

MoRD Target (in No.)

2,70,21,751

Registered (in No.)

2,67,38,031

Geo-Tagged (in No.)

2,62,38,093

Sanctioned (in No.)

2,43,25,226

Completed (in No.)

1,86,46,130

Data Last refreshed on: 01-Jul-2022

[Report](#)

[Overview](#)

[Allottee type](#)

[Completion Span Analysis](#)

[Geological/Geo-spatial analysis](#)

[Transaction Type Delays](#)

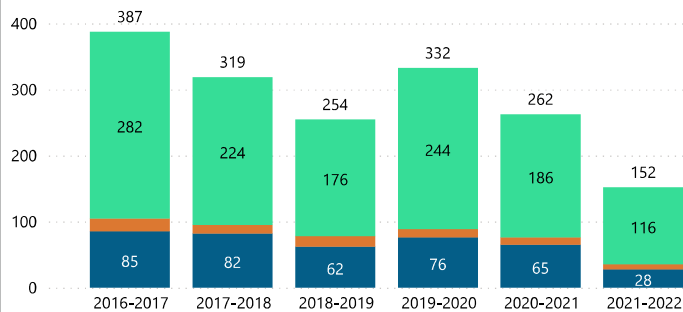
[Physically Completed houses pending for Financial Completion](#)

[Landless](#)

[Stagewise Delay](#)

Total time taken by Year and Phase (Days)

● Administrative Time ● Financial Transaction Time ● Construction Time



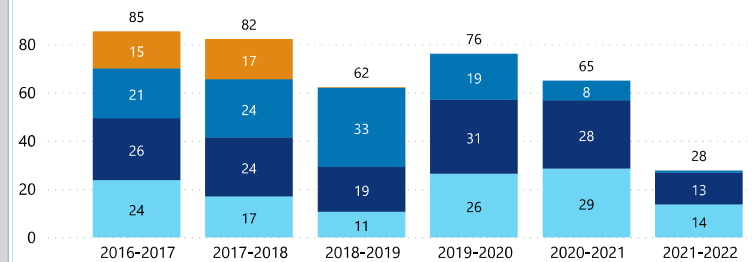
House Construction Time Phase

Administrative Time

Financial Transaction Time

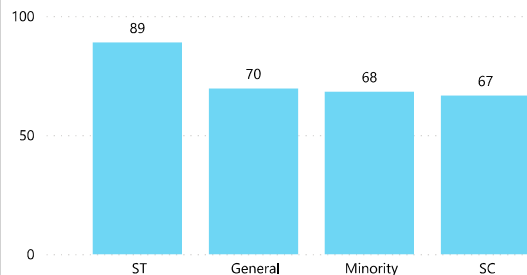
Construction Time

● 1st Installment ● 2nd Installment ● 3rd Installment ● 4th Installment ● 5th Installment



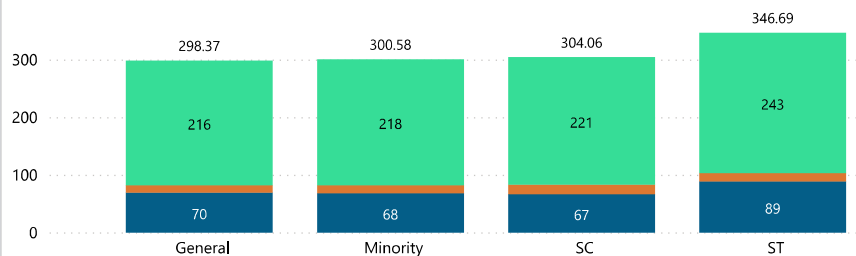
Social Category

Average Administrative Time taken by Social Category - Cumulative (Days)



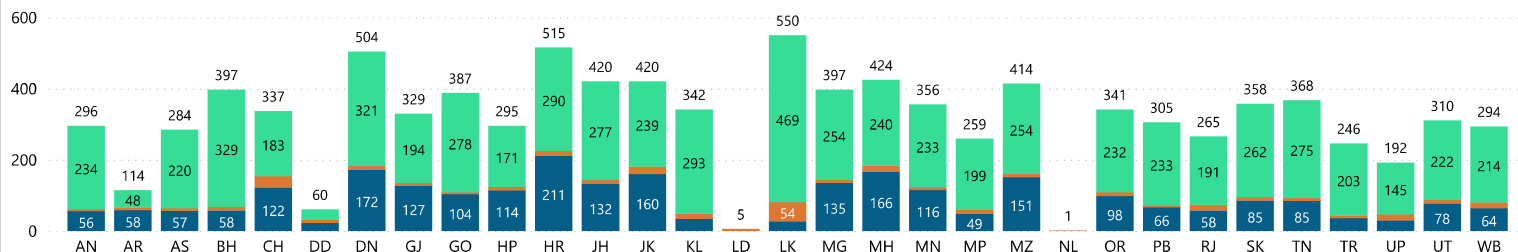
Average time taken by Social Category - Cumulative (Days)

● Administrative Time ● Financial Transaction Time ● Construction Time

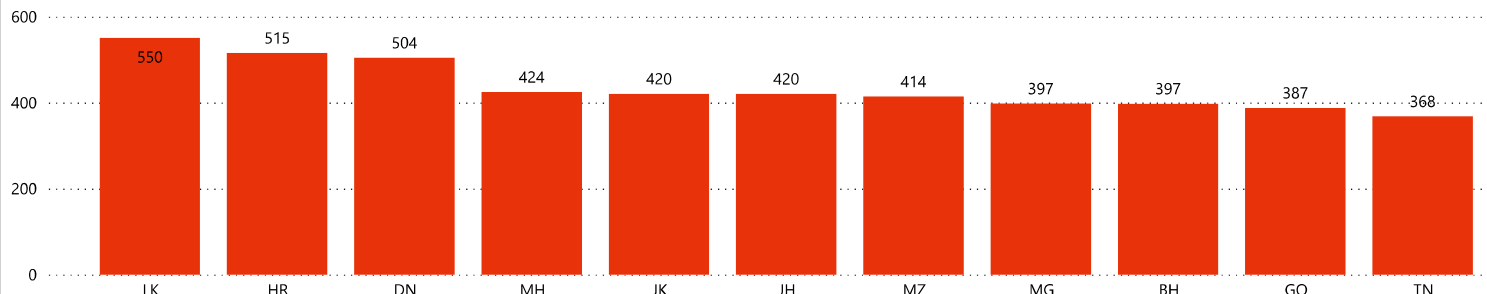


Average time taken (in cumulative days) - State/District/Blockwise comparison - Cumulative

● Administrative Time ● Financial Transaction Time ● Construction Time



States with Average Completion time greater than 365 days





CPGRAMS

State

All

District

All

Block

All

MoRD Target (in No.)

2,70,21,751

Registered (in No.)

2,67,38,031

Geo-Tagged (in No.)

2,62,38,093

Sanctioned (in No.)

2,43,25,226

Completed (in No.)

1,86,46,130

Data Last refreshed on: 01-Jul-2022

[Report](#)

Overview

Allottee type

Completion Span Analysis

Geological/Geo-spatial analysis

Transaction Type Delays

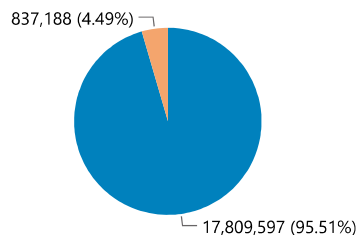
Physically Completed houses pending for Financial Completion

Landless

Stagewise Delay

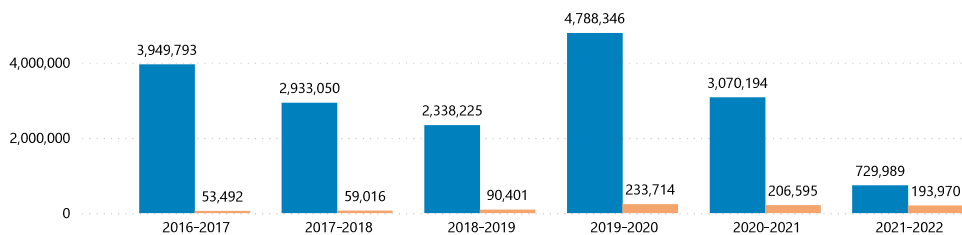
Completed houses vs Installment Release

● House Completed and Amount Released (Fully) ● House Completed but Amount Released (partially)

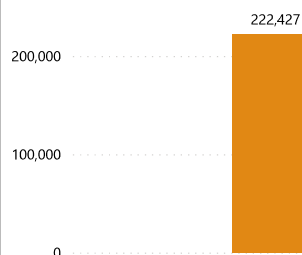


Completed houses vs Installment Release

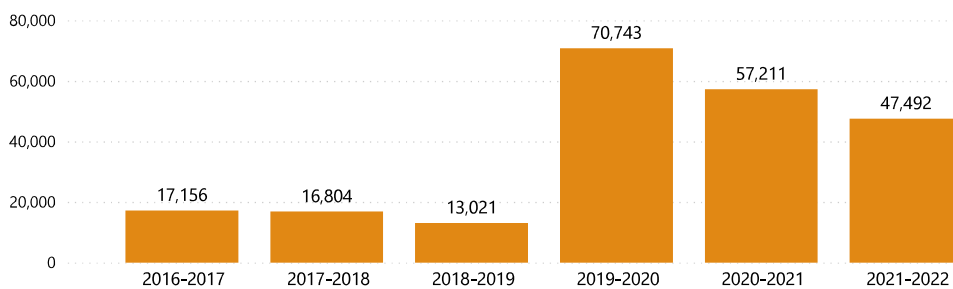
● House Completed and Amount Released (Fully) ● House Completed but Amount Released (partially)



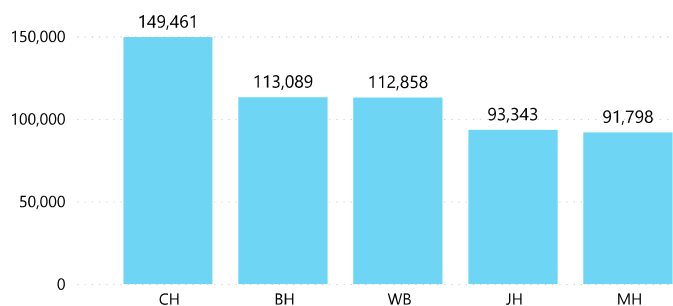
House Completed but installment amount remaining to be paid (Rs in Lakhs)



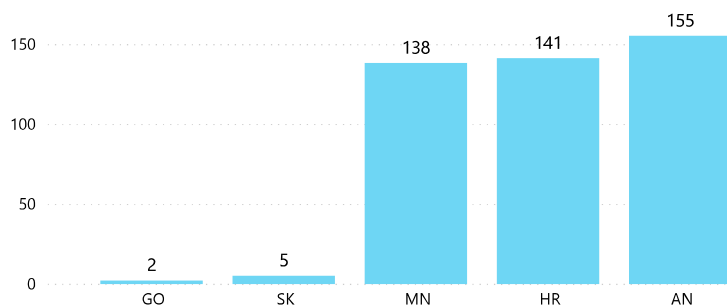
House Completed but installment amount remaining to be paid by year (Rs in Lakhs)



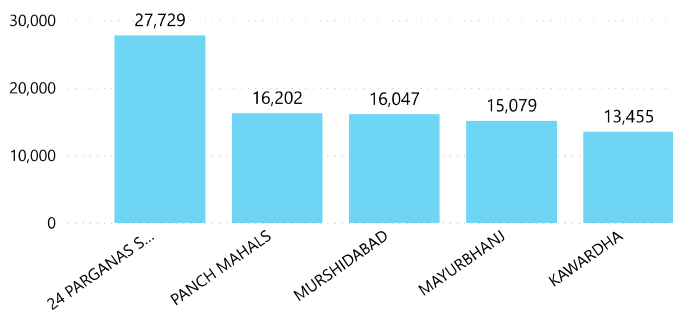
Top 5 States with houses completed but Amount not released fully



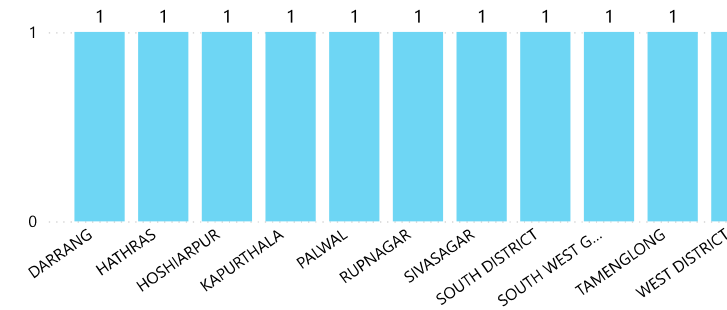
Bottom 5 States with houses completed but Amount not released fully



Top 5 Districts with houses completed but Amount not released fully



Bottom 5 Districts with houses completed but Amount not released fully





CPGRAMS

State

All

District

All

Block

All

| MoRD Target (in No.) | Registered (in No.) | Geo-Tagged (in No.) | Sanctioned (in No.) | Completed (in No.) |
|----------------------|---------------------|---------------------|---------------------|--------------------|
| 2,70,21,751 | 2,67,38,031 | 2,62,38,093 | 2,43,25,226 | 1,86,46,130 |

Data Last refreshed on: 01-Jul-2022

[Landless Report](#)

Overview

Allottee type

Completion Span Analysis

Geological/Geo-spatial analysis

Transaction Type Delays

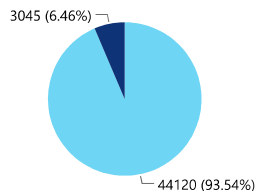
Physically Completed houses pending for Financial Completion

Landless

Stagewise Delay

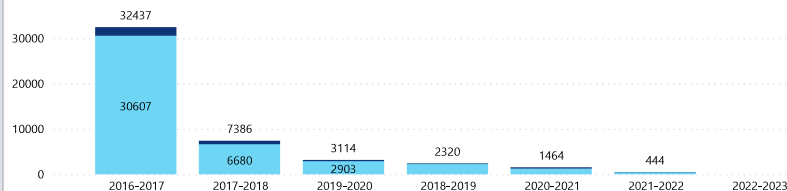
Landless Beneficiary Status (as per PWL)

Beneficiaries who got land allo... Beneficiaries who ar...



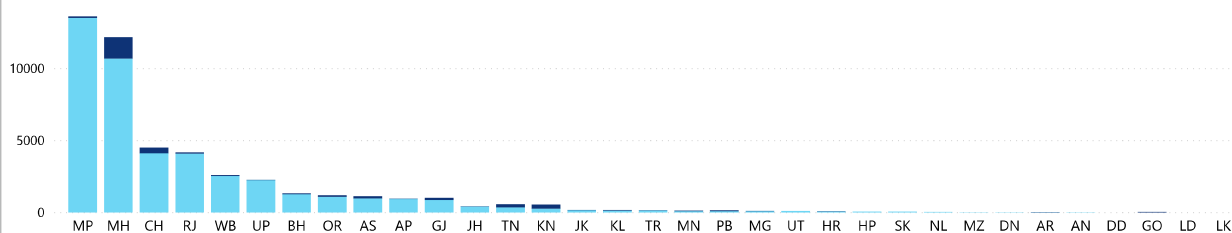
Landless Beneficiary Status by Year (as per PWL)

Total number of beneficiaries who got land allocated/bought subsequently Total no. of beneficiaries who are still landless



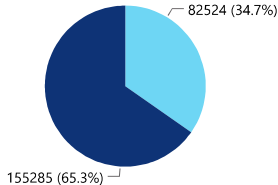
Landless Beneficiary Status by States (As per PWL)

Total number of beneficiaries who got land allocated/bought subsequently Total no. of beneficiaries who are still landless



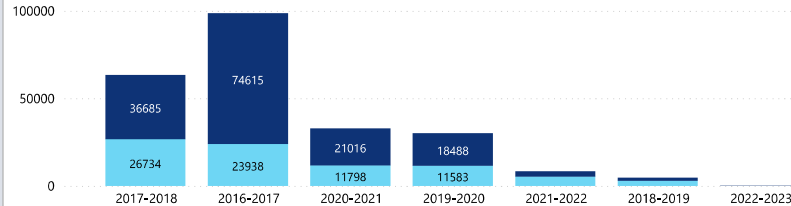
Landless Beneficiary Status (Marked by State)

Landless and sanctioned Landless and still not sanction...




Landless Beneficiary Status by Year (Marked by State)

Landless and sanctioned Landless and still not sanctioned



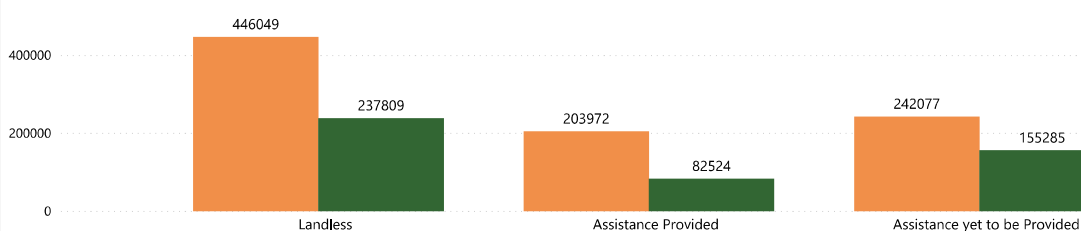
Landless Beneficiary Status by States (Marked by State)

Landless and sanctioned Landless and still not sanctioned



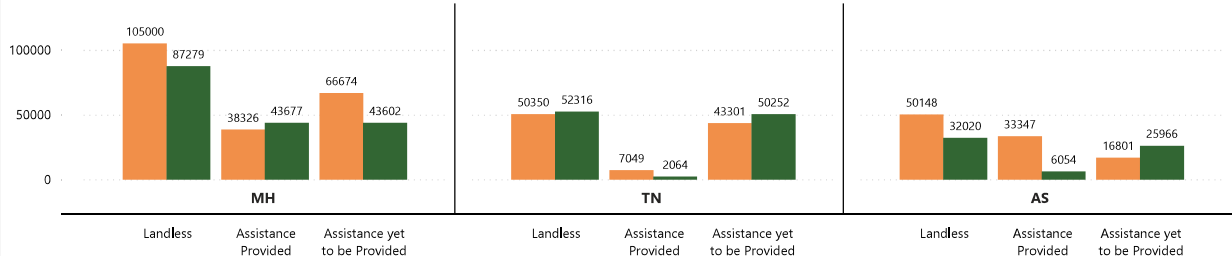
Status of Land to Landless Beneficiaries

Informed Recorded on AwaasSoft



Status of Land to Landless Beneficiaries by State

Informed Recorded on AwaasSoft



Data Last refreshed on: 01-Jul-2022

[Report](#)

Overview

Allottee type

Completion Span Analysis

Geological/Geo-spatial analysis

Transaction Type Delays

Physically Completed houses pending for Financial Completion

Landless

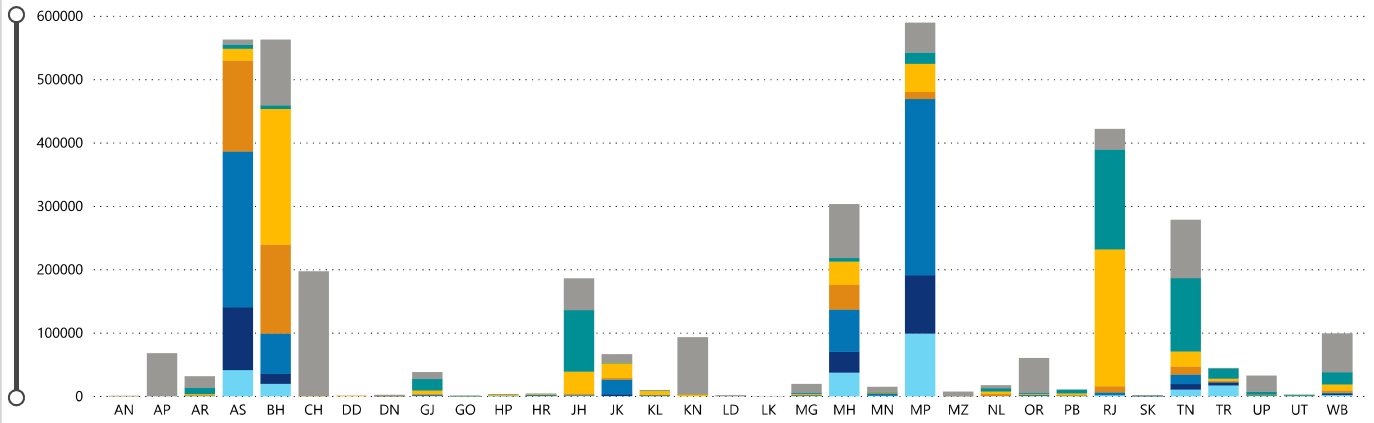
Stagewise Delay

Select Status:

Multiple selections

Slabwise delay by state

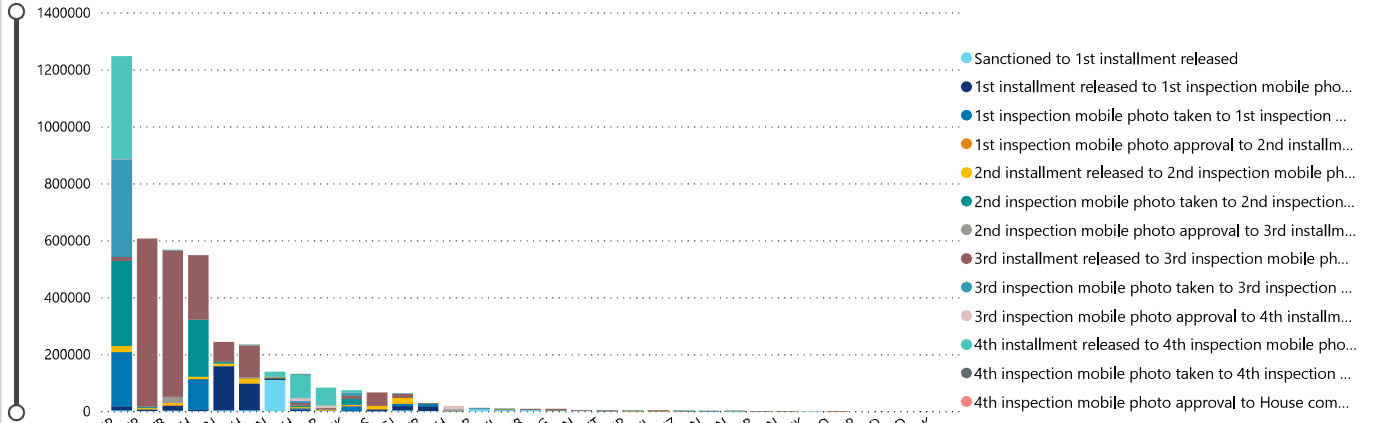
0 to 15 Days 16 to 30 Days 1 to 2 Months 2 to 3 Months 3 to 6 Months 6 Months to 1 Year 1 Year and More



Select Slab:

6 Months to 1 Year

Stagewise delay by state



Select State:

All

Slabwise delay by stages

0 to 15 Days 16 to 30 Days 1 to 2 Months 2 to 3 Months 3 to 6 Months 6 Months to 1 Year 1 Year and More

