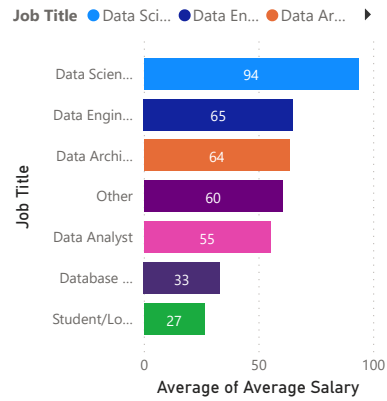


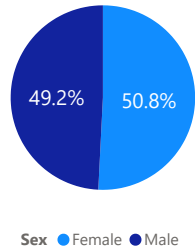


Data Professional Survey Breakdown

Average Salary by JobTitle



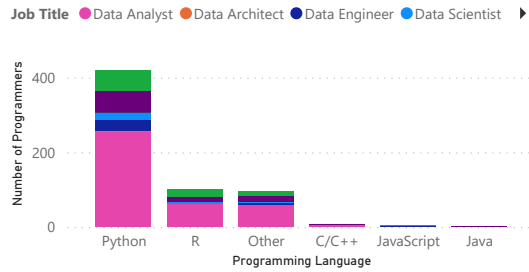
Average Salary by Sex



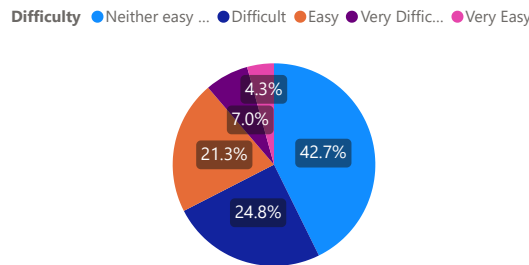
Countries



Programming Language by Male and Female



Difficulty level to Break into Data



Job Titles

- ☐ Data Analyst
- ☐ Data Architect
- ☐ Data Engineer
- ☐ Data Scientist
- ☐ Database Developer
- ☐ Student/Looking/None

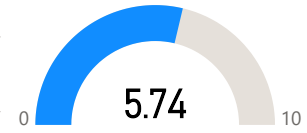
630

Total Number of Surveys

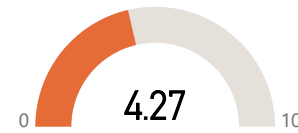
30

Average Age of Surveyers

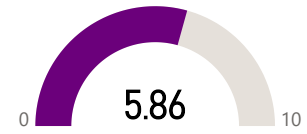
Happy With Work Life Balance



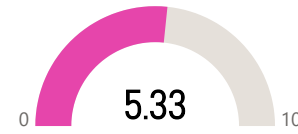
Happy With Salary



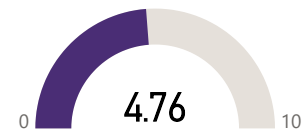
Happy with Co-Workers



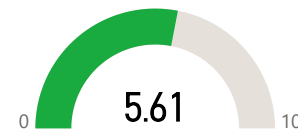
Happy With Management



Happy with Upward Mobility



Learning New Things





⬅️	Title	Age	Gender	Want to Switch Career in Data?	Yearly Salary(in USD)	Industry	Fav. Prog. Language	Education	Country	Happy in Current Position (Out of 10)	Happy with Management (Out of 10)	Happy with Current Salary (Out of 10)	Changes of Upward Mobility (Out of 10)	Work Life Balance (Out of 10)		
										⬇️						
	Data Engineer	25	Male	No	0-40k	Other	Python	Bachelors	UK	★	10.00	5.00	0.00	0.00	⬆️	10.00
	Data Engineer	25	Male	No	66k-85k	Education	Python	Bachelors	Other	★	10.00	9.00	10.00	9.00	⬆️	10.00
	Data Engineer	27	Male	Yes	86k-105k	Other	Other	Bachelors	US	★	10.00	10.00	6.00	10.00	⬆️	10.00
	Data Engineer	27	Male	Yes	86k-105k	Other	Python	Masters	US	★	10.00	9.00	8.00	10.00	➡️	7.00
	Data Engineer	43	Male	No	125k-150k	Tech	Other		US	★	10.00	9.00	8.00	9.00	⬆️	10.00
	Data Engineer	38	Female	Yes	125k-150k	Healthcare	Python	Masters	US	★	9.00	5.00	6.00	8.00	⬇️	3.00
	Data Engineer	23	Male	No	0-40k	Real Estate	Python	Bachelors	UK	★	8.00	9.00	3.00	5.00	⬇️	3.00
	Data Engineer	27	Male	Yes	66k-85k	Real Estate	Python	Bachelors	US	★	8.00	8.00	3.00	10.00	⬆️	10.00
	Data Engineer	28	Male	No	86k-105k	Healthcare	R	Masters	US	★	8.00	8.00	8.00	9.00	⬆️	10.00
	Data Engineer	28	Male	Yes	0-40k	Tech	Python	Bachelors	Other	★	8.00	6.00	0.00	5.00	➡️	5.00
	Data Engineer	30	Male	No	41k-65k	Construction	Python	Masters	Other	★	8.00	5.00	6.00	5.00	➡️	8.00
	Data Engineer	22	Male	No	0-40k	Real Estate	Python	Bachelors	US	☆	7.00	7.00	1.00	1.00	➡️	7.00
	Data Engineer	23	Male	No	0-40k	Other	Python		Other	☆	7.00	5.00	0.00	7.00	➡️	8.00
	Data Engineer	36	Male	Yes	0-40k	Other	Python	Associates	Other	☆	7.00	6.00	4.00	8.00	➡️	7.00
	Data Engineer	45	Male	Yes	66k-85k	Other	Python	Masters	Canada	☆	7.00	6.00	5.00	6.00	➡️	7.00
	Data Engineer	23	Male	Yes	0-40k	Tech	Python	Bachelors	Other	☆	6.00	5.00	5.00	6.00	➡️	5.00
	Data Engineer	24	Male	No	0-40k	Healthcare	Python	Bachelors	Other	☆	6.00	5.00	6.00	4.00	➡️	6.00
	Data Engineer	24	Male	No	0-40k	Tech	Python	Bachelors	Other	☆	6.00	6.00	6.00	4.00	➡️	6.00
	Data Engineer	24	Male	No	41k-65k	Finance	Python	Bachelors	US	☆	6.00	6.00	0.00	6.00	➡️	6.00
	Data Engineer	25	Male	Yes	41k-65k	Other	JavaScript	High School	Other	☆	6.00	6.00	6.00	6.00	➡️	6.00
	Data Engineer	28	Male	Yes	0-40k	Other	Python	Bachelors	India	☆	6.00	8.00	5.00	7.00	➡️	7.00
	Data Engineer	33	Female	Yes	0-40k	Tech	Python	Bachelors	Other	☆	6.00	3.00	4.00	7.00	➡️	6.00
	Data Engineer	33	Male	Yes	0-40k	Tech	Python	Masters	Other	☆	6.00	5.00	7.00	5.00	➡️	8.00
	Data Engineer	22	Male	Yes	41k-65k	Finance	Python	Bachelors	US	☆	5.00	5.00	2.00	4.00	⬇️	4.00
	Data Engineer	23	Male	No	86k-105k	Tech	Python	Bachelors	US	☆	5.00	5.00	5.00	4.00	⬇️	3.00
	Data Engineer	30	Male	No	106k-125k	Healthcare	Other	Bachelors	US	☆	5.00	2.00	8.00	3.00	➡️	6.00
	Data Engineer	35	Male	Yes	125k-150k	Other	Other		US	☆	5.00	5.00	10.00	5.00	➡️	5.00
	Data Engineer	37	Male	Yes	41k-65k	Tech	Python	Masters	Canada	☆	5.00	0.00	0.00	0.00	➡️	7.00
	Total									5.92	5.24	4.34	5.16	5.92		