

Credit Card Customer Report

Revenue

55M

Interest Earned

8M

Income

576M

Customer Age

46

Satisfaction
Rate

3.19

Q2

Q3

Q1

Q4

Week Date

All

Silver

Blue

Gold

Platinum

Swipe

Online

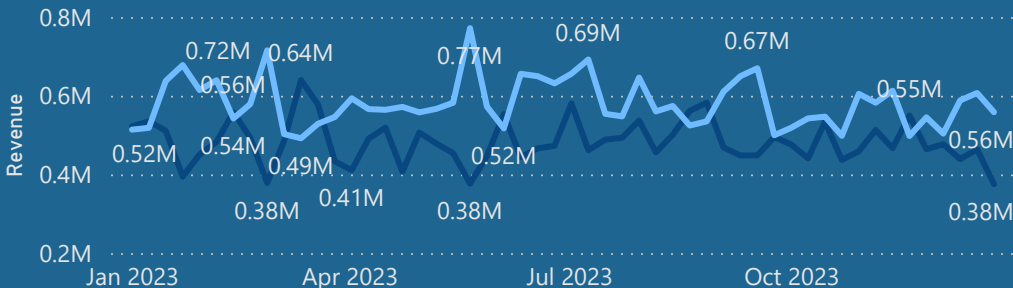
Chip

F

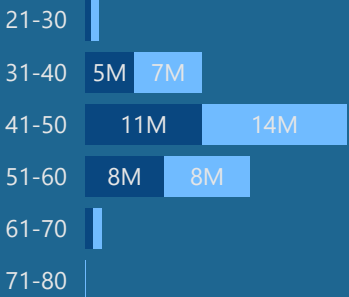
M

Revenue by Year

Gender ● F ● M

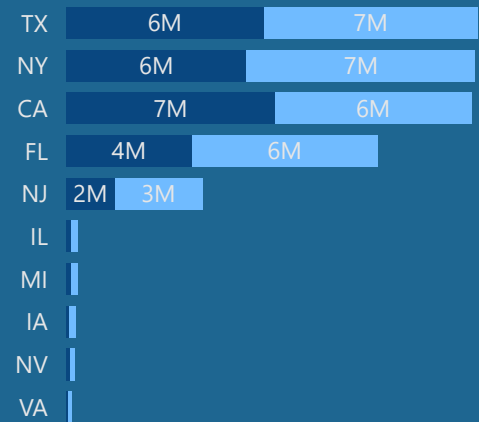


Revenue by Age Group

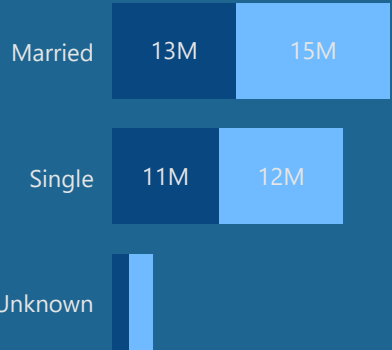


customer_job	Sum of Revenue	Sum of income	Sum of interest_earned
Blue-collar	6,904,278.57	72262158	952,800.57
Businessman	17,387,832.31	186959919	2,539,390.31
Govt	8,111,701.37	88773989	1,160,016.37
Retirees	4,535,184.24	48675030	630,359.24
Selfemployed	8,261,757.81	75313288	1,119,741.81
White-collar	10,114,655.93	103930055	1,441,073.93
Total	55,315,410.23	575914439	7,843,382.23

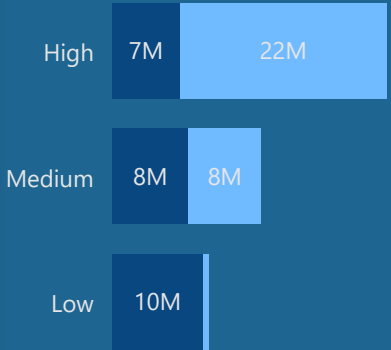
Revenue by State



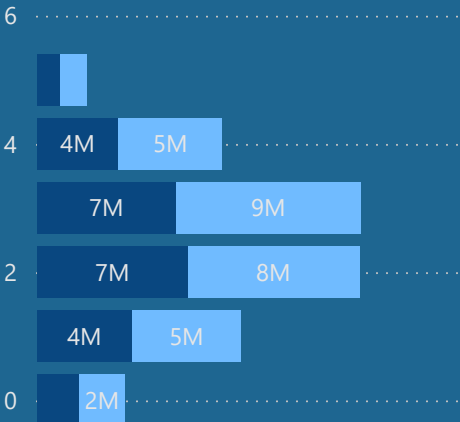
Revenue by Marital Status



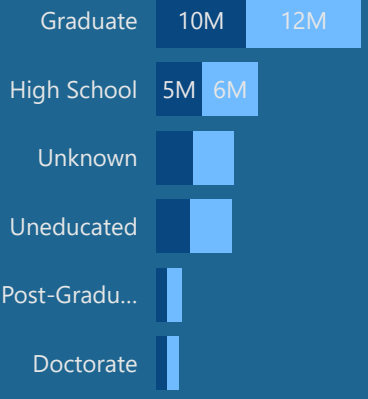
Revenue by Income Group



Revenue by Dependents



Revenue by Education





Credit Card Transaction Report

Revenue

55M

Interest

8M

Transactions

45M

Transaction CT

656K

Q2

Q3

Q1

Q4

Silver

Blue

Gold

Platinum

Medium

Low

High

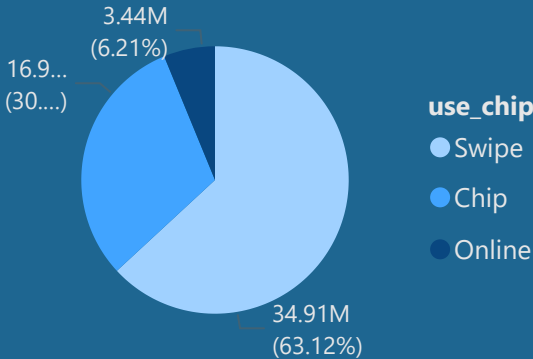
Week Date

All

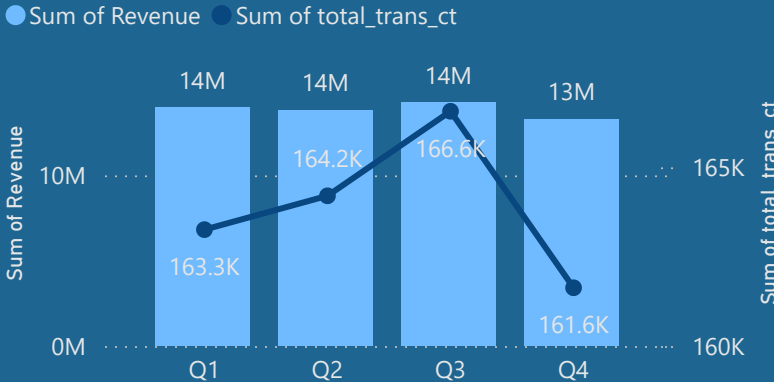
F

M

Revenue by Use

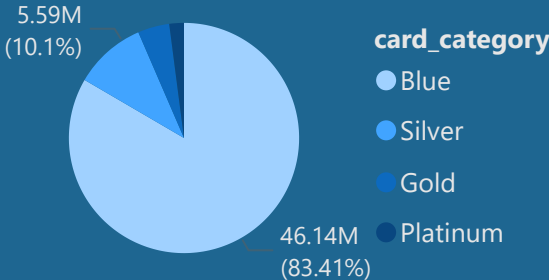


Revenue and Transactions by Quater




card_category	Sum of Revenue	Sum of total_trans_amt	Sum of interest_earned
Blue	46,139,397.74	36957875	6,495,887.74
Gold	2,454,072.16	2024078	373,784.16
Platinum	1,135,608.05	953314	161,629.05
Silver	5,586,332.28	4586746	812,081.28
Total	55,315,410.23	44522013	7,843,382.23

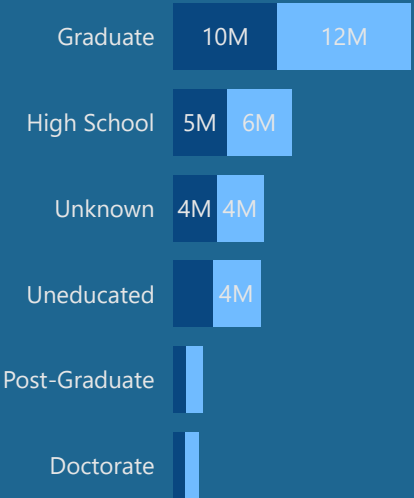
Revenue by Card Type



Revenue by Customer Job



Revenue by Education



Revenue by Expenditure

