

HR ANALYTICS DASHBOARD

Department

Human Resources

Research & Development

Sales

Attrition by Gender

Male

Female

140

79

Overall Employees

1470

Attrition

237

Attrition Rate

16.12%

Average Age

37

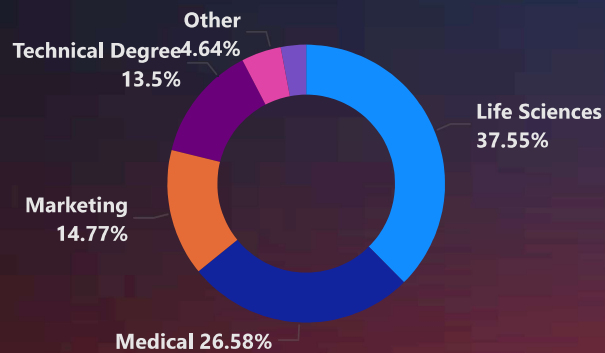
Average Salary

6.5K

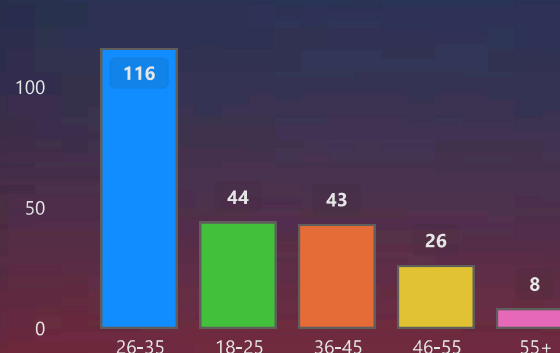
Average Years

7.0

Attrition by Education Field



Attrition by Different Age Groups

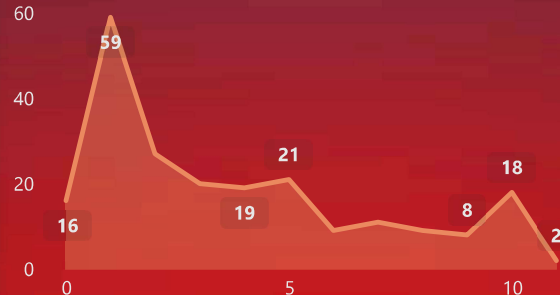


| JobRole | 1 | 2 | 3 | 4 | Total |
|---------------------------|-----|-----|-----|-----|-------|
| Healthcare Representative | 26 | 19 | 43 | 43 | 131 |
| Human Resources | 10 | 16 | 13 | 13 | 52 |
| Laboratory Technician | 56 | 48 | 75 | 80 | 259 |
| Manager | 21 | 21 | 27 | 33 | 102 |
| Manufacturing Director | 26 | 32 | 49 | 38 | 145 |
| Research Director | 15 | 16 | 27 | 22 | 80 |
| Research Scientist | 54 | 53 | 90 | 95 | 292 |
| Sales Executive | 69 | 54 | 91 | 112 | 326 |
| Sales Representative | 12 | 21 | 27 | 23 | 83 |
| Total | 289 | 280 | 442 | 459 | 1470 |

Attrition by Salary Slab



Attrition by Years At Company



Attrition by Job Role

