



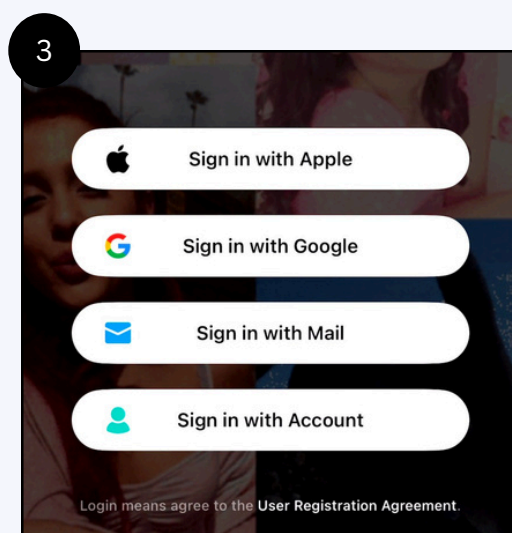
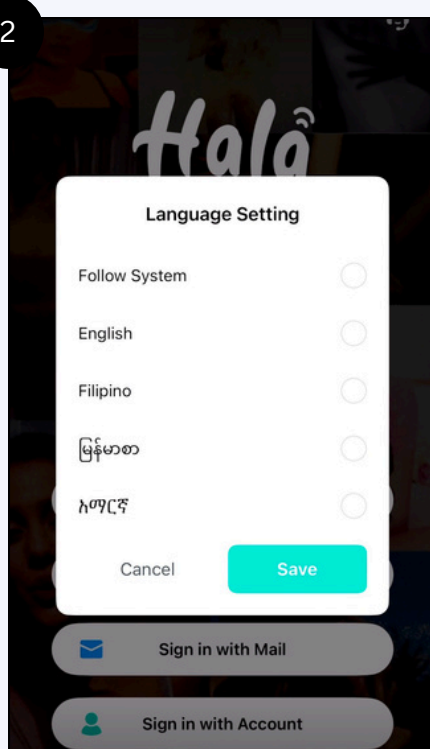
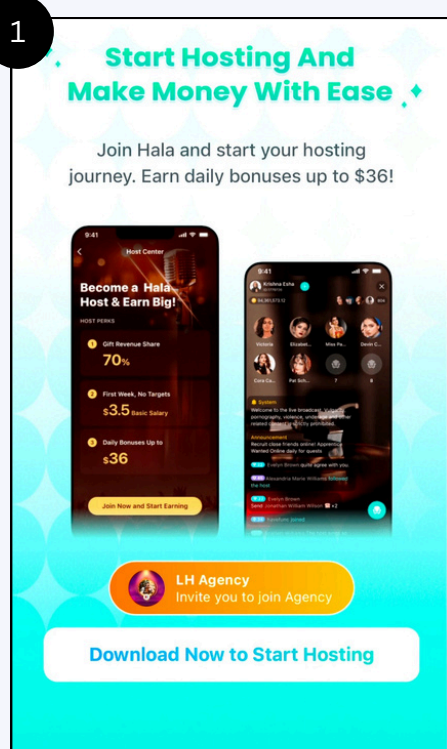
Hala Agency Policy

[Agency Registration Link](#)

Hala Agency Registration Process:

- **Download the App using this link.**
- Select your preferred language and save.
- Sign up with your preferred method, Email or Google Account.
- Set up your profile with your name, birth date, country, and gender.
- Fill out the agent info, your agency name, country, and WhatsApp number.
- A confirmation message will be sent to the app inbox.

You have successfully registered as Hala Agency.



[**Agency Registration Link**](#)

4


Sign in with Mail

██████████@gmail.com

7608 Resend in 35s

Login In

5



Nickname

1998-03-23

India

Gender

Gender cannot be changed after submission

Male Female

Invitation Code

Enter invitation code to get 1,000 Gcoin

Invitation Code(optional)

Save

6

Agency

Agent Info Description

Agency Name

himanshu op agency

Country

India

WhatsApp

+91

Historical Work Records (0/3)

+

+

+

Confirm

7

System Message

2026-01-23 09:50:26

WELCOME to Hala!

Dear User,

We are thrilled to have you join our family! Here, you can express yourself freely, make new friends, and share interests and joy with like-minded people. Whether you want to relax, show your talents, or find engaging conversations, our platform has everything you need.

Create or join a voice chat room and embark on a brand-new journey of voice communication!

We hope you have a wonderful time here!

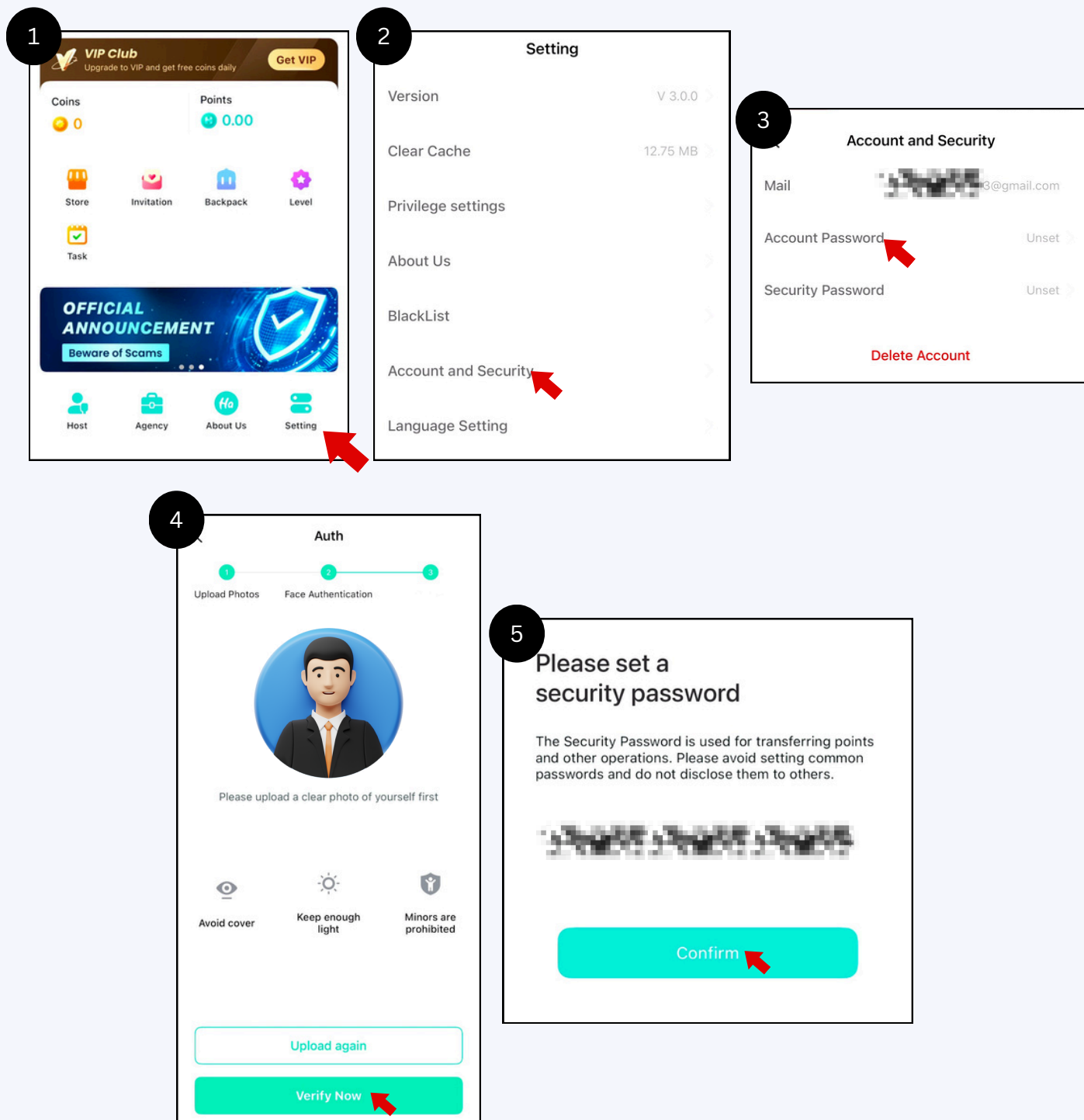
Best regards,
The Hala Team


Face Verification Process:

- Go to the profile section, then click **“Settings”**.
- Click on **“Account Manager”** and then **“Security Password”**.
- Click on **“Go Now”** to start the face verification.
- Allow all the permissions requested by the app.
- Upload your photo and then click on **“Start Authentication”**.

- Follow the on-screen instructions for face identification.
- Then, set a password for the app login.

Now you have completed the face verification.





Recharge & Withdrawal

- **Recharge:**

1 USD = 10,000 coins

- **Withdrawal:**

10,000 points = 1 USD

- **Gift Revenue Share:**

Hosts receive 70% of the gift value.

Example: If a gift is worth 10,000 coins, the host gets 7,000 points

1. Agency Commission

Agency Commission = Commission Rate * Total Gift Income of All Hosts (Platform rewards like rankings and tasks are not included.)

Agency Commission		
Level	Total Valid Income (Past 30 Days)	Commission Rate
D	0 - 2M	4%
C	2M - 10M	8%
B	10M - 50M	12%
A	50M - 150M	16%
S	150M+	20%
M= million, 10,000 points =1 USD		

Important Notes:

1. Total Valid Income = Your agency income + Each tier of your sub-agencies' income
2. Agency commission is added in real time when a host receives a gift.
3. The minimum withdrawal amount is 10 USD, and withdrawals must be in multiples of 10 USD (like 10, 20, 30, 40, etc.).

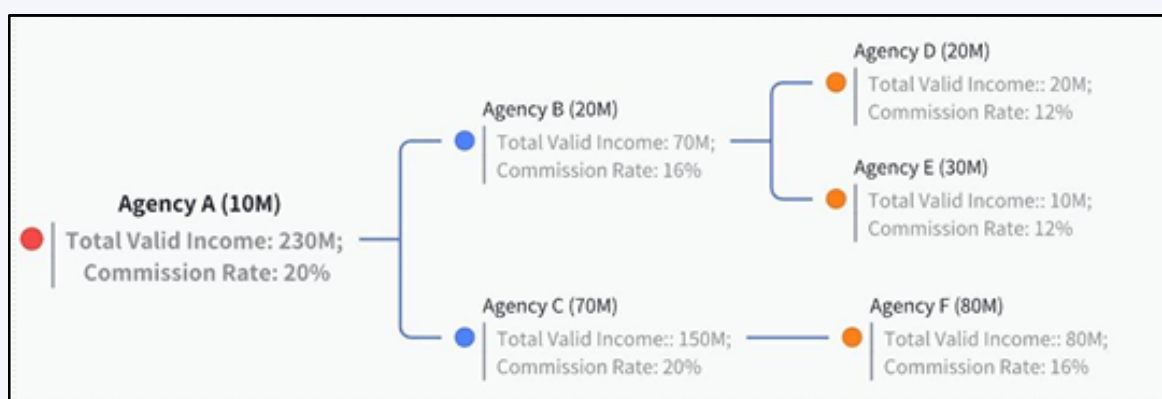
2. Sub-Agency Commission

The main agency can earn commission from its sub-agencies (T1, T2, T3, etc.).

The maximum commission rate from sub-agencies is 16%.

For Example:

- Agency A invites Agency B and C
- Agency B invites Agency D and E
- Agency C invites Agency F



(Note: figures in brackets represent the income of hosts under each agency)

The main agency earns the **difference between its commission rate and the sub-agency's rate**, multiplied by the sub-agency's total income.

Examples:

Agency A's total valid income = A + B + C + D + E + F =
10M + 20M + 70M + 20M + 30M + 80M = 230M

Agency A's commission rate = 20%



Agency B's total valid income = B + D + E = 20M + 20M + 30M = 70M

Agency B's commission rate = 16%

Agency C's Total valid income = C + F = 70M + 80M = 150M

Agency C's commission rate = 20%

Agency D's Total valid income = 20M

Agency D's commission rate = 12%

Agency E's total valid income = 30M

Agency E's commission rate = 12%

Agency F's total valid income = 80M

Agency F's commission rate = 16%

Sub-agency Commission = (Main agency commission rate - Sub-agency commission rate) * Total Valid Income of the sub-agency

- **Agency A from Agency B:**

$$(20\% - 16\%) \times (20M + 20M + 30M) = 2.8M = \$280$$

- **Agency A from Agency C:**

$$(20\% - 20\%) \times (70M + 80M) = 0$$

- **Agency B from Agency D:**

$$(16\% - 12\%) \times 20M = 0.8M$$

- **Agency B from Agency E:**

$(16\% - 12\%) \times 30M = 1.2M$

Total = **2M = \$200**

- **Agency C from Agency F:**

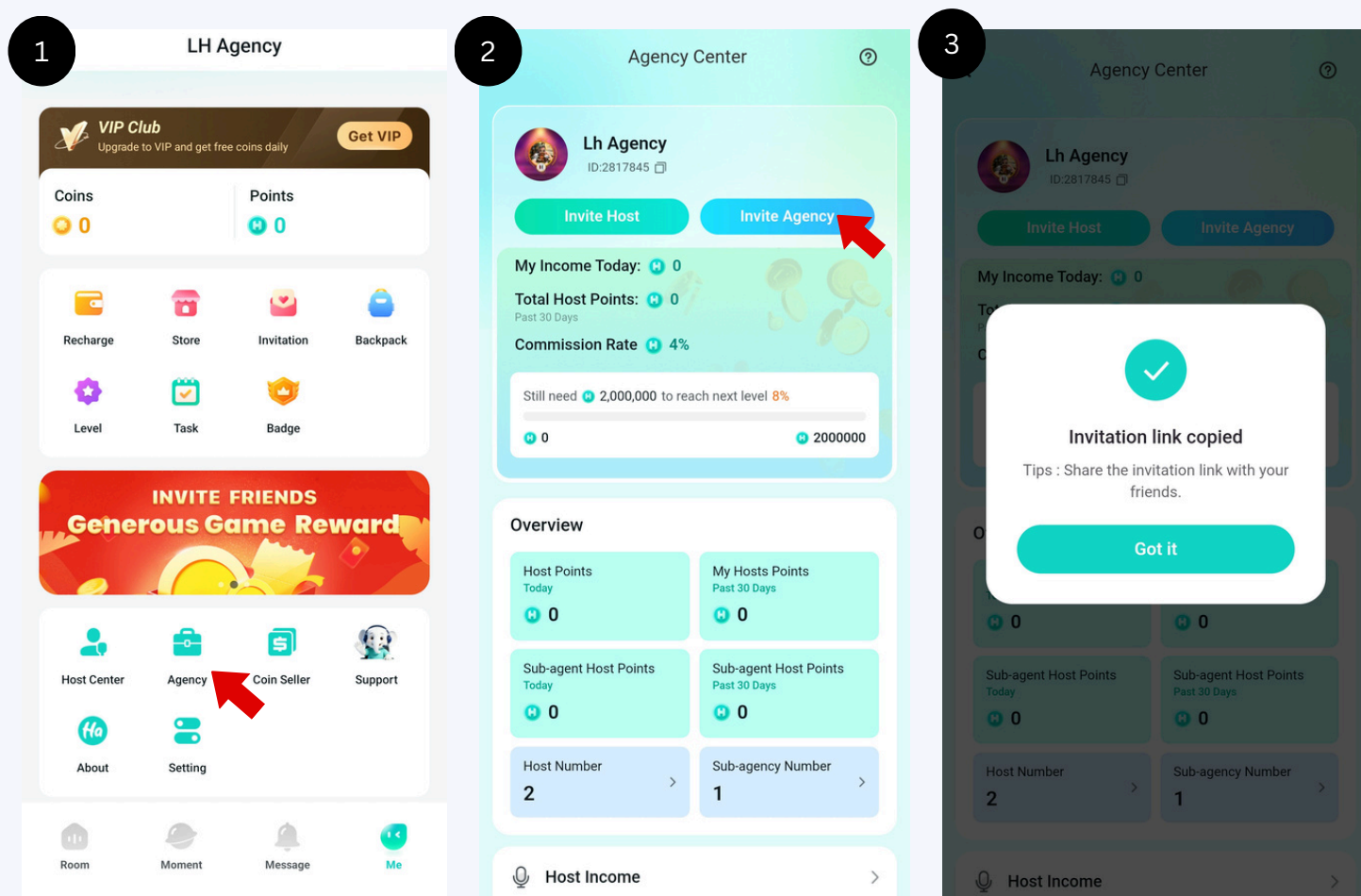
$(20\% - 16\%) \times 80M = 3.2M = \320

Since Agencies D, E, and F have no sub-agency, they cannot earn sub-agency commissions.

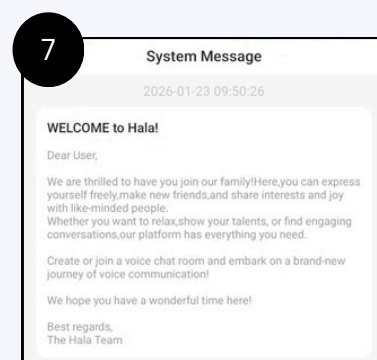
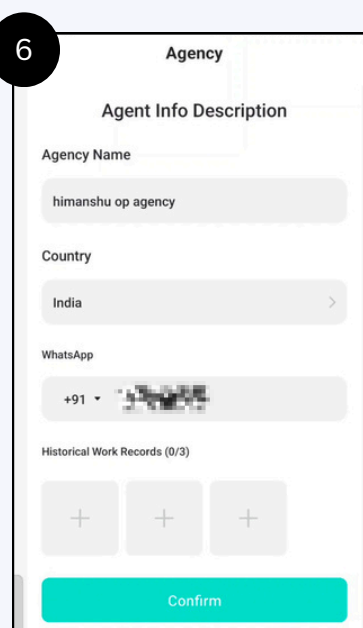
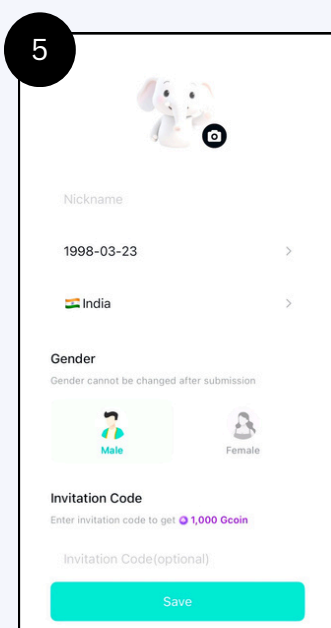
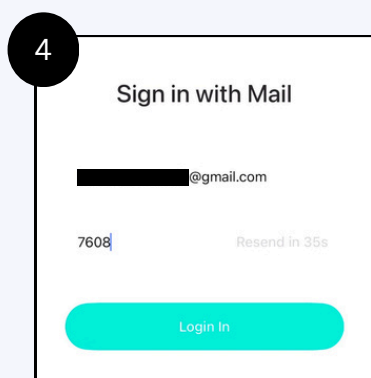
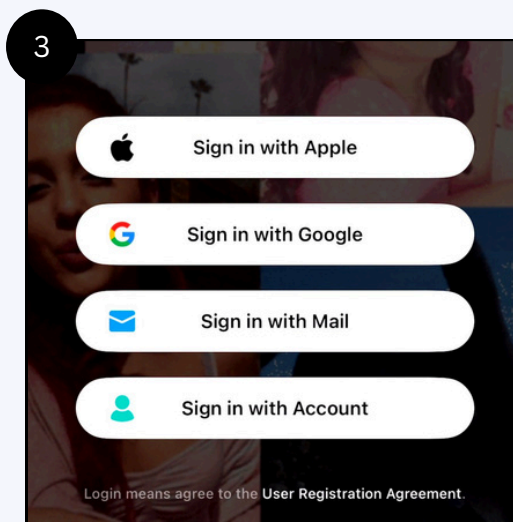
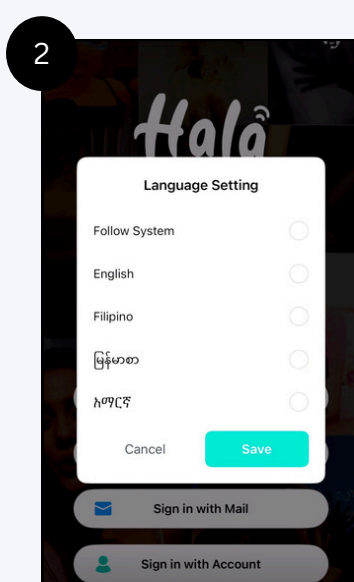
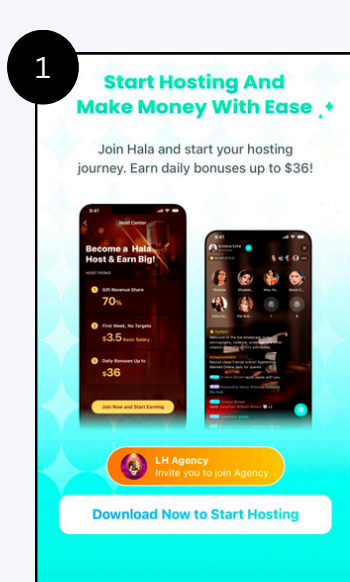
How to invite Sub-agents and Hosts:

How to invite a Sub-agent:

- Go to your profile section and click on “**Agency**”.
- Click on “**Invite Agent**”, copy the invitation link, and share it with the invitee.

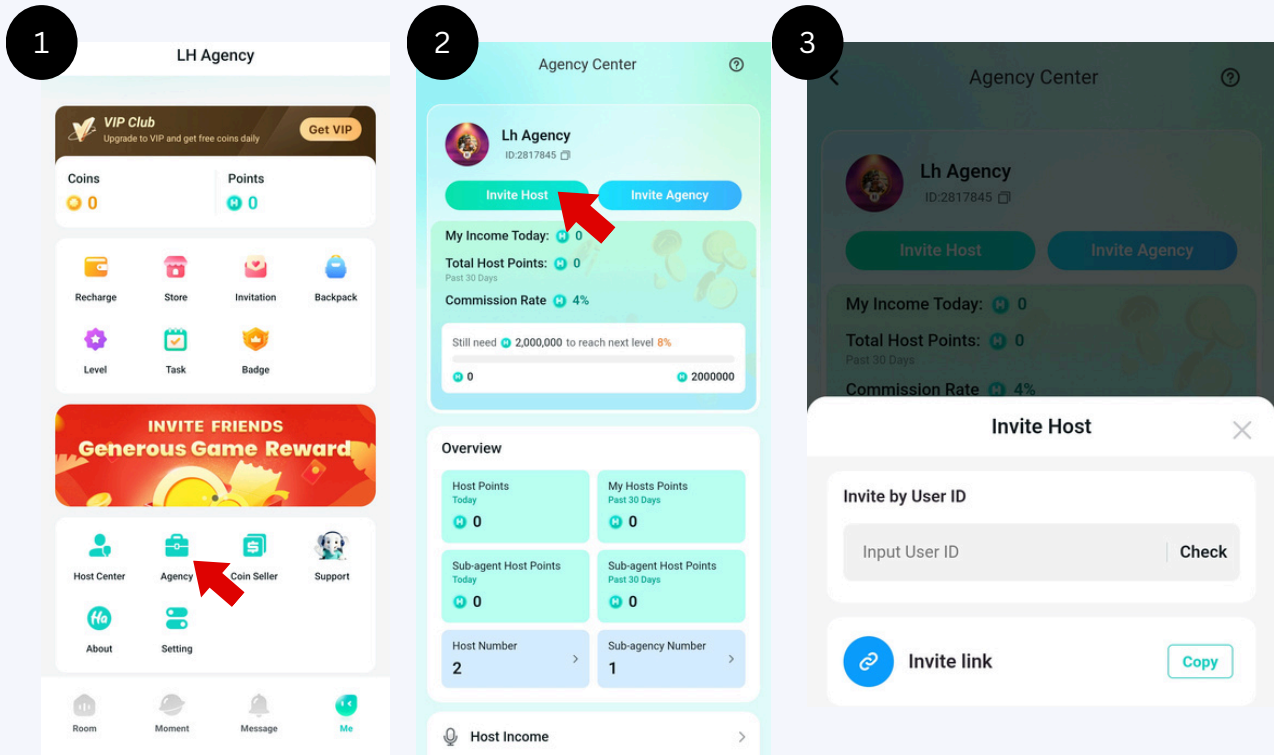


- The Agent will download the App using the sent link.
- Select your preferred language and sign up with your preferred method.
- Set up your profile with your name, birth date, country, and gender.
- Fill out the agent info, your agency name, country, and WhatsApp number.
- A confirmation message will be sent to the app inbox.

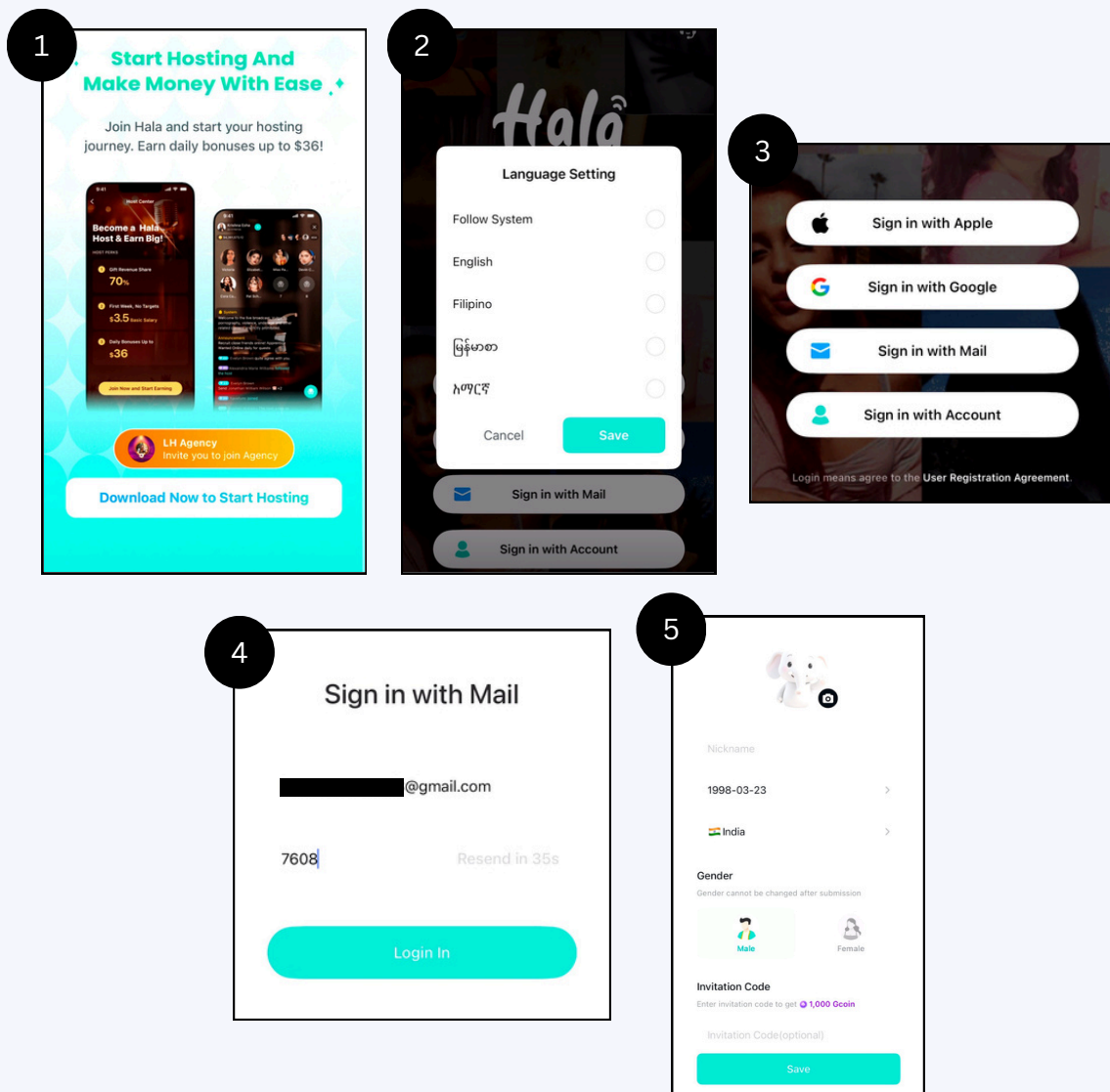


How to invite a host:

- Go to your profile section and click on **“Agency”**.
- Click on **“Invite Host”**, copy the invitation link, and share it with the inviting host.

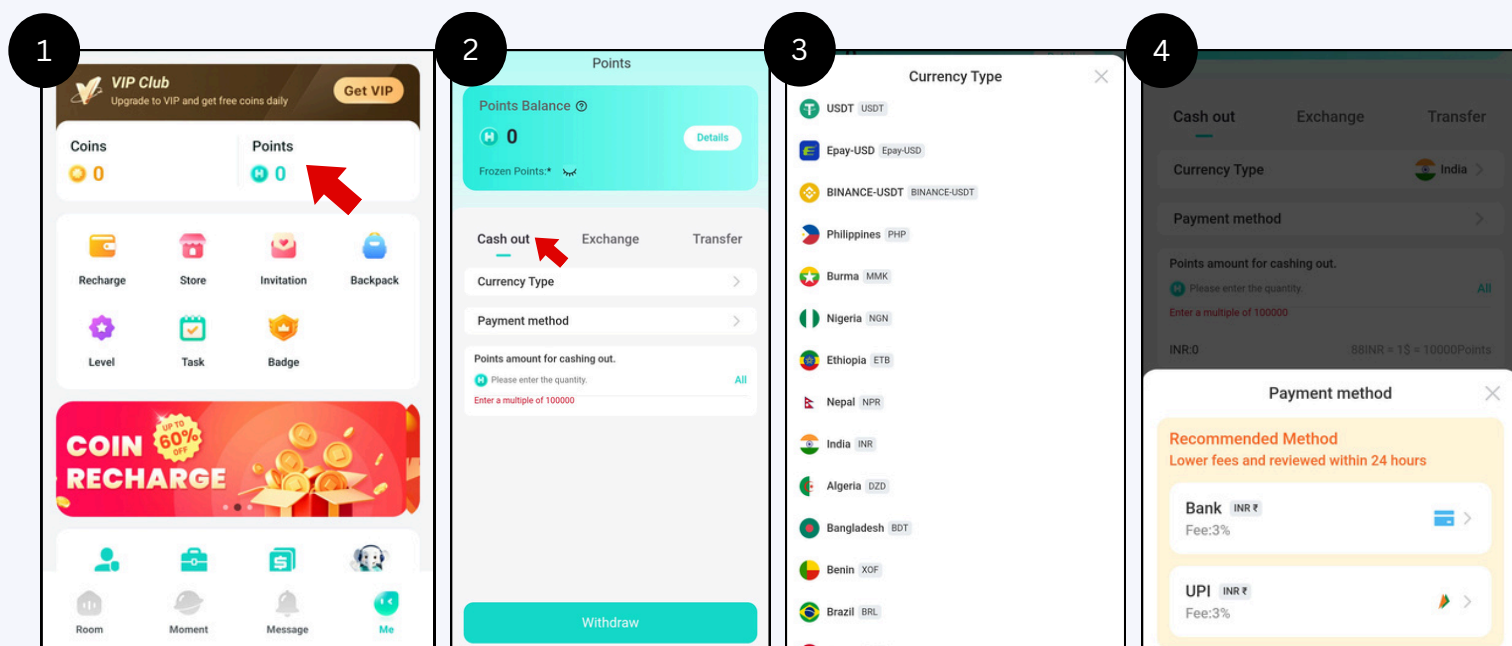


- The host will download the App using the sent link.
- Select your preferred language and save.
- Sign up with your preferred method, Email or Google account.
- Enter your email and click “Get code”.
- Enter the verification code received in your email account and log in.
- Set your profile details, your nickname, birth date, country and gender.



Withdrawal Process:

- Go to the profile section and click on “Points”.
- In the “Cash out” option, select your preferred currency type and payment method.
- Enter the amount and click “withdraw”.



3. Agency Rules

- Agents must **not spam** hosts or users with “join agency” invitations.
- Agents must **not recruit hosts** who already belong to another agency.
- Promoting **third-party platforms is not allowed**.
- Agents should maintain **good relationships** with hosts and encourage them to stream regularly.
- **Fraud is strictly prohibited**. Any violation will result in **permanent account suspension**.

4. Changing an Agency

- If an agency does not respond to a leave request within **7 days**, the host will automatically leave.
- Hosts who joined an agency **less than one day ago** can leave immediately after their first request.

- After submitting a leave request, the host cannot submit another request for 30 days, whether approved or not.
- Even after rejecting a request, the agency can still approve it within 14 days.

HAVE ANY QUERY?
FEEL FREE TO ASK QUESTIONS



livehostsearch@gmail.com



www.lhtalentagency.com



+91 70653 84660