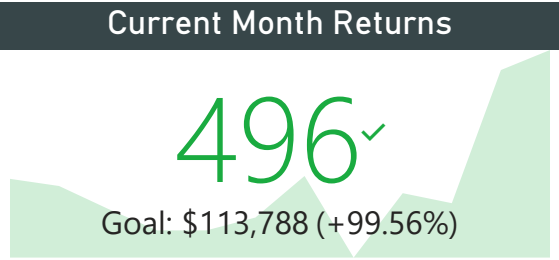
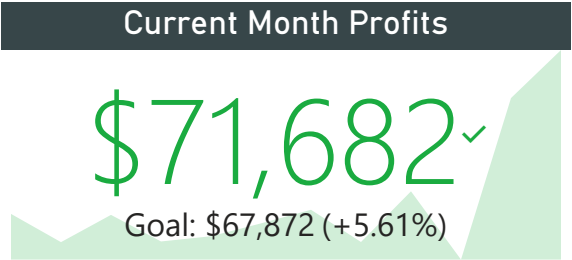
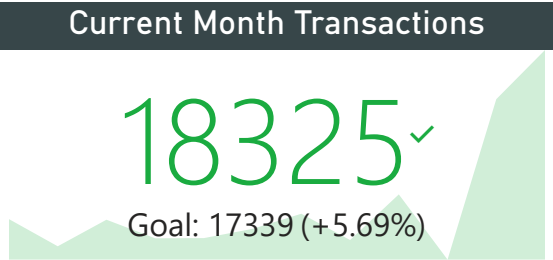


MAVEN MARKET



Product Brand	Total Transactions	Total Profit	Profit Margin	Return Rate
Hermanos	5342	\$21,753	58.64%	0.95%
Ebony	5238	\$20,354	59.81%	0.96%
Tell Tale	5112	\$19,982	58.05%	0.99%
Tri-State	5099	\$19,980	58.91%	1.10%
High Top	4940	\$19,810	60.42%	1.01%
Nationeel	4408	\$18,617	60.44%	1.18%
Best Choice	4218	\$18,355	60.64%	0.81%
Horatio	4195	\$17,737	58.42%	1.26%
Fort West	4108	\$15,834	59.80%	0.97%
Fast	4097	\$16,469	61.03%	1.07%
Sunset	3953	\$14,018	60.45%	1.03%
Carrington	3891	\$14,883	59.52%	0.78%
Red Wing	3870	\$15,870	59.36%	1.06%
Big Time	3816	\$15,560	60.20%	1.05%
Cormorant	3744	\$15,749	61.60%	0.87%
Imagine	3634	\$15,102	61.40%	1.06%
Super	3618	\$13,868	60.59%	0.96%
Denny	3584	\$16,015	58.02%	0.99%
Total	113668	\$449,627	59.94%	1.00%

- Select all
- Canada
- Mexico
- USA

