

# Road Accident Analysis

Total Accidents

12K

Total Casualties

19K

Numbers of Vehicles

24K

Average Severity

3

## Days

- ☐ Monday
- ☐ Tuesday
- ☐ Wednesday
- ☐ Thursday
- ☐ Friday
- ☐ Saturday
- ☐ Sunday

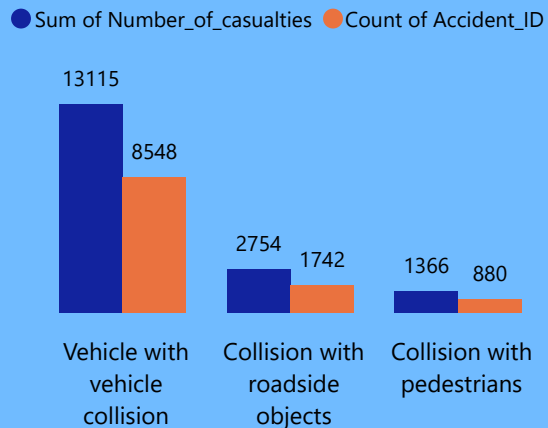
## Gender

- ☐ Female
- ☐ Male
- ☐ Unknown

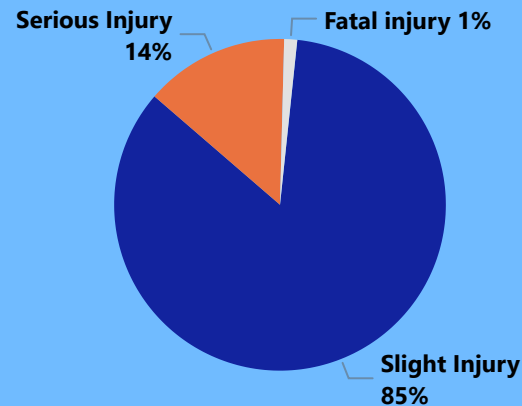
## Light Condition

- ☐ Daylight
- ☐ Low lights
- ☐ No lights

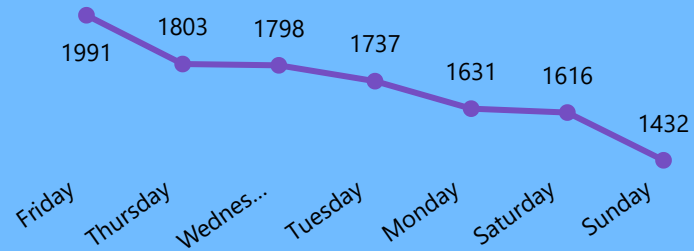
Number of casualties and Total Accidents by Type of collision



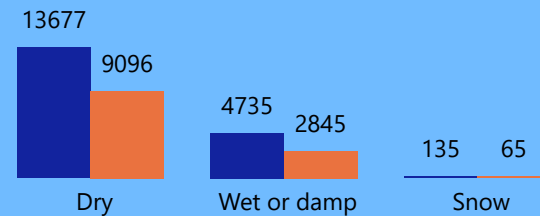
Total Accidents by Accident severity



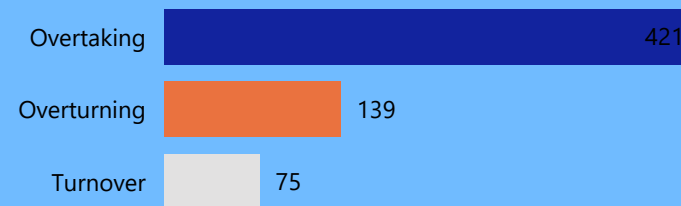
Total Accidents by Days



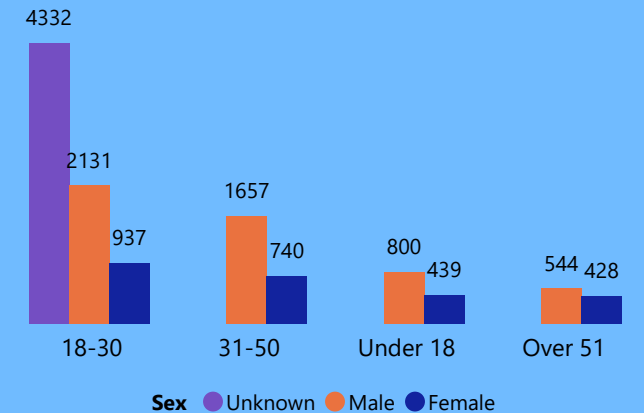
Total Accidents and Number of casualties by Road\_Condition



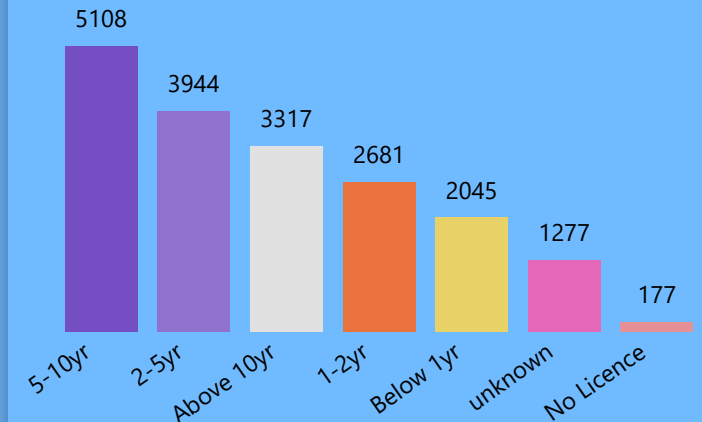
Total Accidents by Cause of accident



Total Accidents by Age of casualty and Sex of casualty



Number of casualties by Driving experience



# Road Accident Analysis

Total Accidents

12K

Total Casualties

19K

Numbers of Vehicles

24K

Average Severity

3

## Days

- ☐ Monday
- ☐ Tuesday
- ☐ Wednesday
- ☐ Thursday
- ☐ Friday
- ☐ Saturday
- ☐ Sunday

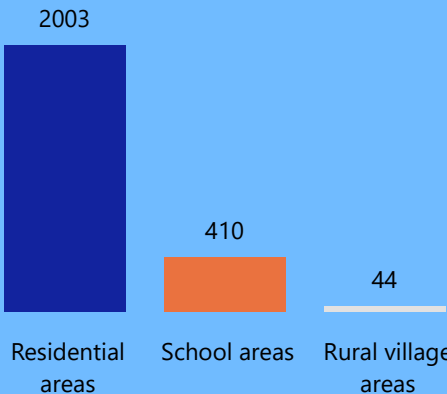
## Gender

- ☐ Female
- ☐ Male
- ☐ Unknown

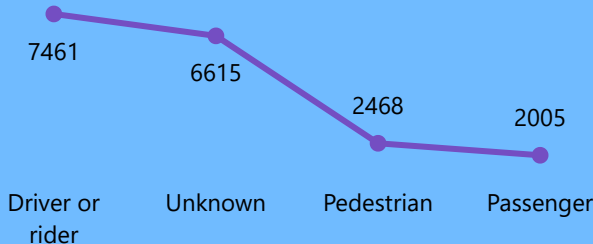
## Light Condition

- ☐ Daylight
- ☐ Low lights
- ☐ No lights

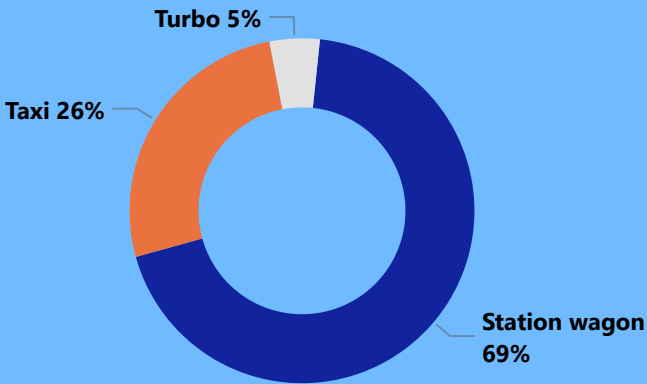
Total Accidents by Area of accidents occurred



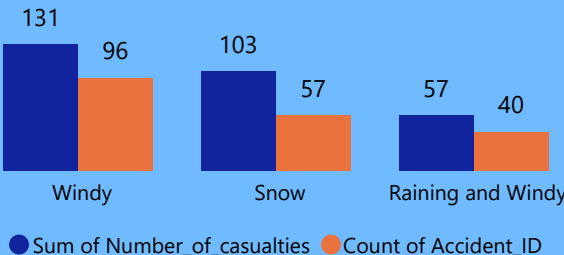
Number of casualties by Casualty class



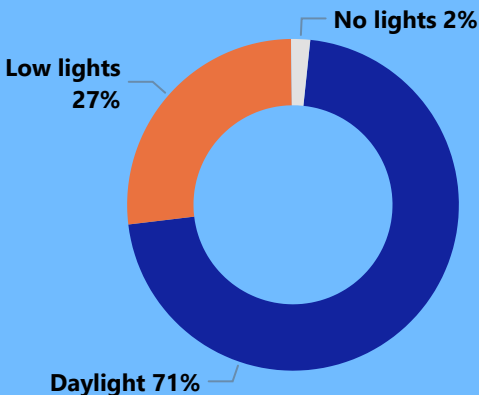
Total Accidents by Type of vehicles




Total Accidents and Number of casualties by Weather conditions



Total Accidents by Light conditions



Total Accidents by Defect in vehicles



Number of casualties and Total Accidents by Types of Junction

