


Analyzing Car sales in Norway



Units Sold

1347K

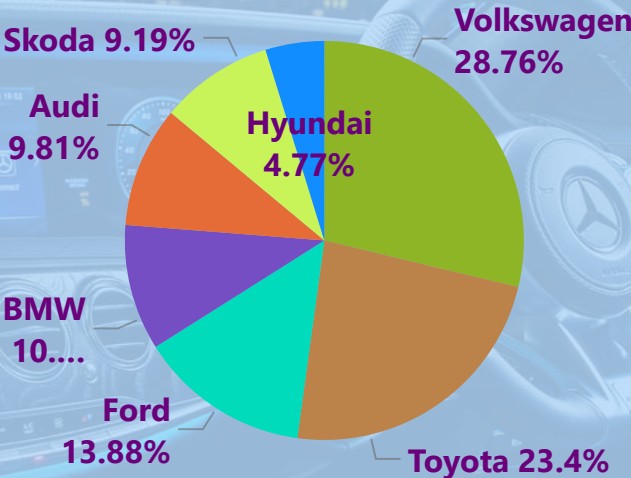
Total Revenue

1201M

Variants

146

Market Share




Cars

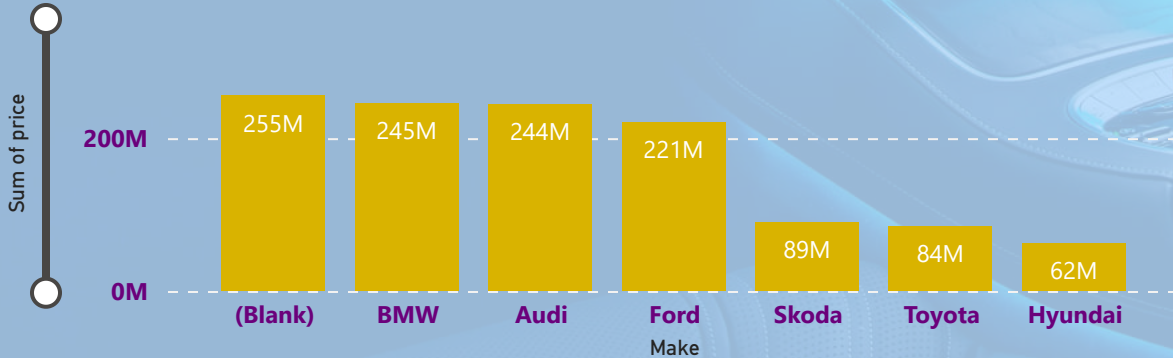
Image



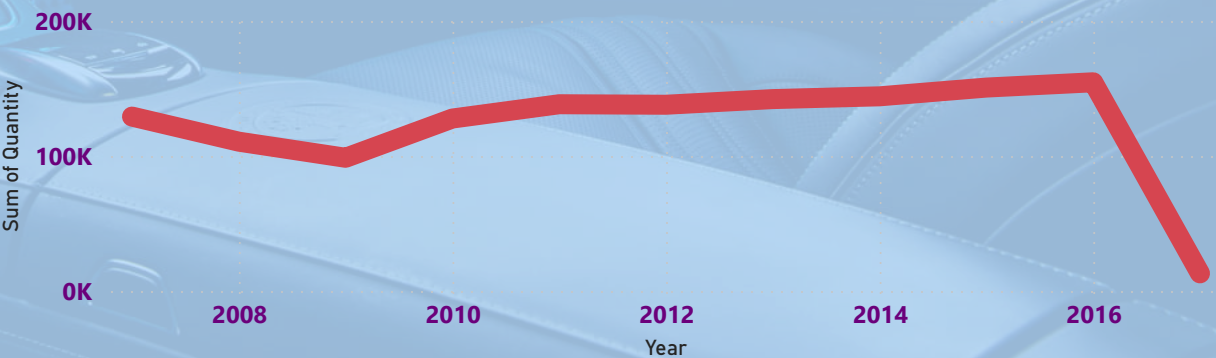
Top 5 Model by Revenue



Brand Market Value



Sales Trend



- . Display the units sold for each car brand.
- . How much revenue was generated for each car model?
- . Can you display no of variants available for each car model?
- . What is the market value for each car brand? Show with the help of BAR chart.
- . Display top 5 models(variants) for each brand based on revenue generated.
- . Show the market share percentage of brands.
- . Show the trend of sales over time for each car model.