

DATABASE SYSTEMS AND WEB

PROJECT



Topic - XOXOS

SUBMITTED BY-

21103020 - Neha Mittal
21103007 - Shaily Sharma
21103004 - Harsh Sharma
21103013 - Harshit Singh

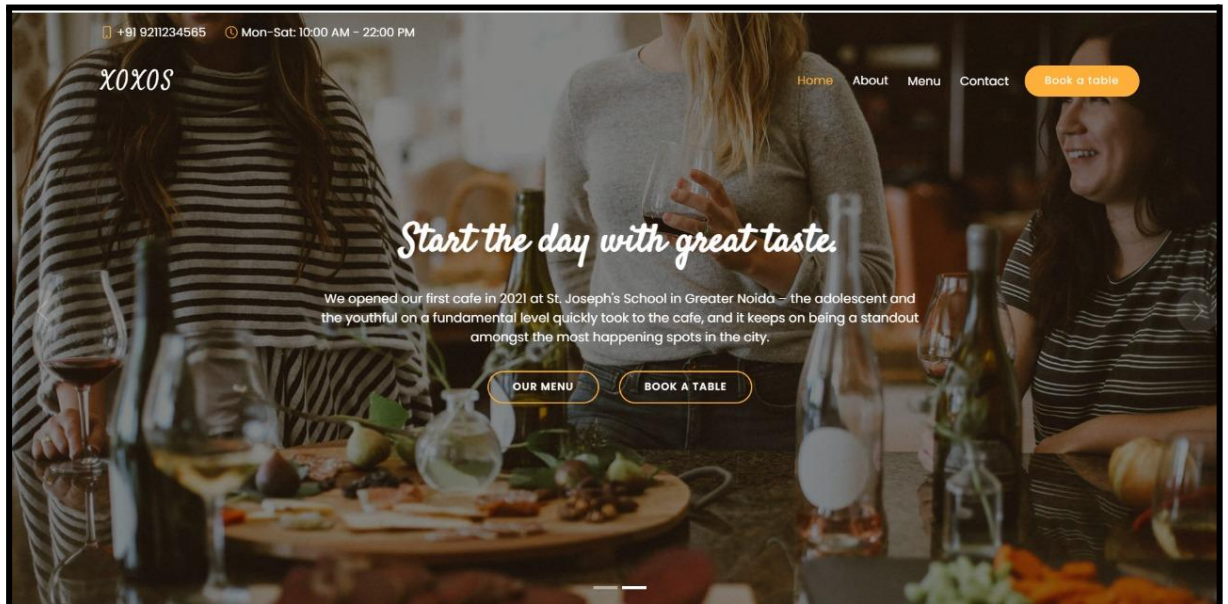
SUBMITTED TO-

MR. ANKIT VIDYARTHI

Date of submission - 3rd December , 2022

MODULES-

1. WEBSITE :-



^homepage of the website

BOOKING -

The image displays the 'Book a Table' form on the XOXOS website. The form is titled 'Book a Table' and includes the instruction 'Reserve a table at our cafe for to get a premium service.' It contains several input fields: a name field with 'neha jain', an email field with 'neha803@gmail.com', a phone number field with '8171794342', a date field with '12-12-2022', a time field with '12:30', and a table count field with '5'. There is also a larger text area labeled 'Message'. A 'Book Table' button is located at the bottom of the form. The website's navigation bar is visible at the top, and a 'Contact Us' link is at the bottom right.

^when a user books a table they will be automatically registered as a user and their name will be inserted in the user table in the database

MENU-

XOXOS

[Home](#) [About](#) [Menu](#) [Contact](#) [Book a table](#)

Check our tasty Menu

Chaat & Snacks

S.NO. #	DISH	Price
1	Bhelpuri	300
2	Aloo Chaat	400
3	Momos	50
4	Raj Kachori	50

Chinese

S.NO. #	DISH	Price
1	Fried rice	900
2	Dumplings	600
3	Dim Sum	900
4	Chow mein	30

Desserts

S.NO. #	DISH	Price
1	Pistachio firni	800
2	Lemon Tart	600
3	Almond malai kulfi	800
4	custard	500
5	Cookies	600
6	Gulab Jamun	20

Italian

S.NO. #	DISH	Price
1	Risotto	800
2	Pizza	500

North Indian

S.NO. #	DISH	Price
1	dal tadka	1000


^This displays menu in which each category is displayed with its respective dishes.


CONTACT US -


XOXOS


HomeAboutMenuContactBook a table

Contact Us

Location:
Sector-62
Noida, 201309

Open Hours:
Monday-Saturday:
10:00 AM - 22:00 PM

Email:
info@example.com
contact@example.com

Call:
+91 9211234565
+91 9211234565


NEHA

neha803@gmail.com

Subject

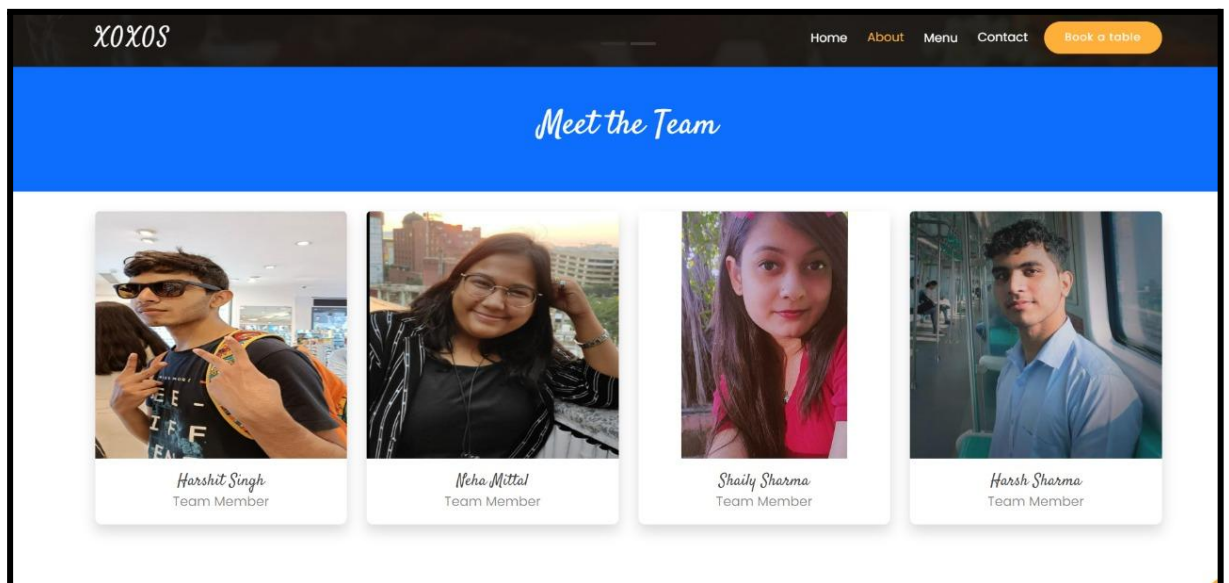
Message

Send Message



^when a user fill information of contact us and submit , it will redirect the user to a mail with details already filled in

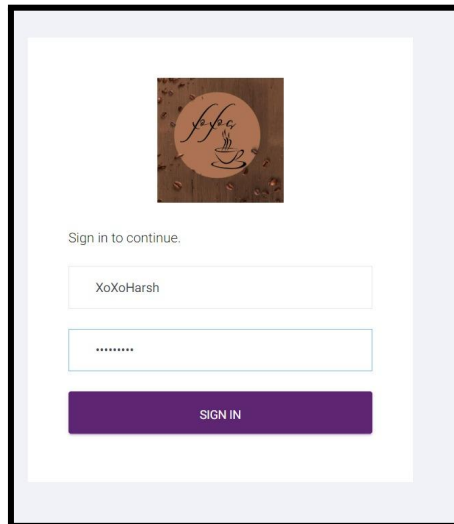
ABOUT US-



^Photos of our team members and their respective name

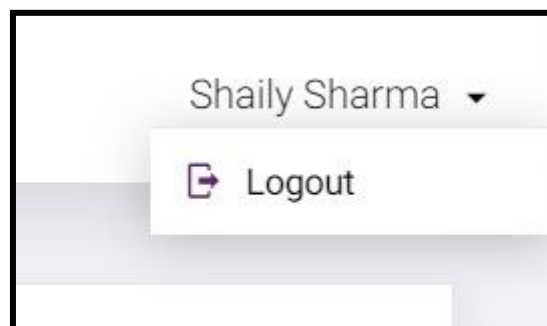
2. ADMIN :-

REGISTER/LOGIN -



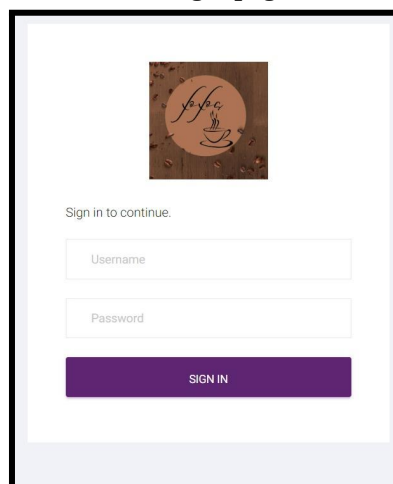
A login form with a coffee shop logo at the top. The logo is a brown circle with a white coffee cup and the word 'Coffee' in a script font. Below the logo, the text 'Sign in to continue.' is displayed. There are two input fields: the first contains the text 'XoXoHarsh' and the second contains a series of dots representing a password. A purple button labeled 'SIGN IN' is at the bottom.

LOGOUT-



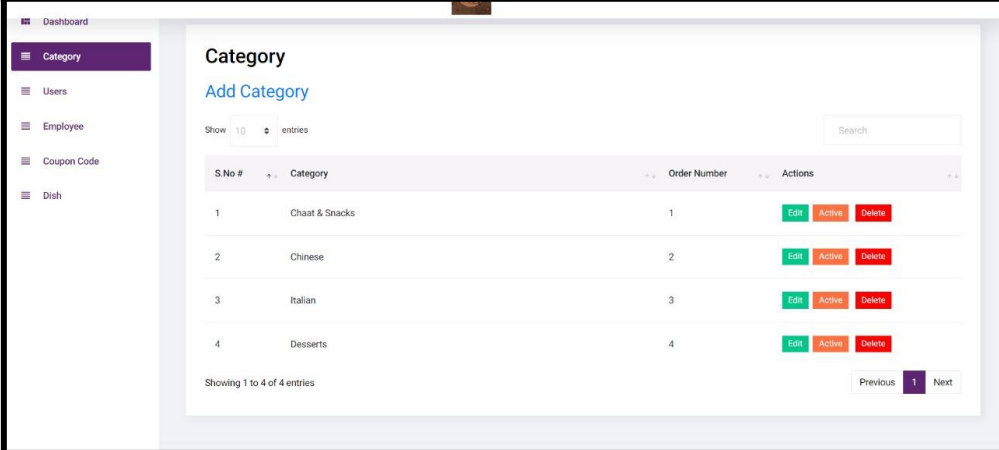
A dropdown menu for a user named 'Shaily Sharma'. The menu is open, showing a 'Logout' option with a purple icon of a person walking out of a door.

^After we logout , we are redirected to the login page where a user can enter his/her details.



A login form with a coffee shop logo at the top. The logo is a brown circle with a white coffee cup and the word 'Coffee' in a script font. Below the logo, the text 'Sign in to continue.' is displayed. There are two input fields: the first is labeled 'Username' and the second is labeled 'Password'. A purple button labeled 'SIGN IN' is at the bottom.

CATEGORY -



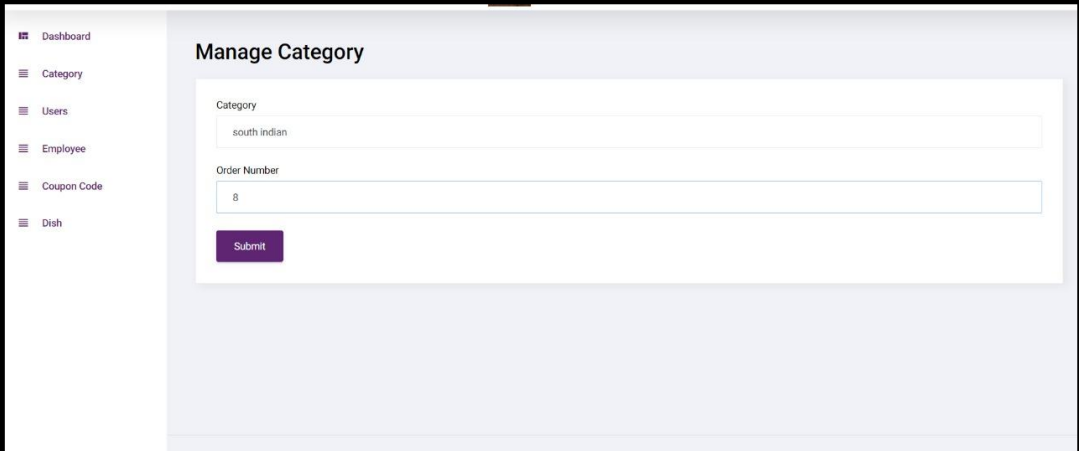
The screenshot shows a web application interface for managing categories. On the left is a sidebar with a menu containing 'Dashboard', 'Category', 'Users', 'Employee', 'Coupon Code', and 'Dish'. The 'Category' menu item is highlighted. The main content area is titled 'Category' and includes a link 'Add Category'. Below this is a 'Show 10 entries' dropdown and a search bar. A table displays the following data:

S.No #	Category	Order Number	Actions
1	Chaata & Snacks	1	Edit Active Delete
2	Chinese	2	Edit Active Delete
3	Italian	3	Edit Active Delete
4	Desserts	4	Edit Active Delete

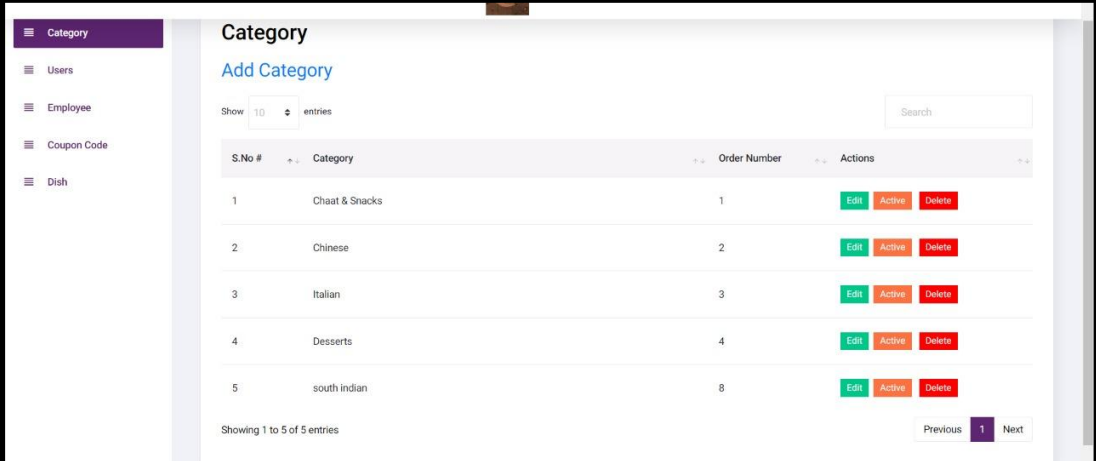
At the bottom of the table, it says 'Showing 1 to 4 of 4 entries' and there are 'Previous', '1', and 'Next' pagination links.

1. **Add Category -**

We have added a category called south indian with the order number 8 and we can perform multiple actions on it like edit active and delete.



The screenshot shows the 'Manage Category' form. It has two input fields: 'Category' with the value 'south indian' and 'Order Number' with the value '8'. Below these fields is a purple 'Submit' button.



The screenshot shows the same web application interface as before, but now with 5 entries in the table. The 'Category' menu item is still highlighted. The table data is as follows:

S.No #	Category	Order Number	Actions
1	Chaata & Snacks	1	Edit Active Delete
2	Chinese	2	Edit Active Delete
3	Italian	3	Edit Active Delete
4	Desserts	4	Edit Active Delete
5	south indian	8	Edit Active Delete

At the bottom of the table, it says 'Showing 1 to 5 of 5 entries' and there are 'Previous', '1', and 'Next' pagination links.

2. **Edit -**

This action is used to edit or manage the category , using this functionality we can change the name of the category or the order number or both.

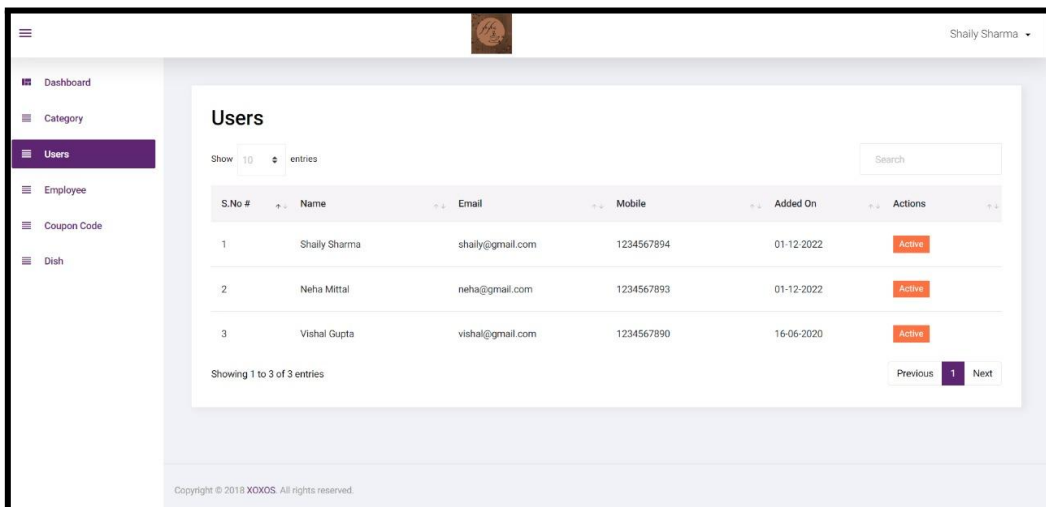
3. **Active -**

Active functionality is used to either activate or deactivate the category. For example we can deactivate cold beverages during the winters and activate it during the summers.

4. **Delete -**

Delete functionality is used to delete the category from the category and after we delete a category , it will not be displayed in the category.

USER -



S.No #	Name	Email	Mobile	Added On	Actions
1	Shaily Sharma	shaily@gmail.com	1234567894	01-12-2022	Active
2	Neha Mittal	neha@gmail.com	1234567893	01-12-2022	Active
3	Vishal Gupta	vishal@gmail.com	1234567890	16-06-2020	Active

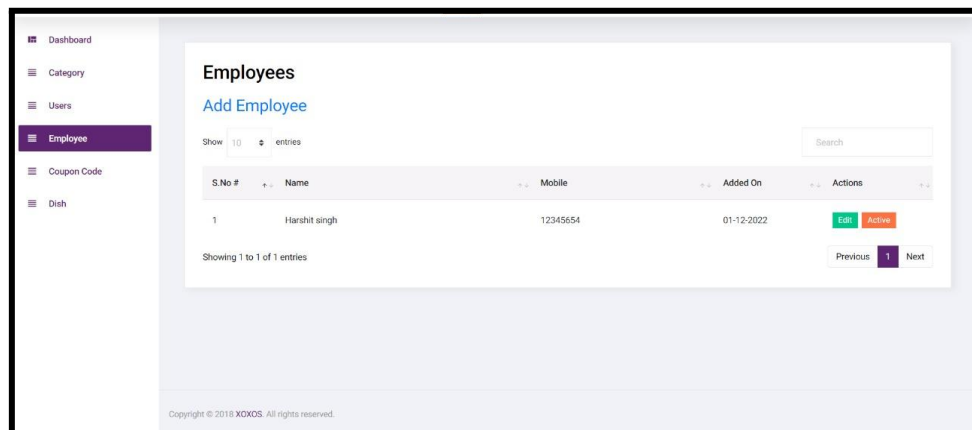
Showing 1 to 3 of 3 entries

Previous 1 Next

Copyright © 2018 XXXOS. All rights reserved.

This functionality shows all the details of the users such as name , email , mobile number and the date on which the user was added. We can also activate or deactivate the user as per our convenience , we have also used a drop down to show how many entries we want to display.

EMPLOYEE -



1. ADD EMPLOYEE -

The 'Manage Employee' form contains the following fields and controls:

- Name:** A text input field containing 'shaily sharma'.
- Mobile:** A text input field containing '9359395770'.
- Password:** A text input field containing 'shaily3456'.
- Submit:** A purple button to submit the form.

The footer of the page reads 'Copyright © 2018 XOXOS. All rights reserved.'

The screenshot shows the 'Employees' management page with a table containing three entries. The table has columns for S.No #, Name, Mobile, Added On, and Actions. The data is as follows:

S.No #	Name	Mobile	Added On	Actions
1	shaily sharma	9359395770	02-12-2022	Edit Active
2	Neha Mittal	7037395770	02-12-2022	Edit Active
3	Harshit singh	12345654	01-12-2022	Edit Active

Below the table, it says 'Showing 1 to 3 of 3 entries'. At the bottom right of the table area are 'Previous', '1', and 'Next' navigation links. The page also includes a sidebar with a menu and a footer with the text 'Copyright © 2018 XOXOS. All rights reserved.'

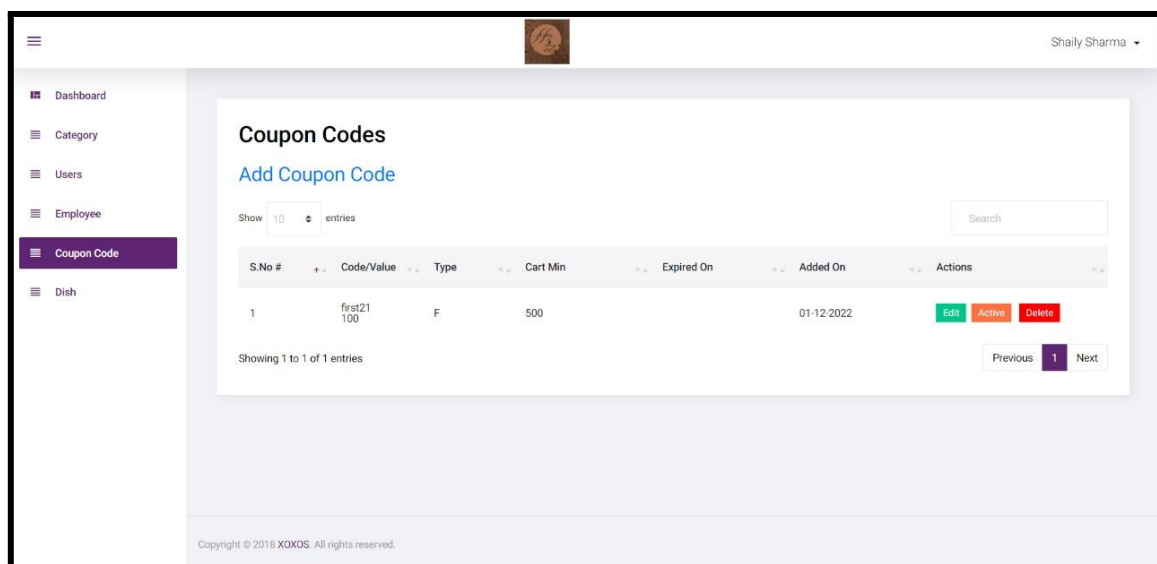
2. EDIT EMPLOYEE

This functionality is used to edit the information of an employee such as name , mobile number and date on which employee was added.

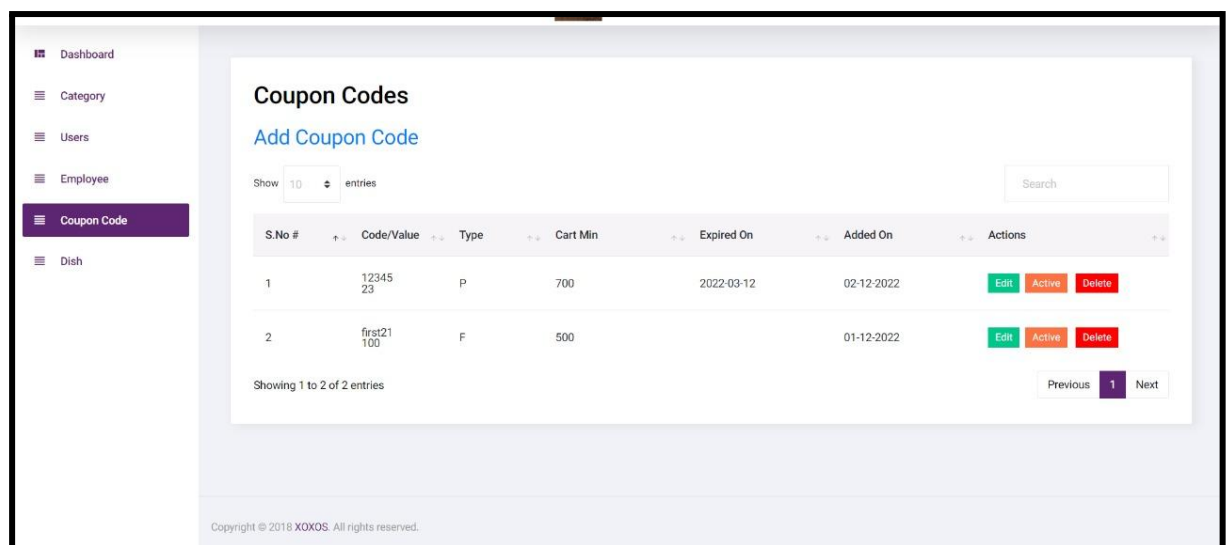
3. ACTIVATE OR DEACTIVATE AN EMPLOYEE

It is used when an employee leaves or join the cafe temporarily we can use this functionality to enter or remove the database.

COUPON CODE -



1. ADD COUPON CODE



2. EDIT COUPON CODE

Manage Coupon Code

Coupon Code

first21

Coupon Type

Fixed

Coupon Value

100

Cart Min Value

500

Expired On

12-10-2023

Submit

Coupon Codes

[Add Coupon Code](#)

Show 10 entries

Search

S.No #	Code/Value	Type	Cart Min	Expired On	Added On	Actions
1	1234523	P	700	2022-03-12	02-12-2022	Edit Active Delete
2	first21100	F	500	2023-10-12	01-12-2022	Edit Active Delete

Showing 1 to 2 of 2 entries

Previous 1 Next

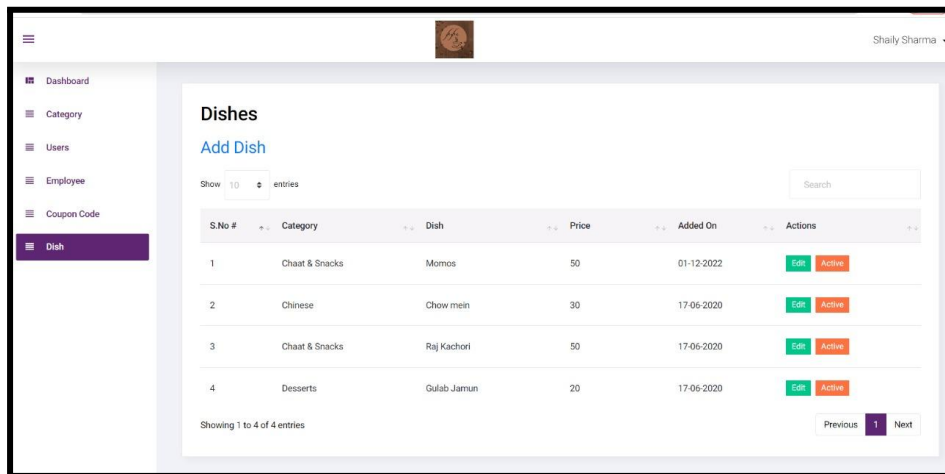
3. ACTIVE COUPON CODE

To activate or deactivate a coupon , each coupon has an expiry date and we can deactivate a coupon after it has expired.

4. DELETE COUPON CODE

To delete a coupon

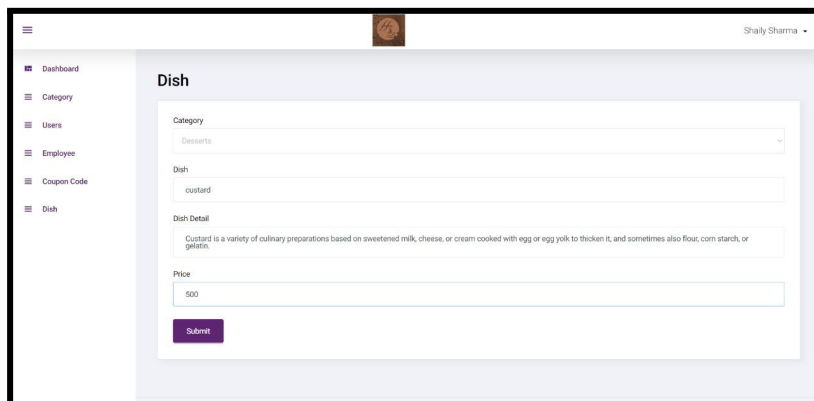
DISH-



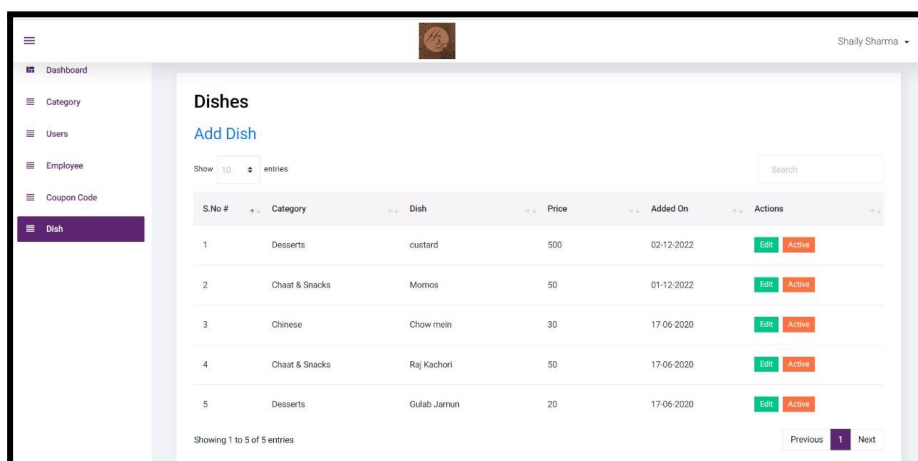
The screenshot shows a web application interface for managing dishes. On the left is a sidebar with a menu containing 'Dashboard', 'Category', 'Users', 'Employee', 'Coupon Code', and 'Dish'. The 'Dish' menu item is highlighted. The main content area is titled 'Dishes' and includes an 'Add Dish' link. Below this is a search bar and a 'Show 10 entries' dropdown. A table lists the dishes with columns for S.No #, Category, Dish, Price, Added On, and Actions. The table contains 4 entries. At the bottom, it says 'Showing 1 to 4 of 4 entries' and has 'Previous', '1', and 'Next' pagination links.

S.No #	Category	Dish	Price	Added On	Actions
1	Chaat & Snacks	Momos	50	01-12-2022	Edit Active
2	Chinese	Chow mein	30	17-06-2020	Edit Active
3	Chaat & Snacks	Raj Kachori	50	17-06-2020	Edit Active
4	Desserts	Gulab Jamun	20	17-06-2020	Edit Active

1. ADD DISH



The screenshot shows the 'Add Dish' form. It has a sidebar with the 'Dish' menu item highlighted. The form is titled 'Dish' and contains the following fields: 'Category' (a dropdown menu with 'Desserts' selected), 'Dish' (a text input field with 'custard' entered), 'Dish Detail' (a text area with placeholder text: 'Custard is a variety of culinary preparations based on sweetened milk, cheese, or cream cooked with egg or egg yolk to thicken it, and sometimes also flour, corn starch, or gelatin.'), and 'Price' (a text input field with '500' entered). There is a 'Submit' button at the bottom.



The screenshot shows the 'Dishes' management page after adding a new dish. The table now contains 5 entries. The new dish, 'custard' under the 'Desserts' category with a price of 500, is listed at the top. The other four dishes remain the same. The pagination at the bottom now says 'Showing 1 to 5 of 5 entries' and the '1' link is highlighted.

S.No #	Category	Dish	Price	Added On	Actions
1	Desserts	custard	500	02-12-2022	Edit Active
2	Chaat & Snacks	Momos	50	01-12-2022	Edit Active
3	Chinese	Chow mein	30	17-06-2020	Edit Active
4	Chaat & Snacks	Raj Kachori	50	17-06-2020	Edit Active
5	Desserts	Gulab Jamun	20	17-06-2020	Edit Active

2. EDIT DISH

This is used to edit the name , price of a dish.

3. ACTIVATE / DEACTIVATE A DISH

To activate or deactivate a dish according to the user

DATABASE-

Table	Action	Rows	Type	Collation	Size	Overhead
<input type="checkbox"/> admin		5	InnoDB	latin1_swedish_ci	16.0 KiB	-
<input type="checkbox"/> category		5	InnoDB	latin1_swedish_ci	16.0 KiB	-
<input type="checkbox"/> coupon_code		6	InnoDB	latin1_swedish_ci	16.0 KiB	-
<input type="checkbox"/> dish		18	InnoDB	latin1_swedish_ci	16.0 KiB	-
<input type="checkbox"/> employee		7	InnoDB	latin1_swedish_ci	16.0 KiB	-
<input type="checkbox"/> reservation		6	InnoDB	utf8mb4_general_ci	16.0 KiB	-
<input type="checkbox"/> user		6	InnoDB	latin1_swedish_ci	16.0 KiB	-
7 tables	Sum	53	InnoDB	utf8mb4_general_ci	112.0 KiB	0 B

^all tables

1. Admin

SELECT * FROM `admin`

☐ Profiling [\[Edit inline \]](#) [\[Edit \]](#) [\[Explain SQL \]](#) [\[Create PHP code \]](#) [\[Refresh \]](#)

☐ Show all | Number of rows: 25 | Filter rows: Search this table | Sort by key: None

Extra options

		id	name	username	password	email
<input type="checkbox"/>		1	Harsh Sharma	xoxosharsh	harsh1234	harsh@gmail.com
<input type="checkbox"/>		2	Neha Mittal	xoxosNeha	Neha1234	Neha@gmail.com
<input type="checkbox"/>		3	Shaily sharma	xoxosshaily	shaily6789	shaily@gmail.com
<input type="checkbox"/>		4	Harshit Singh	xoxosharshit	harshit1234	harshit@gmail.com
<input type="checkbox"/>		5	sarika mittal	xoxossharma	sarika1334	sarika@gmail.com

☐ Check all | With selected:

2. Category

SELECT * FROM `category`

☐ Profiling [\[Edit inline \]](#) [\[Edit \]](#) [\[Explain SQL \]](#) [\[Create PHP code \]](#) [\[Refresh \]](#)

☐ Show all | Number of rows: 25 | Filter rows: Search this table | Sort by key: None

Extra options

		id	category	order_number	status	added_on
<input type="checkbox"/>		1	Chaat & Snacks	1	1	2020-06-16 12:06:33
<input type="checkbox"/>		2	Chinese	2	1	2020-06-16 12:06:41
<input type="checkbox"/>		3	Desserts	4	1	2020-06-16 12:07:18
<input type="checkbox"/>		6	Italian	3	1	2022-12-01 21:46:37
<input type="checkbox"/>		12	North Indian	12	1	2022-12-02 21:06:30

3. COUPON CODE

SELECT * FROM `coupon_code`

☐ Profiling [\[Edit inline \]](#) [\[Edit \]](#) [\[Explain SQL \]](#) [\[Create PHP code \]](#) [\[Refresh \]](#)

☐ Show all | Number of rows: 25 | Filter rows: Search this table | Sort by key: None

Extra options

		id	coupon_code	coupon_type	coupon_value	cart_min_value	expired_on	status	added_on
<input type="checkbox"/>		1	first21	F	100	500	2023-10-12	1	2022-12-01 11:19:27
<input type="checkbox"/>		2	12345	P	23	700	2022-03-12	1	2022-12-02 06:07:46
<input type="checkbox"/>		3	coup3	F	3	700	2022-12-31	1	2022-12-02 20:40:42
<input type="checkbox"/>		4	coup4	F	4	300	2022-12-31	1	2022-12-02 20:40:42
<input type="checkbox"/>		5	coup5	P	5	400	2022-12-28	1	2022-12-02 20:41:57
<input type="checkbox"/>		6	coup6	P	6	300	2022-12-31	1	2022-12-02 20:41:57

4. DISH

					price	status	added_on
<div><div></div><div>←</div><div>→</div></div>	<div><div></div><div>▽</div><div>id</div></div>	<div><div></div><div>category_id</div></div>	<div><div></div><div>dish</div></div>	<div><div></div><div>dish_detail</div></div>			
<div><div><div></div></div><div>Edit</div><div><div></div></div><div>Copy</div><div><div></div></div><div>Delete</div></div>	1	4	Gulab Jamun	Gulab Jamun	20	1	2020-06-17 10:43:59
<div><div><div></div></div><div>Edit</div><div><div></div></div><div>Copy</div><div><div></div></div><div>Delete</div></div>	2	1	Raj Kachori	Raj Kachori	50	1	2020-06-17 10:46:06
<div><div><div></div></div><div>Edit</div><div><div></div></div><div>Copy</div><div><div></div></div><div>Delete</div></div>	3	2	Chow mein	Chow mein	30	1	2020-06-17 10:47:26
<div><div><div></div></div><div>Edit</div><div><div></div></div><div>Copy</div><div><div></div></div><div>Delete</div></div>	4	1	Momos	Especially created with love and steamed with pass...	50	1	2022-12-01 12:09:38
<div><div><div></div></div><div>Edit</div><div><div></div></div><div>Copy</div><div><div></div></div><div>Delete</div></div>	5	4	Cookies	cookies are made with different types of flour , y...	600	1	2022-12-02 20:43:20
<div><div><div></div></div><div>Edit</div><div><div></div></div><div>Copy</div><div><div></div></div><div>Delete</div></div>	6	4	custard	Custard is a variety of culinary preparations base...	500	1	2022-12-02 09:09:16
<div><div><div></div></div><div>Edit</div><div><div></div></div><div>Copy</div><div><div></div></div><div>Delete</div></div>	7	4	Almond malai kuli	This almond malai kuli is like happiness condense...	800	1	2022-12-02 20:43:20
<div><div><div></div></div><div>Edit</div><div><div></div></div><div>Copy</div><div><div></div></div><div>Delete</div></div>	8	4	Lemon Tart	Sinful, rich and creamy, this recipe is the perfec...	600	1	2022-12-02 20:45:59
<div><div><div></div></div><div>Edit</div><div><div></div></div><div>Copy</div><div><div></div></div><div>Delete</div></div>	9	4	Pistachio firmi	Flavoured with elaichi and pista, take phimi to a...	800	1	2022-12-02 20:45:59
<div><div><div></div></div><div>Edit</div><div><div></div></div><div>Copy</div><div><div></div></div><div>Delete</div></div>	10	12	dal tadka	Dal tadka or tadkewali dal is a traditional lentil ...	1000	1	2022-12-02 20:47:37
<div><div><div></div></div><div>Edit</div><div><div></div></div><div>Copy</div><div><div></div></div><div>Delete</div></div>	11	12	Shahi paneer	Originating from India's Moghul cuisine, shahi pan...	900	0	2022-12-02 20:47:37
<div><div><div></div></div><div>Edit</div><div><div></div></div><div>Copy</div><div><div></div></div><div>Delete</div></div>	12	2	Dim Sum	Dim sum is one of the most popular Cantonese cusi...	900	1	2022-12-02 20:52:18
<div><div><div></div></div><div>Edit</div><div><div></div></div><div>Copy</div><div><div></div></div><div>Delete</div></div>	13	2	Dumplings	Dumplings are a traditional food type that is wide...	600	1	2022-12-02 20:52:18
<div><div><div></div></div><div>Edit</div><div><div></div></div><div>Copy</div><div><div></div></div><div>Delete</div></div>	14	2	Fried rice	Fried rice is a dish made from fried cooked rice a...	900	1	2022-12-02 20:53:42
<div><div><div></div></div><div>Edit</div><div><div></div></div><div>Copy</div><div><div></div></div><div>Delete</div></div>	15	1	Aloo Chaat	Once a favourite side dish of north west frontier ...	400	1	2022-12-02 20:55:18
<div><div><div></div></div><div>Edit</div><div><div></div></div><div>Copy</div><div><div></div></div><div>Delete</div></div>	16	1	Bhelpuri	This is associated with the beaches of Mumbai as l...	300	1	2022-12-02 20:55:18
<div><div><div></div></div><div>Edit</div><div><div></div></div><div>Copy</div><div><div></div></div><div>Delete</div></div>	17	6	Pizza	Pizza. Inevitable if we speak about Italian food: ...	500	1	2022-12-02 20:57:43
<div><div><div></div></div><div>Edit</div><div><div></div></div><div>Copy</div><div><div></div></div><div>Delete</div></div>	18	6	Risotto	Risotto is a typical northern Italian dish that ca...	800	1	2022-12-02 20:57:43

Console

5. EMPLOYEE

SELECT * FROM `employee`

☐ Profiling

[\[Edit inline \]](#)

[\[Edit \]](#)

[\[Explain SQL \]](#)

[\[Create PHP code \]](#)

[\[Refresh \]](#)

☐ Show all

Number of rows: 25

Filter rows:

Sort by key: None

Extra options

←

T

→

▼

id

name

mobile

password

status

added_on

☐

1

Harshit singh

12345654

harshit

1

2022-12-01 10:59:09

☐

2

Neha Mittal

7037395770

Neha1234

1

2022-12-02 06:06:33

☐

3

shaily sharma

9359395770

shaily3456

1

2022-12-02 06:49:11

☐

4

Harsh Sharma

123456789

7865

1

2022-12-02 21:00:41

☐

5

deepti jain

936852134

45454

1

2022-12-02 21:00:41

☐

6

sangeet sharma

9358541234

23232

1

2022-12-02 21:01:38

☐

7

ankit

987654321

82328

1

2022-12-02 21:01:38

6. RESERVATION

Showing rows 0 - 5 (6 total, Query took 0.0006 seconds.)

SELECT * FROM `reservation`

☐ Profiling [\[Edit inline \]](#) [\[Edit \]](#) [\[Explain SQL \]](#) [\[Create PHP code \]](#) [\[Refresh \]](#)

☐ Show all | Number of rows: 25 | Filter rows: Search this table

Extra options

name	email	phone	date	time	people	message
Deepti Jain	Deepti@gmail.com	9114736948	2022-12-11	12:12:00	3	prepare a flower bouquet
Shaily Sharma	shaily@gmail.com	1234567890	2022-12-07	18:13:41	3	
Harsh Sharma	harshsharma20503@gmail.com	1234567890	2022-12-07	18:13:41	3	
Harsh Sharma	harshsharma20503@gmail.com	1234567890	2022-12-07	18:13:41	3	
Dipti Jain	dipti@gmail.com	1234567890	2022-12-12	12:05:00	5	
Dipti Jain	dipti@gmail.com	1234567890	2022-12-12	12:05:00	5	

☐ Show all | Number of rows: 25 | Filter rows: Search this table

7. USER

SELECT * FROM `user`

Profiling

[\[Edit inline \]](#)[\[Edit \]](#)[\[Explain SQL \]](#)[\[Create PHP code \]](#)[\[Refresh \]](#)

☐ Show all

Number of rows: 25

Filter rows:

Sort by key: None

Extra options


			id	name	email	mobile	status	added_on
<input type="checkbox"/>				2	Vishal Gupta	vishal@gmail.com	1234567890	1 2020-06-16 00:00:00
<input type="checkbox"/>				3	Neha Mittal	neha@gmail.com	1234567893	1 2022-12-01 10:44:36
<input type="checkbox"/>				4	Shaily Sharma	shaily@gmail.com	1234567894	1 2022-12-01 10:44:55
<input type="checkbox"/>				5	Shaily Sharma	shaily@gmail.com	1234567890	1 2022-12-03 00:11:20
<input type="checkbox"/>				6	Harsh Sharma	harshsharma20503@gmail.com	1234567890	1 2022-12-03 00:16:22
<input type="checkbox"/>				7	Dipti Jain	dipti@gmail.com	1234567890	1 2022-12-03 00:18:21

TECH USED-

HTML



JAVASCRIPT



PHP



MYSQL



PL/SQL



VSCODE



XAMPP



CONTRIBUTIONS-

1. HARSH SHARMA :-

Main Website

2. HARSHIT SINGH :-

Employee(Manage Employee) , Coupon Code(Manage Coupon Code) , Index

3. SHAILY SHARMA :-

Login , Logout , Category(Manage Category)

4. NEHA MITTAL :-

Dish(Manage Dish) , User(Manage User) , Header and Footer

REFERENCES-

1. BOOTSTRAP

[HTTPS://BOOTSTRAPMADE.COM/](https://bootstrapmade.com/)

2.YOUTUBE CHANNEL - *PROGRAMMING WITH VISHAL*

[HTTPS://WWW.YOUTUBE.COM/@PROGRAMMINGWITHVISHAL](https://www.youtube.com/@PROGRAMMINGWITHVISHAL)