

# ELECTRIC VEHICLE ANALYSIS

FILTER PANEL

CITY

All

VEHICLE UTILITY

All

VEHICLE TYPE

All

Total Vehicle

150.48K

Electric Avg Range

67.88

BEV Vehicles

117K

% of Total

78%

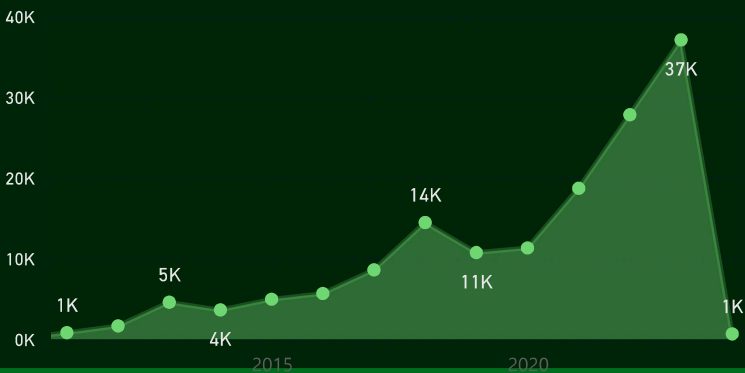
PHEV Vehicle

34K

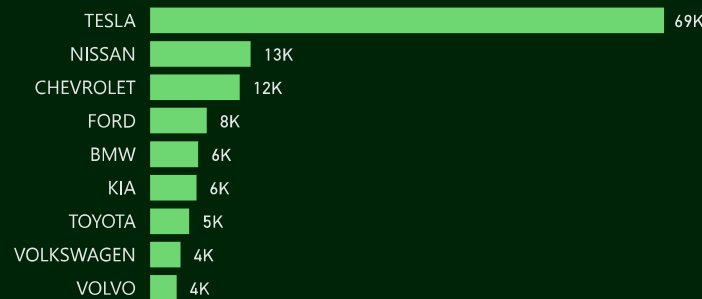
% of Total

22%

Total Vehicle by Model Year

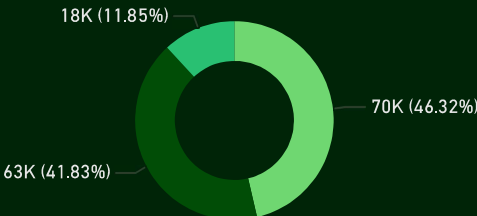


Total Vehicle by Make



Total Vehicle by Clean Alternative Fuel Vehicle (CAFV) Eligibility

Clean Alternativ... ● Eligibility unkno... ● Clean Altern... ● Not eligible ...



TOTAL VEHICLE by Model

