

Super Store Sales Dashboard

Central

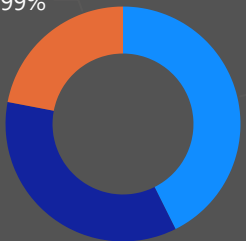
East

South

West

Sales By Payment Mode

Cards 21.99%



COD
42.62%

Online 35.38%

Sales

1.57M

Sum of Sales

Profit

175.26K

Sum of Profit

Sales

1.57M

Sum of Sales

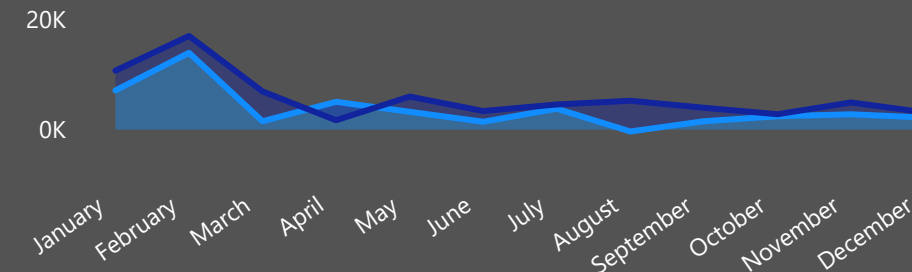
Avg Ship Date

53

Average of aver

Month Profit by YoY

Year ● 2019 ● 2020



Sales by Ship Mode

Standard Class



Second Class



First Class



Same Day



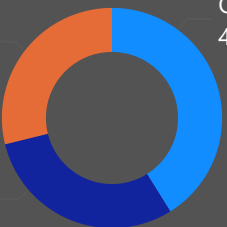
0.0M

0.2M

0.4M

Sum of Sales by Category

Furniture
28.84%

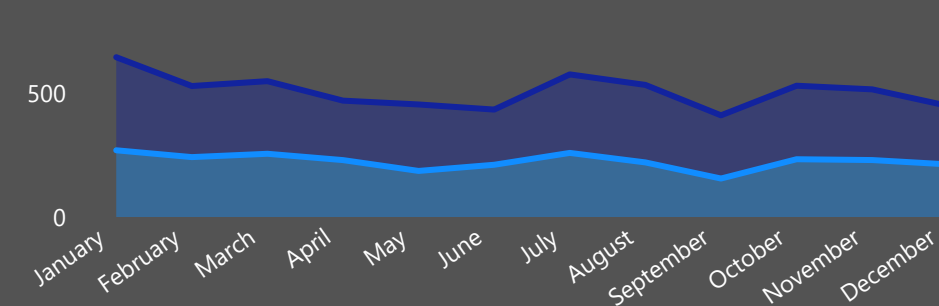


Office Supplies
41.11%

Technology
30.05%

Month Sales by YoY

Year ● 2019 ● 2020



Sales by Sub-Category

Phones



Chairs



Binders



0.0M

0.1M

0.2M

Sales by Category

Office Sup...



Technology



Furniture

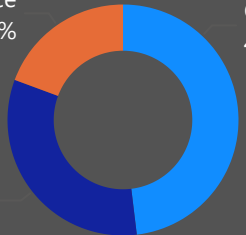


0.0M

0.5M

Sum of Sales by Segment

Home Office
19.35%



Consumer
48.09%

Corporate
32.55%

Sum of Sales by Order Date

