



HR Attrition Dashboard

Overview

Demographics

Attritions

Total Employees

1470

Active Employees

1233

Total Attrition

237

Retention Rate

83.9%

Average Length of Employment

7.01

Attrition Rate

16.1%

Attrition by Department



Age Band

All

Gender

All

Department

All

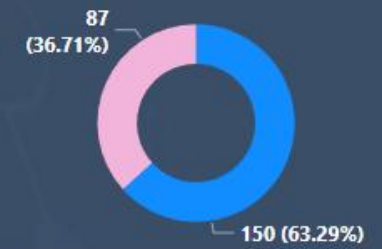
Job Role

All

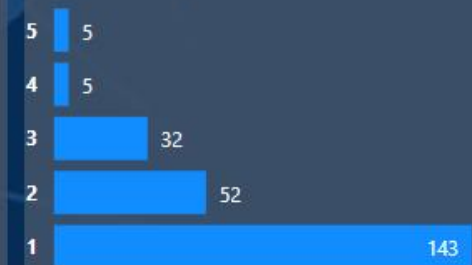
Job Satisfaction Rating

Job Role	1	2	3	4	Total
Healthcare Representative	26	19	43	43	131
Human Resources	10	16	13	13	52
Laboratory Technician	56	48	75	80	259
Manager	21	21	27	33	102
Manufacturing Director	26	32	49	38	145
Research Director	15	16	27	22	80
Research Scientist	54	53	90	95	292
Sales Executive	69	54	91	112	326
Sales Representative	12	21	27	23	83
Total	289	280	442	459	1470

Attrition by Gender



Attrition by Job Level





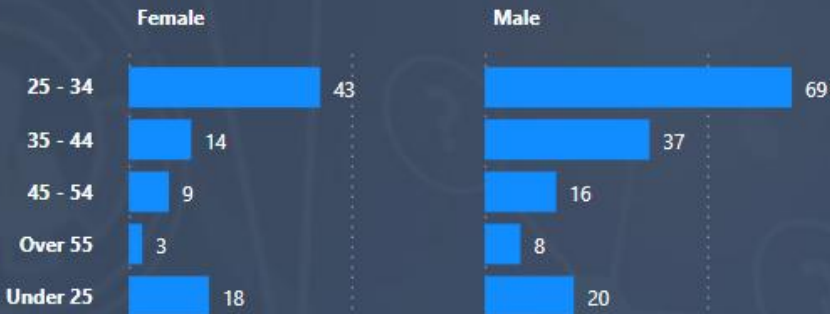
HR Attrition Dashboard

- Overview
- Demographics
- Attritions

Total Employees	Active Employees	Total Attrition	Retention Rate	Average Length of Employment	Attrition Rate
1470	1233	237	83.9%	7.01	16.1%

- Age Band
- All
- Gender
- All
- Department
- All
- Job Role
- All

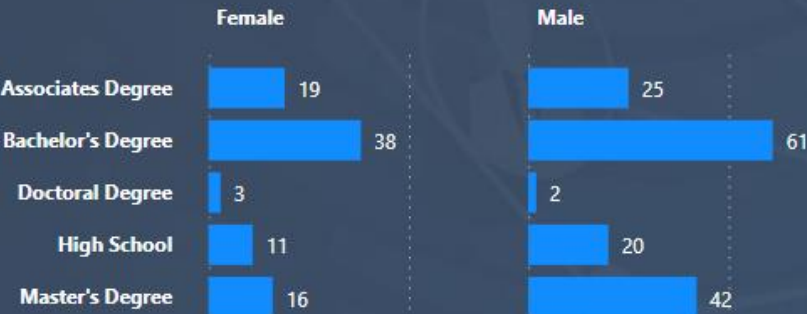
Attritions by Age



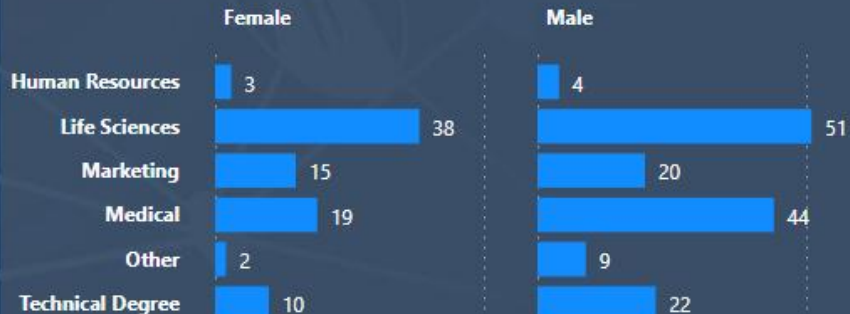
Attrition by Marital Status



Attrition by Education



Attrition by Field of Education





HR Attrition Dashboard

[Overview](#)[Demographics](#)[Attritions](#)

Total Employees

1470

Active Employees

1233

Total Attrition

237

Retention Rate

83.9%

Average Length of
Employment

7.01

Attrition Rate

16.1%

Age Band

All

Gender

All

Department

All

Job Role

All

Years at Company

All

Years at Role

All

Employee ID	Job Role	Department	Years At Company	Years In Current Role	Gender	Monthly Rate in \$
ID-1	Sales Executive	Sales	6	4	Female	19479
ID-1004	Research Scientist	R&D	5	2	Female	11539
ID-1010	Laboratory Technician	R&D	4	2	Male	10074
ID-1016	Research Scientist	R&D	1	0	Female	18275
ID-1017	Laboratory Technician	R&D	3	2	Female	25725
ID-1033	Healthcare Representative	R&D	1	0	Female	14382
ID-1037	Sales Executive	Sales	2	2	Male	21813
ID-1038	Manager	Sales	32	14	Female	25846
ID-1042	Laboratory Technician	R&D	17	13	Female	8269
ID-1052	Laboratory Technician	R&D	1	0	Male	7858
ID-1053	Research Scientist	R&D	3	2	Male	15346
ID-1077	Sales Representative	Sales	2	2	Female	17205
ID-1079	Laboratory Technician	R&D	1	0	Female	17258
ID-1081	Research Scientist	R&D	10	0	Male	10332
ID-1082	Healthcare Representative	R&D	10	7	Male	12355
ID-1098	Human Resources	HR	20	6	Male	2326
ID-1100	Sales Executive	Sales	8	7	Male	10333