

Credit Card Transaction Report

Revenue

57M

Total Trans Amt

46M

Total Interest

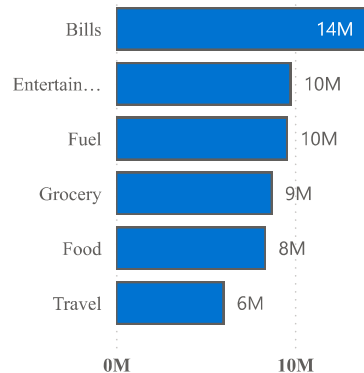
8M

Trans Count


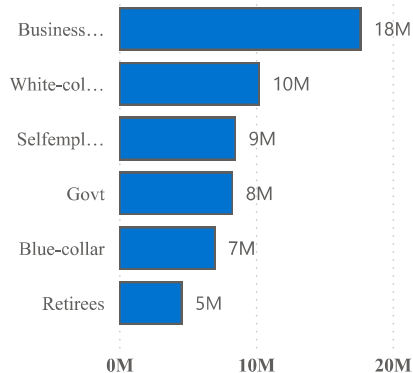
667K

Card_Category	Sum of Revenue	Sum of Total_Trans_Amt	Sum of Interest_Earned
Silver	5,659,108.98	4647596	821,922.98
Platinum	1,135,608.05	953314	161,629.05
Gold	2,533,682.16	2091362	384,755.16
Blue	47,188,611.62	37840749	6,614,172.62
Total	56,517,010.81	45533021	7,982,479.81

Revenue by Exp_Type



Revenue by Customer Job



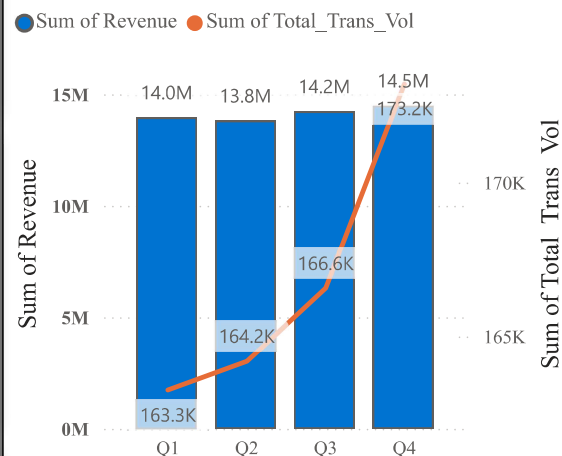
Week_Start_Date
All

F M

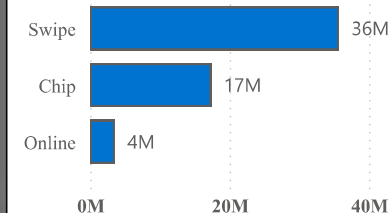
Gold Silver Blue Platinum

Low Med High

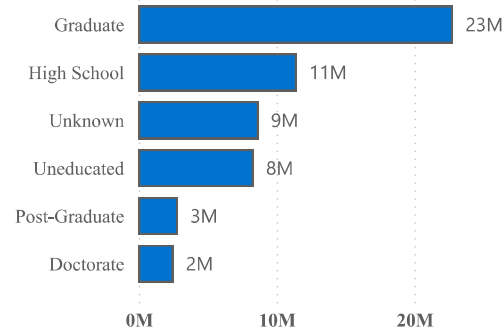
Revenue and Total_Trans_Vol by Qtr



Revenue by Card Category



Revenue by Education Level



Revenue by Card Category

