

City

All

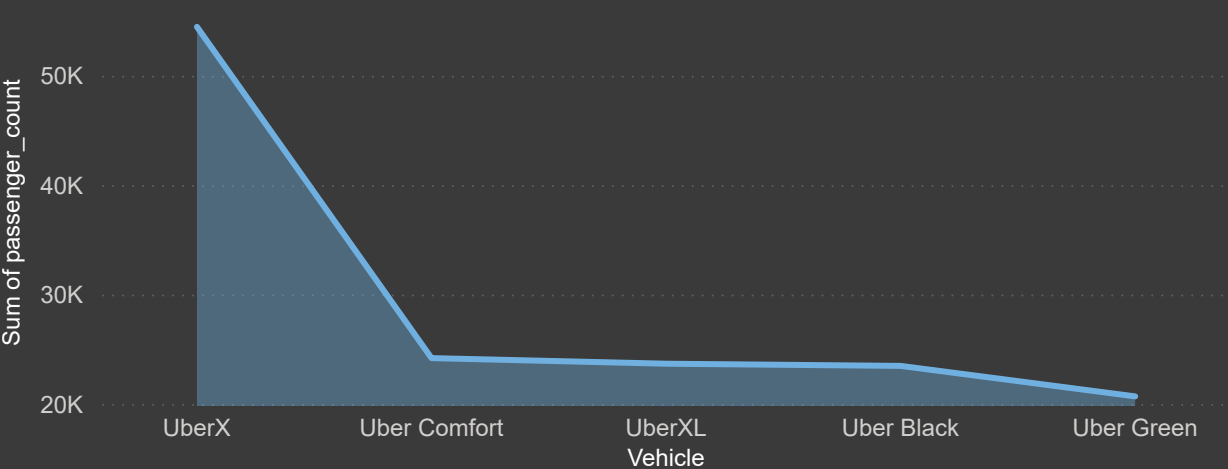
UBER DATA ANALYSIS

Pickup Time

All

fare_amount	passenger_count	trip_distance
2.50	1	1.10
2.50	1	1.30
2.50	1	1.40
2.50	1	1.50
2.50	1	1.60
2.50	1	1.70
2.50	1	1.80
2.50	1	1.90
2.50	1	2.10
2.50	1	2.30
2.50	1	2.60

Sum of passenger_count by Vehicle



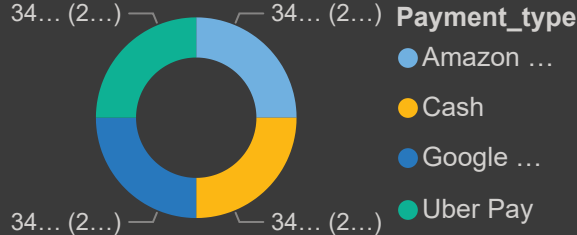
3.36

Average of trip_distance

13.00

Average of fare_amount

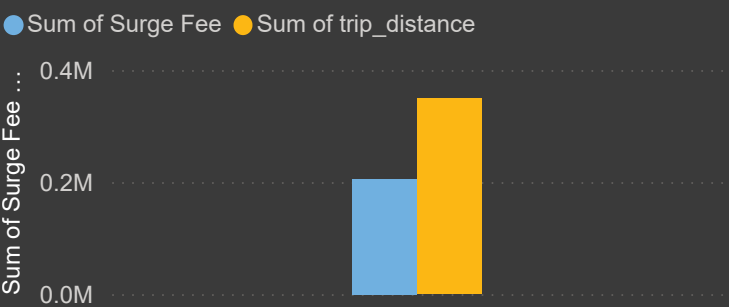
Sum of trip_distance by Payment_type



Sum of trip_distance



Sum of Surge Fee and Sum of trip_distance



Count of Trip ID and Sum of Surge Fee

