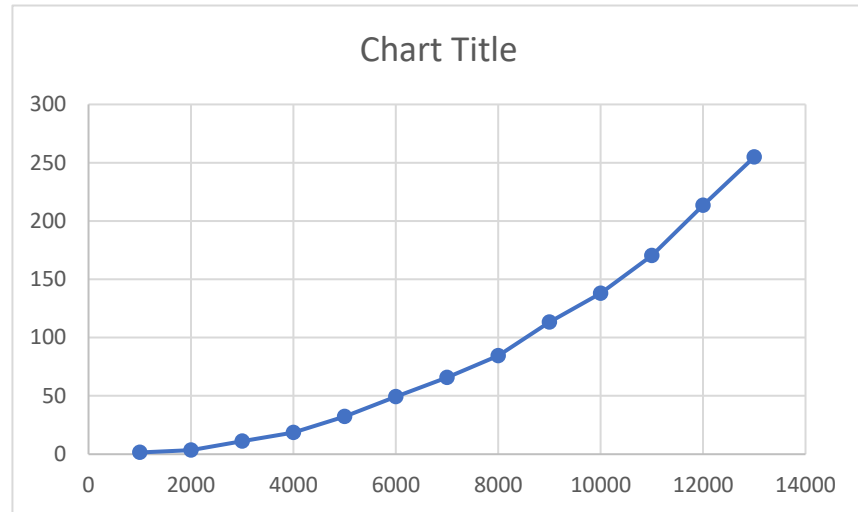


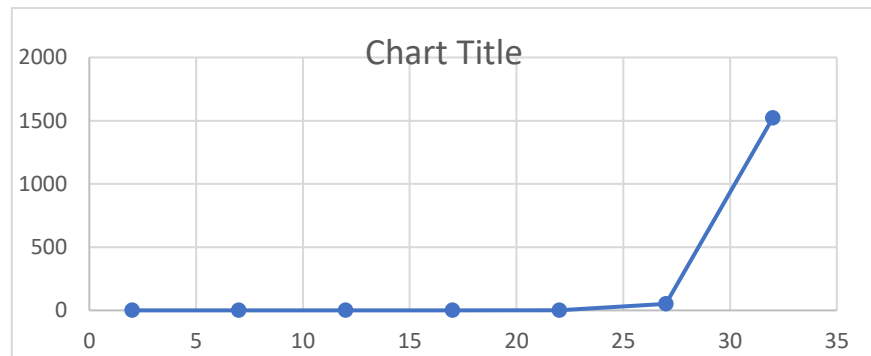
### 1. SELECTION SORT

1000	1.5
2000	3.6
3000	11.1
4000	18.7
5000	32.3
6000	49.3
7000	65.7
8000	84.5
9,000.00	113.2
10,000.00	137.9
11,000.00	170.4
12,000.00	213.3
13,000.00	254.9



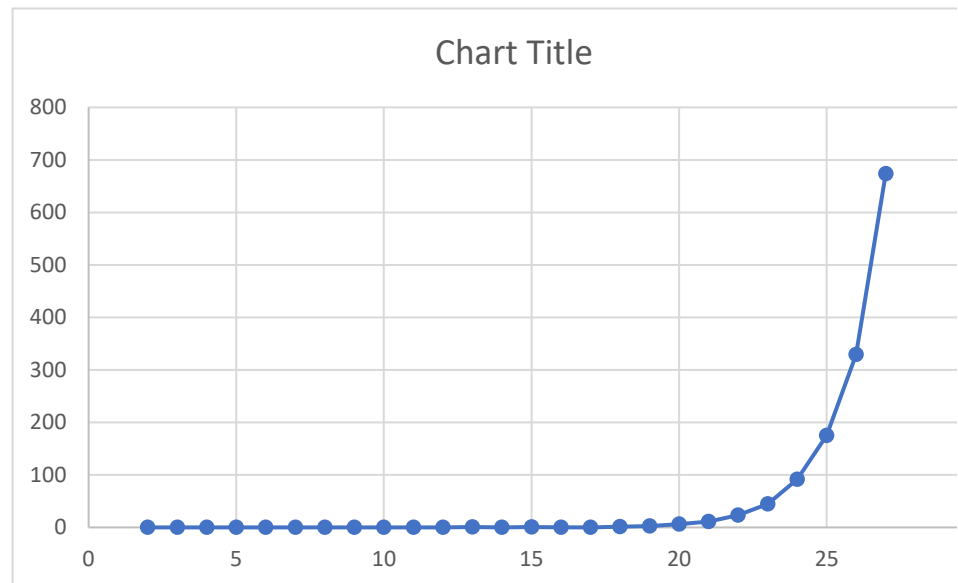
### 2. TOWER OF HANOI

2	0
7	0
12	0
17	0
22	1.6
27	51.9
32	1520.6



### 3. TRUTH TABLE

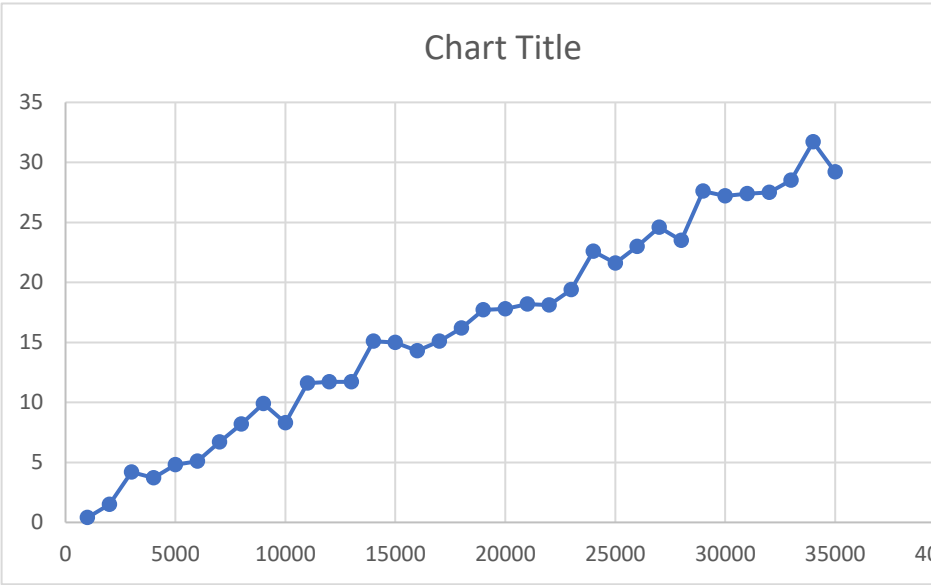
2	0
3	0
4	0
5	0
6	0
7	0
8	0
9	0
10	0
11	0
12	0
13	0.8
14	0
15	0.6
16	0.3
17	0
18	1.4
19	2.4



20	6.2
21	10.8
22	23.5
23	44.5
24	91.5
25	175.3
26	329.2
27	673.5

4. HORNER RULE

1000	0.4
2000	1.5
3000	4.2
4000	3.7
5000	4.8
6000	5.1
7000	6.7
8000	8.2
9000	9.9
10000	8.3
11000	11.6
12000	11.7
13000	11.7
14000	15.1
15000	15
16000	14.3
17000	15.1
18000	16.2
19000	17.7
20000	17.8
21000	18.2
22000	18.1
23000	19.4
24000	22.6
25000	21.6
26000	23
27000	24.6
28000	23.5
29000	27.6
30000	27.2
31000	27.4
32000	27.5
33000	28.5



34000	31.7
35000	29.2



