

HOSPITAL DASHBOARD

MONTHLY VIEW

Aug 2023

Year

2023

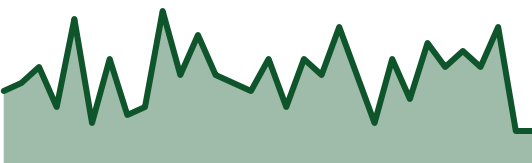
Month

Aug

NO. OF PATIENTS



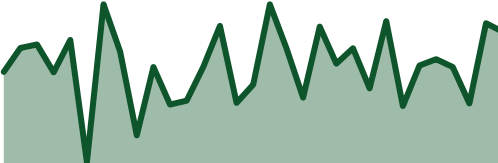
494



WAITING TIME



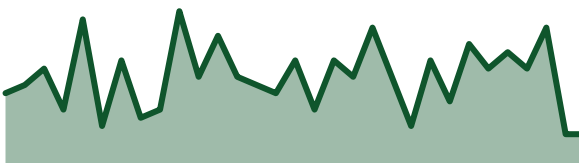
36.4Mins



SATISFACTION SCORE



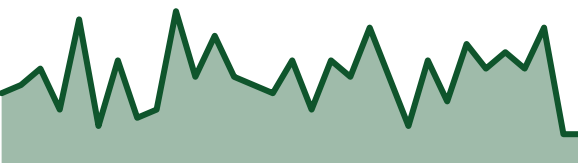
5.58



PATIENTS REFERRED



191



Monthly View

Holistic View

Patient Details

Status

Num of Patients

Num o... 234 260

Not Admitted

260

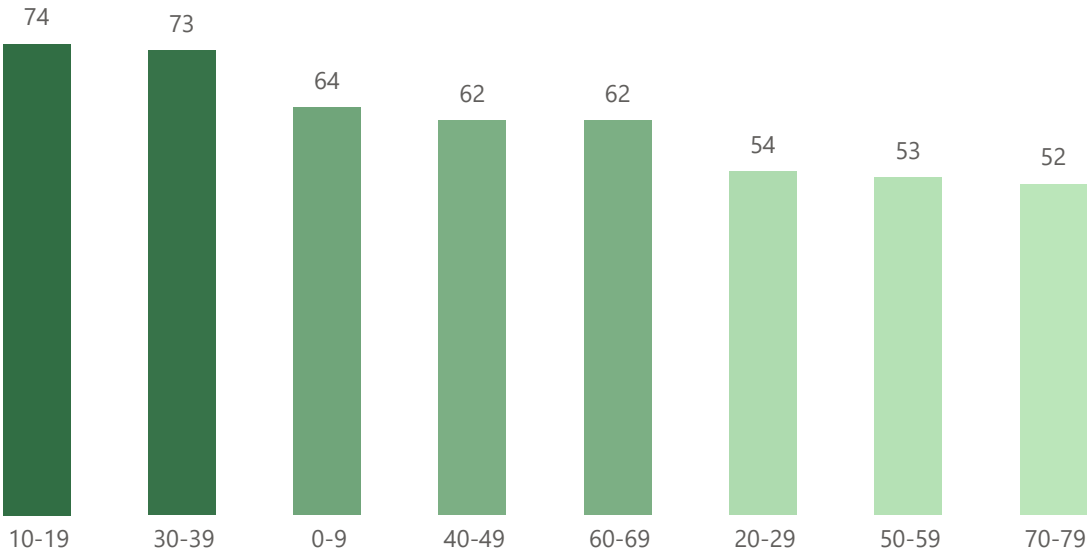
Admitted

234

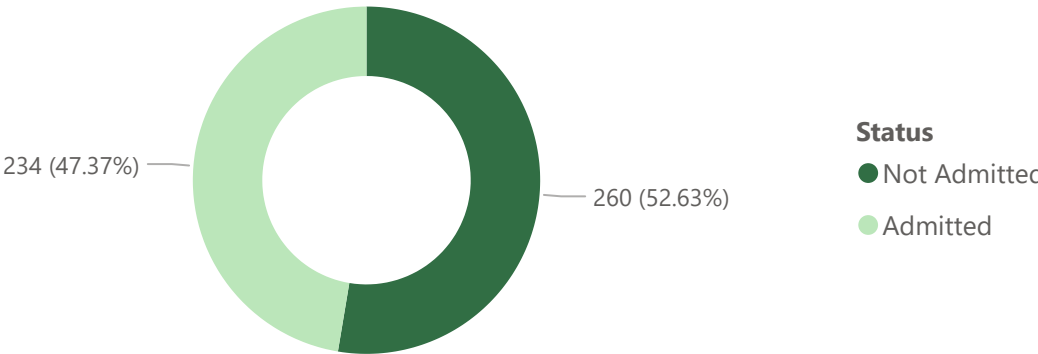


Num of Patients by Age Group

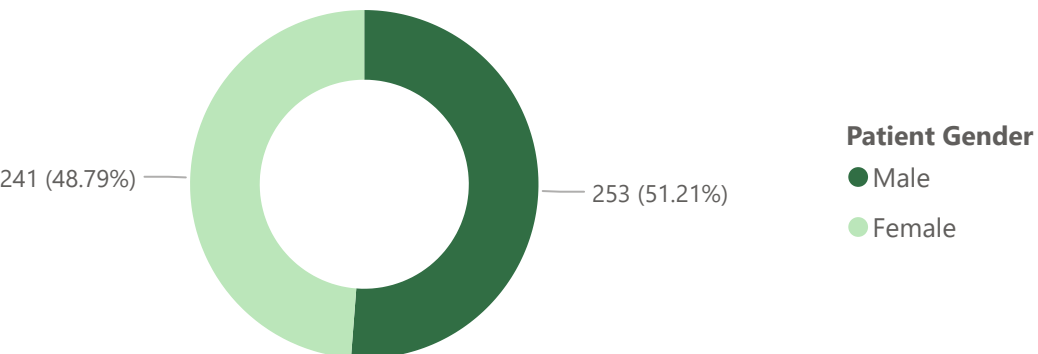
Num of Patients 52 74



% Of Patients seen within 30 mins

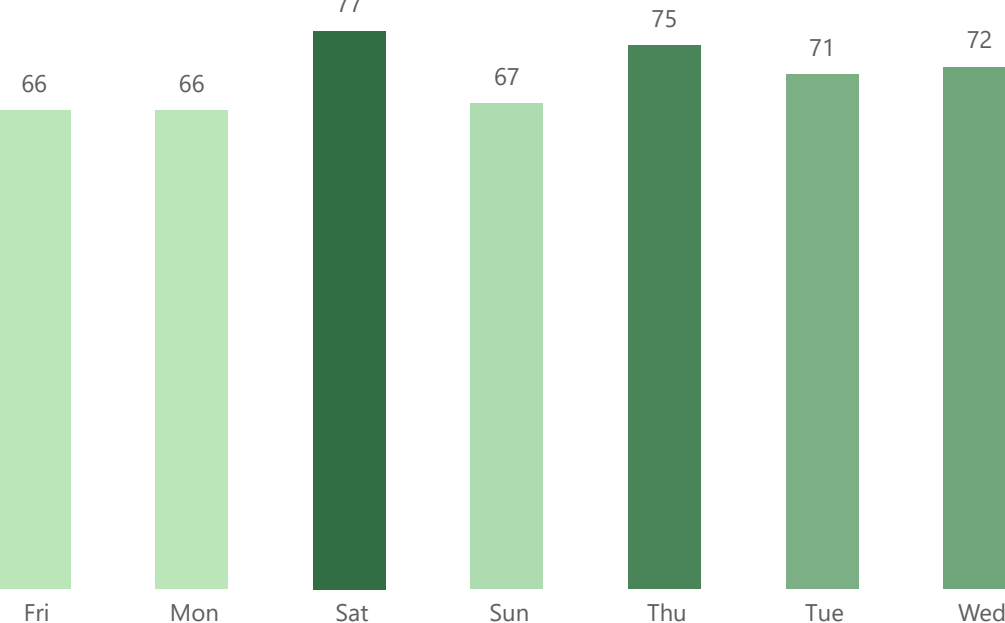


% Of Patients Gender wise



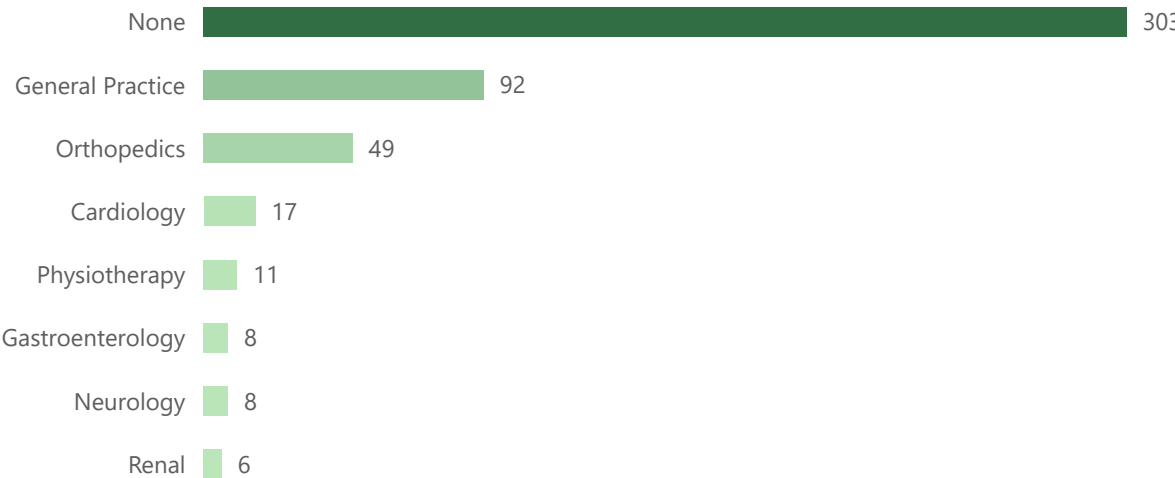
Num of Patients by Day

Num of Patients 66 77



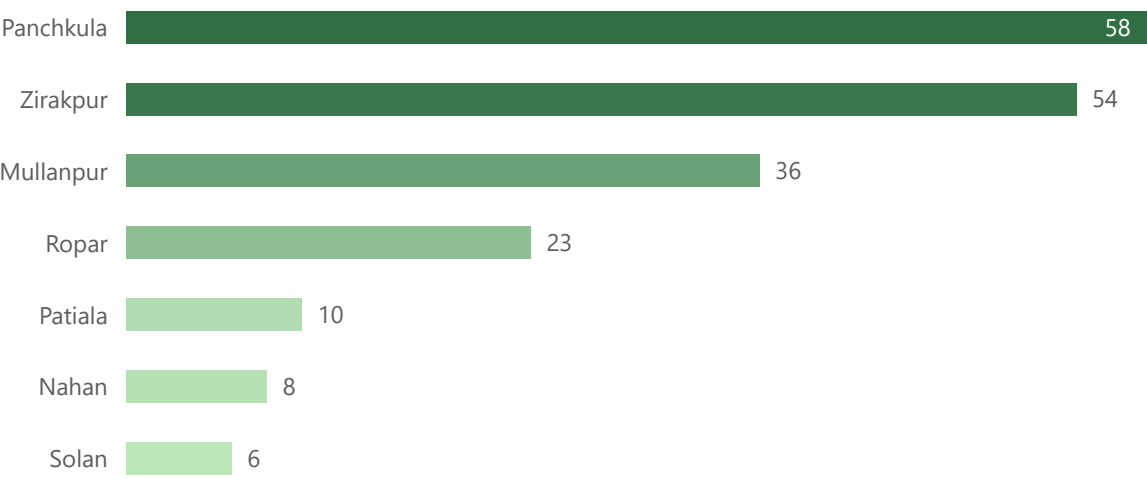
Num of Patients by Department Referral

Num of Patients 6 303




Num of Patients by Patient City

Num of Patients 6 58



Admission
Hour Group

	Fri	Mon	Sat	Sun	Thu	Tue	Wed
23-24	7	6	7	4	6	10	6
21-22	3	7	7	5	7	8	8
19-20	7	8	6	6	7	3	8
17-18	6	5	8	4	6	2	3
15-16	4	3	8	4	4	9	9
13-14	7	3	8	4	7	1	5
11-12	4	6	4	8	11	4	6
09-10	3	3	7	4	5	11	4
07-08	6	5	4	3	6	11	6
05-06	5	10	7	6	5	2	8
03-04	5	8	3	5	4	7	3
00-02	9	2	8	14	7	3	6



HOSPITAL DASHBOARD

01-04-2023

30-10-2024

NO. OF PATIENTS

9216



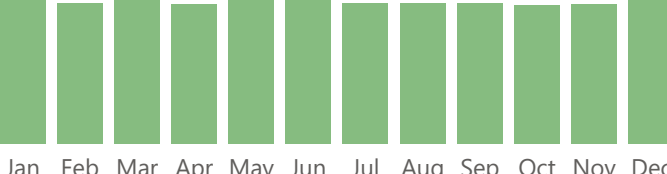
AVG WAITING TIME

35.3Mins



SATISFACTION SCORE

5.67



PATIENTS REFERRED

3816



Monthly View

Holistic View

Patient Details

Status

Num of Patients

Nu... 4.6K 4.61K

Admitted

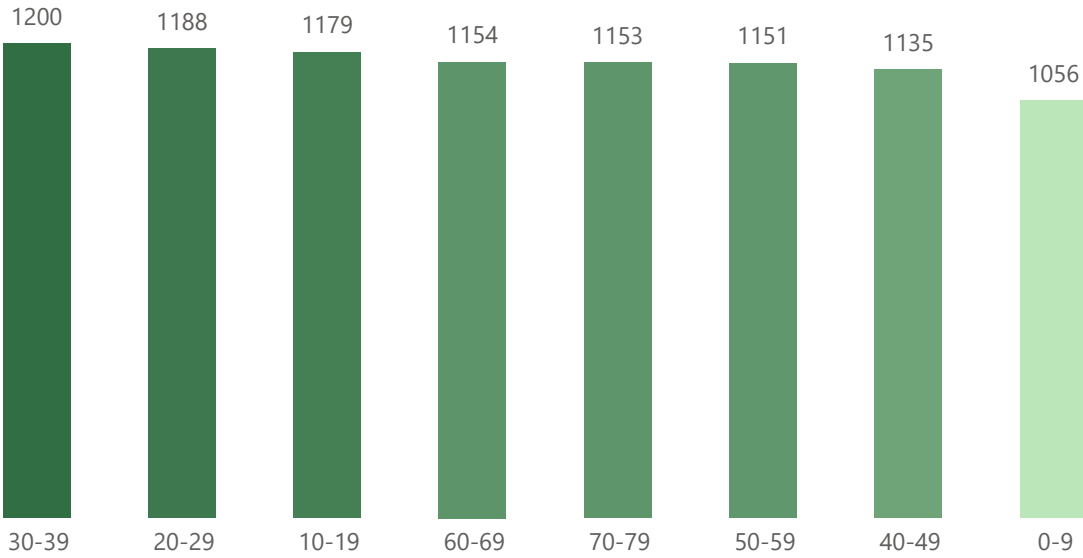
4612

Not Admitted

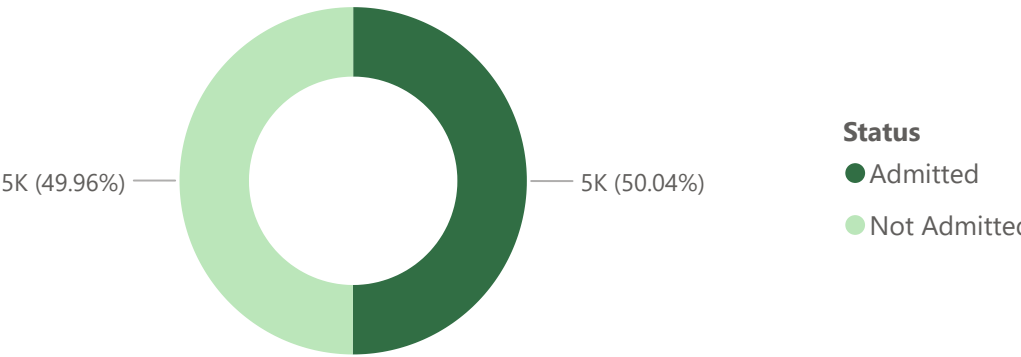
4604

Num of Patients by Age Group

Num of Patients 1.06K 1.2K

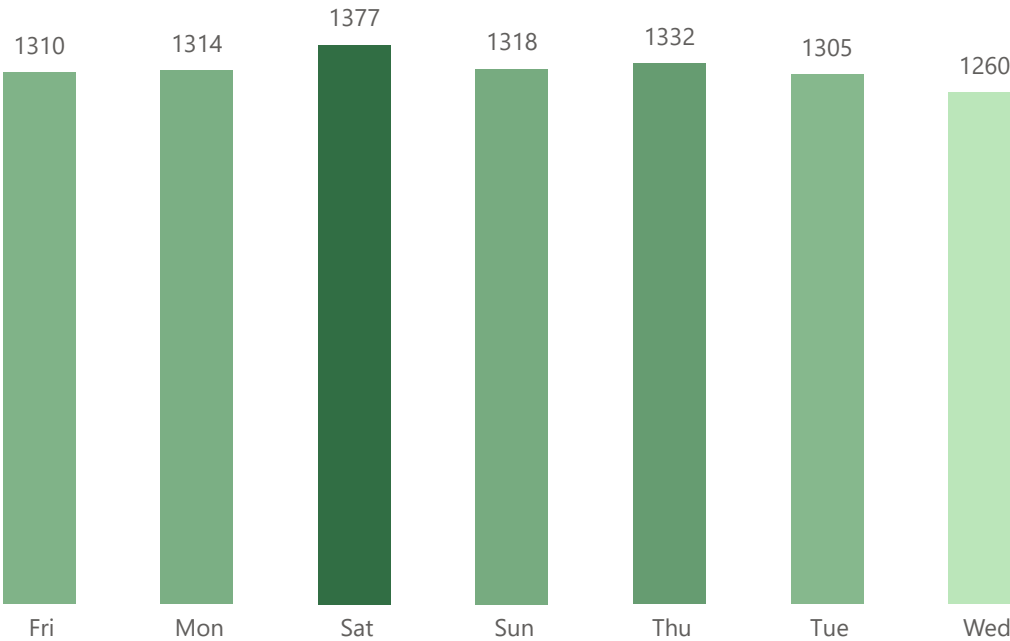


% Of Patients seen within 30 mins

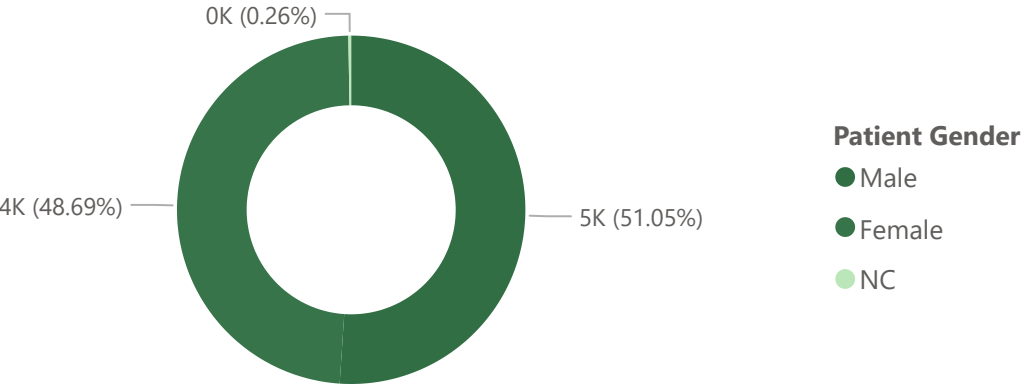


Num of Patients by Day

Num of Patients 1.26K 1.38K

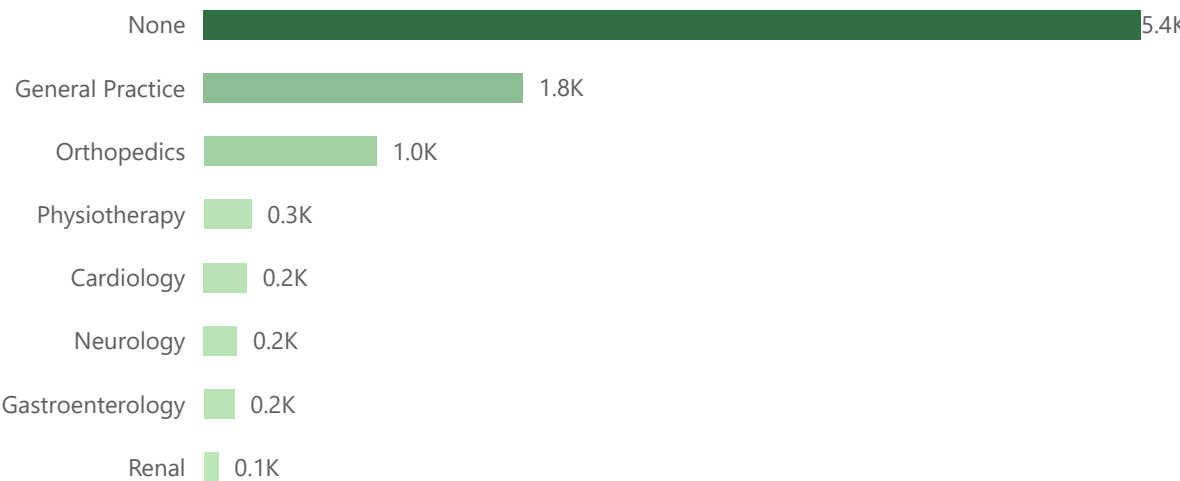


% Of Patients Gender wise



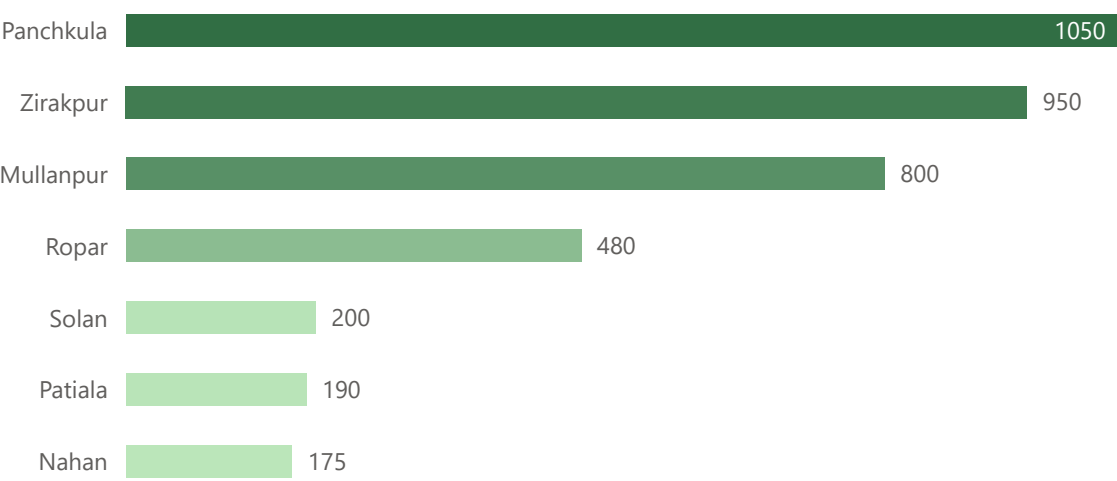
Num of Patients by Department Referral

Num of Patients 0.09K 5.4K




Num of Patients by Patient City

Num of Patients 0.18K 1.05K



Admission Hour Group

	Fri	Mon	Sat	Sun	Thu	Tue	Wed
23-24	115	106	127	115	116	122	107
21-22	89	110	110	121	116	105	97
19-20	124	123	113	110	105	84	94
17-18	98	104	99	97	121	116	102
15-16	102	99	110	129	111	94	117
13-14	107	115	123	102	105	107	117
11-12	122	107	109	99	111	106	98
09-10	102	116	124	100	113	112	107
07-08	127	84	102	119	124	123	111
05-06	98	125	114	110	104	122	104
03-04	113	111	128	98	100	107	104
00-02	113	114	118	118	106	107	102



HOSPITAL DASHBOARD

PATIENT DETAILS

Monthly View

Holistic View

Patient Details

Patient Id	Patient Full Name	Patient Age	Department Referral	Patient Admin Date	Status
108-35-4145	B Gupta	79	None	01-05-2023 00:00:00	Admitted
108-82-5384	H Jain	79	None	23-09-2024 00:00:00	Not Admitted
110-12-8128	D Rai	79	None	22-05-2023 00:00:00	Admitted
125-52-4944	N Verma	79	General Practice	01-04-2023 00:00:00	Not Admitted
147-55-5405	L Jain	79	None	02-03-2024 00:00:00	Admitted
154-20-9417	A Kohli	79	Gastroenterology	13-09-2024 00:00:00	Not Admitted
181-11-9701	R Agarwal	79	None	22-07-2023 00:00:00	Not Admitted
182-52-6741	K Pandey	79	None	26-09-2023 00:00:00	Admitted
183-34-1466	V Agarwal	79	General Practice	21-12-2023 00:00:00	Not Admitted
186-16-0532	B Verma	79	General Practice	24-04-2024 00:00:00	Admitted
186-18-2336	L Mehta	79	None	15-04-2024 00:00:00	Not Admitted
190-98-0234	C Pandey	79	None	10-07-2024 00:00:00	Admitted
193-43-6202	D Saxena	79	Gastroenterology	06-04-2023 00:00:00	Not Admitted
196-55-4306	L Rai	79	None	27-06-2023 00:00:00	Not Admitted
204-74-7032	D Pandey	79	None	29-06-2023 00:00:00	Not Admitted
212-94-9148	F Gupta	79	General Practice	14-04-2024 00:00:00	Admitted
213-37-6807	S Choudhury	79	Orthopedics	16-08-2023 00:00:00	Not Admitted
220-33-1376	T Bansal	79	None	24-10-2023 00:00:00	Admitted
221-94-0515	S Jain	79	None	24-01-2024 00:00:00	Not Admitted
222-26-0023	X Chand	79	None	22-09-2024 00:00:00	Admitted
247-22-9153	W Bhat	79	General Practice	08-08-2024 00:00:00	Admitted
259-09-5907	U Kohli	79	Physiotherapy	02-05-2023 00:00:00	Admitted
266-90-9815	L Mehta	79	General Practice	28-07-2023 00:00:00	Not Admitted
274-70-0428	B Bedi	79	General Practice	07-07-2023 00:00:00	Admitted
285-69-9065	B Singh	79	General Practice	25-06-2024 00:00:00	Not Admitted