

Customer Dashboard

Jan	Feb	Mar	Apr	May	Jun	Jul	Aug	Sep	Oct	Nov	Dec	2015	2016
-----	-----	-----	-----	-----	-----	-----	-----	-----	-----	-----	-----	------	------

Total Customer

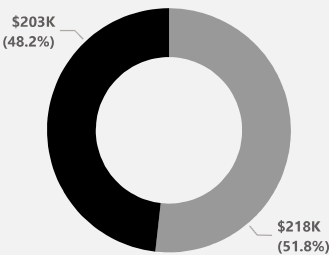
2968

\$138

Average Revenue Per Customer

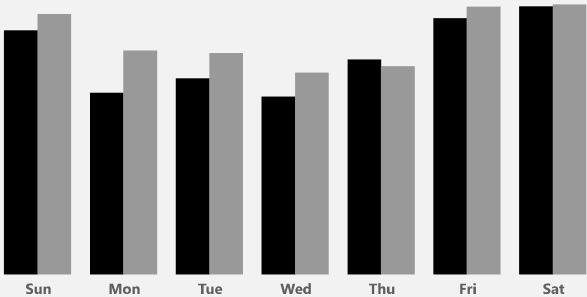


Total Sales by Gender



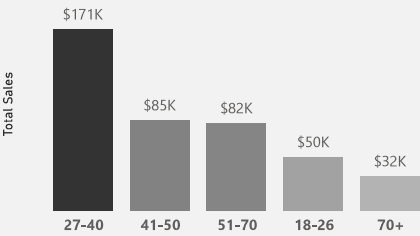
Gender ● Male ● Female

Total Sales by WeekDay and Gender

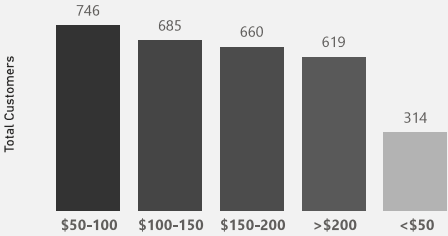


Gender ● Female ● Male

Sales by Age Range



Customers by Spending Range



Customers By Daily Temperature

