

Cucumber Report

18 Dec 2023, 17:25:05

Start : Dec 18, 5:21:26.198 pm

End : Dec 18, 5:25:01.969 pm

Duration : 3 m 35.771 s

Features

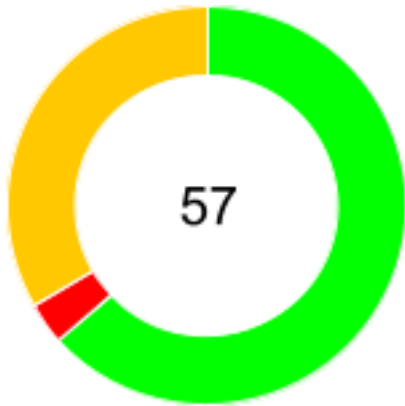
Scenarios

Steps

PASSED - 1
FAILED - 1
SKIPPED - 0

PASSED - 5
FAILED - 2
SKIPPED - 0

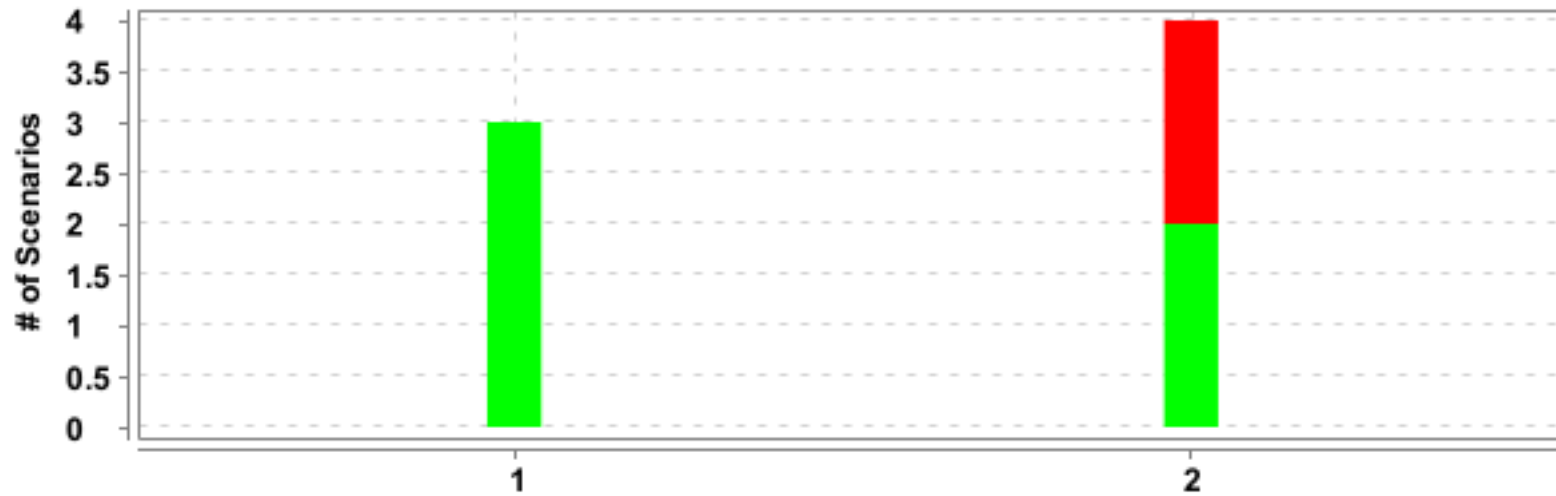
PASSED - 36
FAILED - 2
SKIPPED - 19



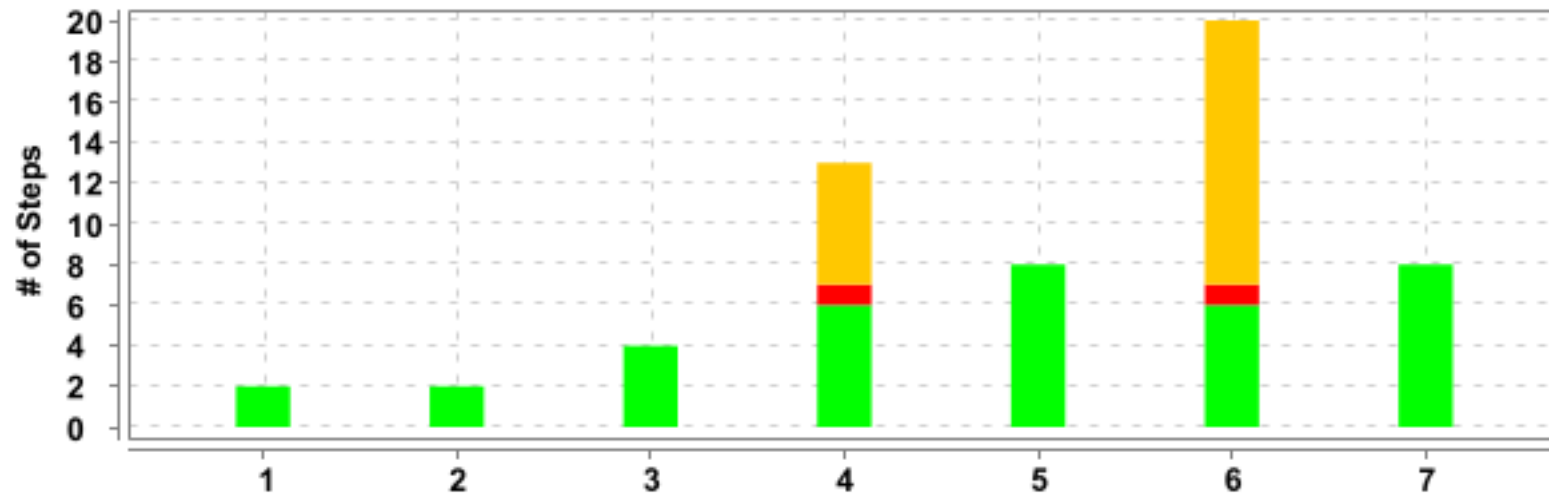
Feature		Scenario				Step			
Name	Duration	T	P	F	S	T	P	F	S
<u>As a user I want to verify different login functions.</u>	14.452 s	3	3	0	0	8	8	0	0
<u>As a user I want to verify admin can execute different actions on users.</u>	3 m 21.308 s	4	2	2	0	49	28	2	19

#	Feature Name	Scenario Name
1	<u>As a user I want to verify admin can execute different actions on users.</u>	<u>Admin should be able to add users</u>
2		<u>Admin should be able to delete the user record.</u>

TAG	Scenario				Feature			
Name	T	P	F	S	T	P	F	S
@regression	7	5	2	0	2	1	1	0
@sanity	2	1	1	0	2	1	1	0
@smoke	2	2	0	0	2	1	1	0





#	Feature Name	T	P	F	S	Duration
1	<u>As a user I want to verify different login functions.</u>	3	3	0	0	14.452 s
2	<u>As a user I want to verify admin can execute different actions on users.</u>	4	2	2	0	3 m 21.308 s

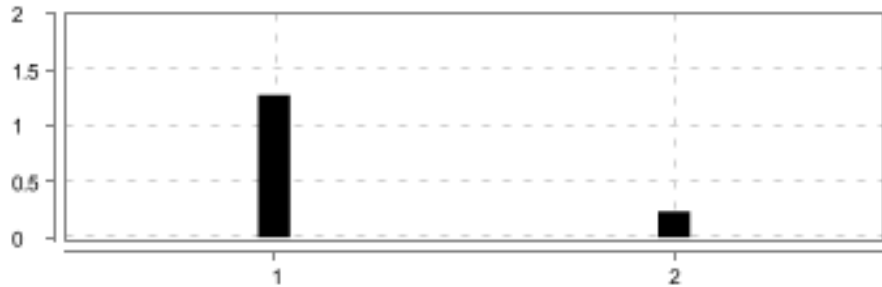



#	Feature Name	Scenario Name	T	P	F	S	Duration
1	<u>As a user I want to verify different login functions.</u>	<u>I should login successfully</u>	2	2	0	0	4.624 s
2		<u>I should see Logo</u>	2	2	0	0	4.094 s
3		<u>I should log out successfully</u>	4	4	0	0	5.715 s
4	<u>As a user I want to verify admin can execute different actions on users.</u>	<u>Admin should be able to add users</u>	13	6	1	6	1 m 11.607 s
5		<u>Admin should be able to search the user created and verify it.</u>	8	8	0	0	29.502 s
6		<u>Admin should be able to delete the user record.</u>	20	6	1	13	1 m 11.055 s
7		<u>I want to search for deleted record to ensure it is not found.</u>	8	8	0	0	29.112 s

As a user I want to verify different login functions.

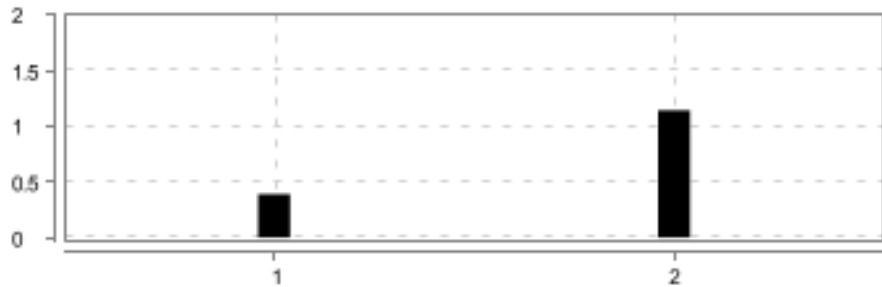

PASSED	DURATION - 14.452 s	Scenarios Total - 3 Pass - 3 Fail - 0 Skip - 0		Steps Total - 8 Pass - 8 Fail - 0 Skip - 0	
/ 5:21:26.198 pm // 5:21:40.650 pm /					

I should login successfully

<div><div>PASSED</div><div>DURATION - 4.624 s</div></div>		<div></div>	<div>Steps Total - 2 Pass - 2 Fail - 0 Skip - 0</div>	<div></div>
/ 5:21:26.201 pm // 5:21:30.825 pm /				
As a user I want to verify different login functions.				
@regression @sanity				

#	Step / Hook Details	Status	Duration
1	Given I am on HomePage & Login to the application	PASSED	1.277 s
2	Then I see Welcome message	PASSED	0.232 s

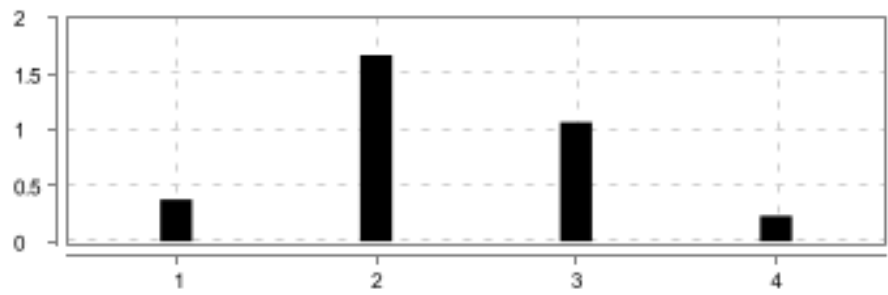

I should see Logo

<div><div>PASSED</div><div>DURATION - 4.094 s</div></div>		<div></div>	<div>Steps Total - 2 Pass - 2 Fail - 0 Skip - 0</div>	<div></div>
/ 5:21:30.836 pm // 5:21:34.930 pm /				
As a user I want to verify different login functions.				
@smoke @regression				

#	Step / Hook Details	Status	Duration
1	Given I am on HomePage & Login to the application	PASSED	0.390 s


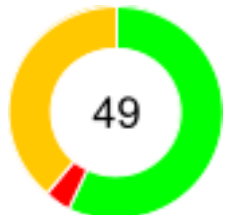
#	Step / Hook Details	Status	Duration
2	Then I see the Orange HRM Logo	PASSED	1.144 s

I should log out successfully

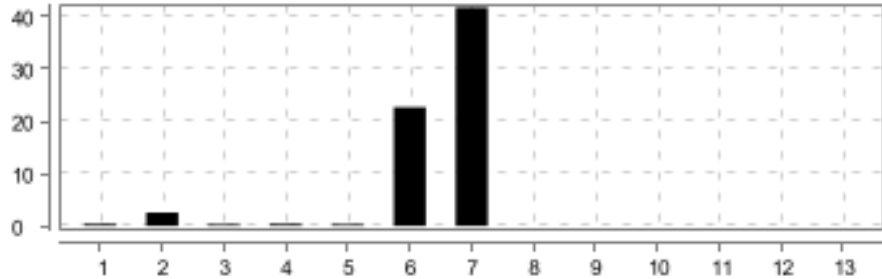
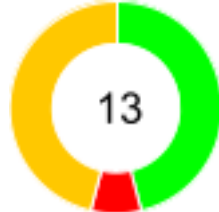
PASSED	DURATION - 5.715 s		Steps Total - 4 Pass - 4 Fail - 0 Skip - 0	
/ 5:21:34.934 pm // 5:21:40.649 pm /				
As a user I want to verify different login functions.				
@regression				

#	Step / Hook Details	Status	Duration
1	Given I am on HomePage & Login to the application	PASSED	0.374 s
2	When I click on user profile logo	PASSED	1.670 s
3	And I mouse hover and click on logout	PASSED	1.067 s
4	Then I am logged out and see text Login Panel	PASSED	0.228 s

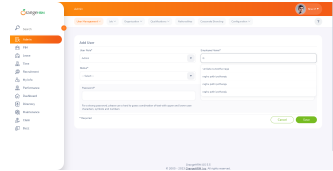
As a user I want to verify admin can execute different actions on users.

FAILED		DURATION - 3 m 21.308 s		Scenarios				Steps			
/ 5:21:40.661 pm // 5:25:01.969 pm /				Total - 4				Total - 49			
				Pass - 2				Pass - 28			
				Fail - 2				Fail - 2			
				Skip - 0				Skip - 19			

Admin should be able to add users

<div>FAILED</div> <div>DURATION - 1 m 11.607 s</div>	 <table border="1"><caption>Step Durations (Estimated)</caption><thead><tr><th>Step</th><th>Duration (s)</th></tr></thead><tbody><tr><td>1</td><td>1</td></tr><tr><td>2</td><td>3</td></tr><tr><td>3</td><td>1</td></tr><tr><td>4</td><td>1</td></tr><tr><td>5</td><td>1</td></tr><tr><td>6</td><td>23</td></tr><tr><td>7</td><td>42</td></tr><tr><td>8</td><td>0</td></tr><tr><td>9</td><td>0</td></tr><tr><td>10</td><td>0</td></tr><tr><td>11</td><td>0</td></tr><tr><td>12</td><td>0</td></tr><tr><td>13</td><td>0</td></tr></tbody></table>	Step	Duration (s)	1	1	2	3	3	1	4	1	5	1	6	23	7	42	8	0	9	0	10	0	11	0	12	0	13	0	<div>Steps</div> <div>Total - 13</div> <div>Pass - 6</div> <div>Fail - 1</div> <div>Skip - 6</div>	 <div>13</div>
Step		Duration (s)																													
1		1																													
2		3																													
3	1																														
4	1																														
5	1																														
6	23																														
7	42																														
8	0																														
9	0																														
10	0																														
11	0																														
12	0																														
13	0																														
<div>/ 5:21:40.661 pm // 5:22:52.268 pm /</div>																															
<div>As a user I want to verify admin can execute different actions on users.</div>																															
<div>@regression @sanity</div>																															

#	Step / Hook Details	Status	Duration
1	Given I am on HomePage & Login to the application	PASSED	0.379 s
2	When I click On Admin Tab	PASSED	2.588 s
3	Then I Verify System Users Text	PASSED	0.316 s
4	When I click On Add button	PASSED	0.353 s
5	Then I Verify Add User Text	PASSED	0.334 s
6	When I Select User Role Admin	PASSED	22.679 s
7	And I enter Employee Name Ananya Dash	FAILED	41.766 s
	<p>org.openqa.selenium.NoSuchElementException: no such element: Unable to locate element: {"method":"xpath","selector":"//*[@class='oxd-autocomplete-wrapper']/*[contains(text(),'Goutam Ganesh')]"} (Session info: chrome=120.0.6099.72) For documentation on this error, please visit: https://www.selenium.dev/documentation/webdriver/troubleshooting/errors#no-such-element-exception Build info: version: '4.15.0', revision: '1d14b5521b' System info: os.name: 'Windows 11', os.arch: 'amd64', os.version: '10.0', java.version: '17.0.8' Driver info: org.openqa.selenium.chrome.ChromeDriver Command: [7a62cc3f1387d3ab1b92adc584f59066, findElement {using=xpath, value=//*[@class='oxd-autocomplete-wrapper']/*[contains(text(),'Goutam Ganesh')]}] Capabilities {acceptInsecureCerts: false, browserName: chrome, browserVersion: 120.0.6099.72, chrome: {chromedriverVersion: 120.0.6099.71 (9729082fe617..., userDataDir: C:\Users\jayni\AppData\Loca...}, fedcm:accounts: true, goog:chromeOptions: {debuggerAddress: localhost:62478}, networkConnectionEnabled: false, pageLoadStrategy: normal, platformName: windows, proxy: Proxy(), se:cdp: ws://localhost:62478/devtoo..., se:cdpVersion: 120.0.6099.72, setWindowRect: true, strictFileInteractability: false, timeouts: {implicit: 0, pageLoad: 300000, script: 30000}, unhandledPromptBehavior: dismiss and notify, webauthn:extension:credBlob: true, webauthn:extension:largeBlob: true, webauthn:extension:minPinLength: true, webauthn:extension:prf: true, webauthn:virtualAuthenticators: true} Session ID: 7a62cc3f1387d3ab1b92adc584f59066</p> <p>at java.base/jdk.internal.reflect.NativeConstructorAccessorImpl.newInstance0(Native Method) at java.base/jdk.internal.reflect.NativeConstructorAccessorImpl.newInstance(NativeConstructorAccessorImpl.java:77) at java.base/jdk.internal.reflect.DelegatingConstructorAccessorImpl.newInstance(DelegatingConstructorAccessorImpl.java:45) at java.base/java.lang.reflect.Constructor.newInstanceWithCaller(Constructor.java:499) at java.base/java.lang.reflect.Constructor.newInstance(Constructor.java:480) at org.openqa.selenium.remote.codec.w3c.W3CHttpResponseCodec.createException(W3CHttpResponseCodec.java:200) at org.openqa.selenium.remote.codec.w3c.W3CHttpResponseCodec.decode(W3CHttpResponseCodec.java:133) at org.openqa.selenium.remote.codec.w3c.W3CHttpResponseCodec.decode(W3CHttpResponseCodec.java:52) at org.openqa.selenium.remote.HttpCommandExecutor.execute(HttpCommandExecutor.java:191) at org.openqa.selenium.remote.service.DriverCommandExecutor.invokeExecute(DriverCommandExecutor.java:200) at org.openqa.selenium.remote.service.DriverCommandExecutor.execute(DriverCommandExecutor.java:175)</p>		

#	Step / Hook Details	Status	Duration
	<pre> at org.openqa.selenium.remote.RemoteWebDriver.execute(RemoteWebDriver.java:607) at org.openqa.selenium.remote.ElementLocation\$ElementFinder\$2.findElement(ElementLocation.java:165) at org.openqa.selenium.remote.ElementLocation.findElement(ElementLocation.java:59) at org.openqa.selenium.remote.RemoteWebDriver.findElement(RemoteWebDriver.java:364) at org.openqa.selenium.remote.RemoteWebDriver.findElement(RemoteWebDriver.java:358) at org.openqa.selenium.support.pagefactory.DefaultElementLocator.findElement(DefaultElementLocator.java:68) at org.openqa.selenium.support.pagefactory.internal.LocatingElementHandler.invoke(LocatingElementHandler.java:38) at jdk.proxy2/jdk.proxy2.\$Proxy29.click(Unknown Source) at com.orangehrmlive.demo.utility.Utility.clickOnElement(Utility.java:50) at com.orangehrmlive.demo.pages.ViewSystemUsersPage.enterEmp(ViewSystemUsersPage.java:97) at com.orangehrmlive.demo.steps.UserTestSteps.iEnterEmployeeNameAnanyaDash(UserTestSteps.java:48) at ?.I enter Employee Name Ananya Dash(file:///C:/Users/jayni/IdeaProjects/project-2-orange-hrm-sw-6/src/test/resources/features/usertest.feature:13) * Not displayable characters are replaced by '?'. </pre>		
8	And I enter User name	SKIPPED	0.000 s
9	And I Select status Disable	SKIPPED	0.000 s
10	And I enter password	SKIPPED	0.000 s
11	And I enter Confirm Password	SKIPPED	0.000 s
12	And I click On Save Button	SKIPPED	0.000 s
13	Then I verify message Successfully Saved	SKIPPED	0.000 s
	AFTER - com.orangehrmlive.demo.steps.Hooks.tearDown(io.cucumber.java.Scenario)	PASSED	0.939 s
	Admin should be able to add users		
			

Admin should be able to search the user created and verify it.

<div>PASSED</div> <div>DURATION - 29.502 s</div>	<div><table border="1"><thead><tr><th>Step</th><th>Duration (s)</th></tr></thead><tbody><tr><td>1</td><td>1.5</td></tr><tr><td>2</td><td>1.5</td></tr><tr><td>3</td><td>0.5</td></tr><tr><td>4</td><td>0.5</td></tr><tr><td>5</td><td>1.5</td></tr><tr><td>6</td><td>22.0</td></tr><tr><td>7</td><td>0.5</td></tr><tr><td>8</td><td>0.5</td></tr></tbody></table></div>	Step	Duration (s)	1	1.5	2	1.5	3	0.5	4	0.5	5	1.5	6	22.0	7	0.5	8	0.5	<div>Steps</div> <div>Total - 8</div> <div>Pass - 8</div> <div>Fail - 0</div> <div>Skip - 0</div>	<div></div>
Step		Duration (s)																			
1		1.5																			
2		1.5																			
3	0.5																				
4	0.5																				
5	1.5																				
6	22.0																				
7	0.5																				
8	0.5																				
<div>/ 5:22:52.286 pm // 5:23:21.788 pm /</div>																					
<div>As a user I want to verify admin can execute different actions on users.</div>																					
<div>@smoke @regression</div>																					

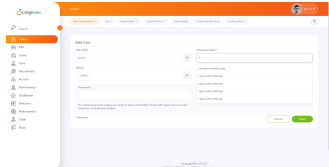
#	Step / Hook Details	Status	Duration
1	Given I am on HomePage & Login to the application	PASSED	1.239 s
2	When I click On Admin Tab	PASSED	1.220 s
3	Then I Verify System Users Text	PASSED	0.314 s
4	When I Enter username	PASSED	0.053 s
5	And I Select user role	PASSED	1.607 s
6	And I select status	PASSED	21.666 s
7	And I click on search	PASSED	0.056 s
8	Then I should see the user in the list	PASSED	0.304 s

Admin should be able to delete the user record.

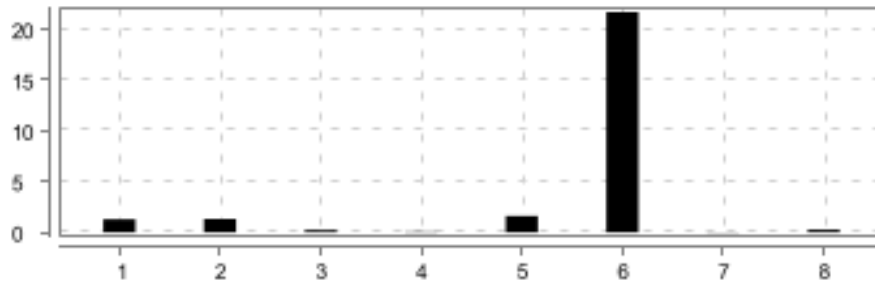
<div>FAILED</div> <div>DURATION - 1 m 11.055 s</div>	<table border="1"><caption>Step Durations (Estimated)</caption><thead><tr><th>Step</th><th>Duration (s)</th></tr></thead><tbody><tr><td>1</td><td>1</td></tr><tr><td>2</td><td>1</td></tr><tr><td>3</td><td>0.5</td></tr><tr><td>4</td><td>0.5</td></tr><tr><td>5</td><td>0.5</td></tr><tr><td>6</td><td>23</td></tr><tr><td>7</td><td>41</td></tr><tr><td>8</td><td>0</td></tr><tr><td>9</td><td>0</td></tr><tr><td>10</td><td>0</td></tr><tr><td>11</td><td>0</td></tr><tr><td>12</td><td>0</td></tr><tr><td>13</td><td>0</td></tr><tr><td>14</td><td>0</td></tr><tr><td>15</td><td>0</td></tr></tbody></table>	Step	Duration (s)	1	1	2	1	3	0.5	4	0.5	5	0.5	6	23	7	41	8	0	9	0	10	0	11	0	12	0	13	0	14	0	15	0	<div>Steps</div> <div>Total - 20</div> <div>Pass - 6</div> <div>Fail - 1</div> <div>Skip - 13</div> <div></div>
Step		Duration (s)																																
1		1																																
2		1																																
3	0.5																																	
4	0.5																																	
5	0.5																																	
6	23																																	
7	41																																	
8	0																																	
9	0																																	
10	0																																	
11	0																																	
12	0																																	
13	0																																	
14	0																																	
15	0																																	
<div>/ 5:23:21.792 pm // 5:24:32.847 pm /</div>																																		
<div>As a user I want to verify admin can execute different actions on users.</div>																																		
<div>@regression</div>																																		

#	Step / Hook Details	Status	Duration
1	Given I am on HomePage & Login to the application	PASSED	1.274 s
2	When I click On Admin Tab	PASSED	1.497 s
3	Then I Verify System Users Text	PASSED	0.289 s
4	When I click On Add button	PASSED	0.300 s
5	Then I Verify Add User Text	PASSED	0.289 s

#	Step / Hook Details	Status	Duration
6	When I Select User Role Admin	PASSED	22.691 s
7	And I enter Employee Name Ananya Dash <pre> org.openqa.selenium.NoSuchElementException: no such element: Unable to locate element: {"method":"xpath","selector":"//*[@class='oxd-autocomplete-wrapper']/*[contains(text(),'Goutam Ganesh')]"} (Session info: chrome=120.0.6099.72) For documentation on this error, please visit: https://www.selenium.dev/documentation/webdriver/troubleshooting/errors#no-such-element-exception Build info: version: '4.15.0', revision: '1d14b5521b' System info: os.name: 'Windows 11', os.arch: 'amd64', os.version: '10.0', java.version: '17.0.8' Driver info: org.openqa.selenium.chrome.ChromeDriver Command: [bb000b87ffe449e3fa08d78daa5a0005, findElement {using=xpath, value=//*[@class='oxd-autocomplete-wrapper']/*[contains(text(),'Goutam Ganesh')]] Capabilities {acceptInsecureCerts: false, browserName: chrome, browserVersion: 120.0.6099.72, chrome: {chromedriverVersion: 120.0.6099.71 (9729082fe617..., userDataDir: C:\Users\jayni\AppData\Loca...}, fedcm:accounts: true, goog:chromeOptions: {debuggerAddress: localhost:62738}, networkConnectionEnabled: false, pageLoadStrategy: normal, platformName: windows, proxy: Proxy(), se:cdp: ws://localhost:62738/devtoo..., se:cdpVersion: 120.0.6099.72, setWindowRect: true, strictFileInteractability: false, timeouts: {implicit: 0, pageLoad: 300000, script: 30000}, unhandledPromptBehavior: dismiss and notify, webauthn:extension:credBlob: true, webauthn:extension:largeBlob: true, webauthn:extension:minPinLength: true, webauthn:extension:prf: true, webauthn:virtualAuthenticators: true} Session ID: bb000b87ffe449e3fa08d78daa5a0005 at java.base/jdk.internal.reflect.NativeConstructorAccessorImpl.newInstance0(Native Method) at java.base/jdk.internal.reflect.NativeConstructorAccessorImpl.newInstance(NativeConstructorAccessorImpl.java:77) at java.base/jdk.internal.reflect.DelegatingConstructorAccessorImpl.newInstance(DelegatingConstructorAccessorImpl.java:45) at java.base/java.lang.reflect.Constructor.newInstanceWithCaller(Constructor.java:499) at java.base/java.lang.reflect.Constructor.newInstance(Constructor.java:480) at org.openqa.selenium.remote.codec.w3c.W3CHttpResponseCodec.createException(W3CHttpResponseCodec.java:200) at org.openqa.selenium.remote.codec.w3c.W3CHttpResponseCodec.decode(W3CHttpResponseCodec.java:133) at org.openqa.selenium.remote.codec.w3c.W3CHttpResponseCodec.decode(W3CHttpResponseCodec.java:52) at org.openqa.selenium.remote.HttpCommandExecutor.execute(HttpCommandExecutor.java:191) at org.openqa.selenium.remote.service.DriverCommandExecutor.invokeExecute(DriverCommandExecutor.java:200) at org.openqa.selenium.remote.service.DriverCommandExecutor.execute(DriverCommandExecutor.java:175) at org.openqa.selenium.remote.RemoteWebDriver.execute(RemoteWebDriver.java:607) at org.openqa.selenium.remote.ElementLocation\$ElementFinder\$2.findElement(ElementLocation.java:165) at org.openqa.selenium.remote.ElementLocation.findElement(ElementLocation.java:59) at org.openqa.selenium.remote.RemoteWebDriver.findElement(RemoteWebDriver.java:364) at org.openqa.selenium.remote.RemoteWebDriver.findElement(RemoteWebDriver.java:358) at org.openqa.selenium.support.pagefactory.DefaultElementLocator.findElement(DefaultElementLocator.java:68) at org.openqa.selenium.support.pagefactory.internal.LocatingElementHandler.invoke(LocatingElementHandler.java:38) at jdk.proxy2/jdk.proxy2.\$Proxy29.click(Unknown Source) at com.orangehrmlive.demo.utility.Utility.clickOnElement(Utility.java:50) at com.orangehrmlive.demo.pages.ViewSystemUsersPage.enterEmp(ViewSystemUsersPage.java:97) at com.orangehrmlive.demo.steps.UserTestSteps.iEnterEmployeeNameAnanyaDash(UserTestSteps.java:48) at ?.I enter Employee Name Ananya Dash(file:///C:/Users/jayni/IdeaProjects/project-2-orange-hrm-sw-6/src/test/resources/features/usertest.feature:39) * Not displayable characters are replaced by '?'. </pre>	FAILED	41.695 s
8	And I enter User name	SKIPPED	0.000 s
9	And I select status enable	SKIPPED	0.000 s

#	Step / Hook Details	Status	Duration
10	And I enter password	SKIPPED	0.000 s
11	And I enter Confirm Password	SKIPPED	0.000 s
12	And I click On Save Button	SKIPPED	0.000 s
13	And I search for user	SKIPPED	0.000 s
14	And I select user role	SKIPPED	0.000 s
15	And I select the status	SKIPPED	0.000 s
16	And I click on Search	SKIPPED	0.000 s
17	And I click on check box	SKIPPED	0.000 s
18	And I click delete	SKIPPED	0.000 s
19	And I click ok on pop up	SKIPPED	0.000 s
20	Then I should see message Successfully Deleted	SKIPPED	0.000 s
	AFTER - com.orangehrmlive.demo.steps.Hooks.tearDown(io.cucumber.java.Scenario)	PASSED	0.814 s
	Admin should be able to delete the user record.		
			

I want to search for deleted record to ensure it is not found.

PASSED		DURATION - 29.112 s	
/ 5:24:32.857 pm // 5:25:01.969 pm /			
As a user I want to verify admin can execute different actions on users.			
@regression			
			Steps Total - 8 Pass - 8 Fail - 0 Skip - 0

#	Step / Hook Details	Status	Duration
1	Given I am on HomePage & Login to the application	PASSED	1.285 s
2	When I click On Admin Tab	PASSED	1.330 s
3	Then I Verify System Users Text	PASSED	0.234 s
4	When I search for user	PASSED	0.080 s

#	Step / Hook Details	Status	Duration
5	And I select user role	PASSED	1.606 s
6	And I select its status	PASSED	21.708 s
7	And I click search	PASSED	0.048 s
8	Then I see message No Record Found	PASSED	0.260 s