

CAR
INSURANCE
POLICIES

0.51

Average of claim_freq

37.54K

Count of claim_amt

194K

Sum of claim_amt

240.18K

Average of household_income

16K

Sum of kids_driving

Education

- ☐ Bachelors
- ☐ High School
- ☐ Masters
- ☐ PhD

gender

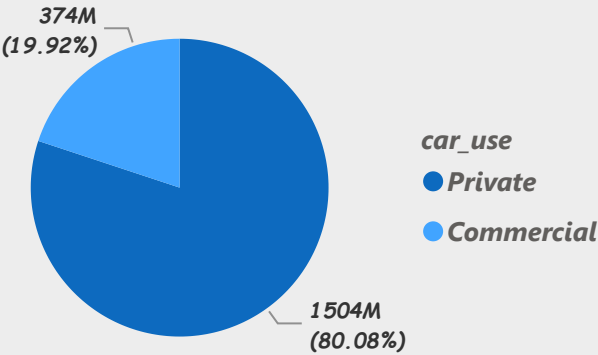
- ☐ Female
- ☐ Male

marital_st...

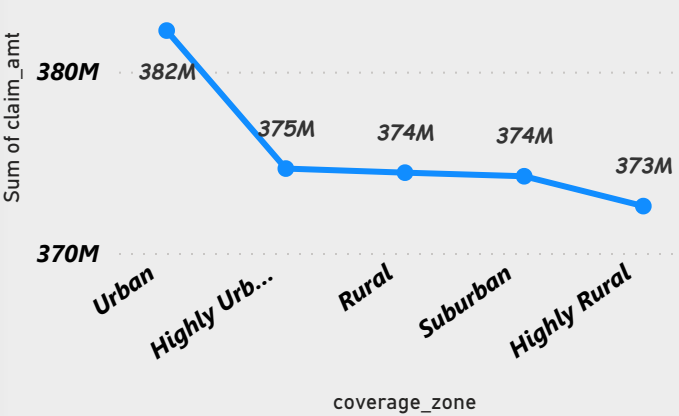
- ☐ Single
- ☐ Seperated
- ☐ Married
- ☐ Divorced

TOP VALUES
BY MAKE
AND MODEL.

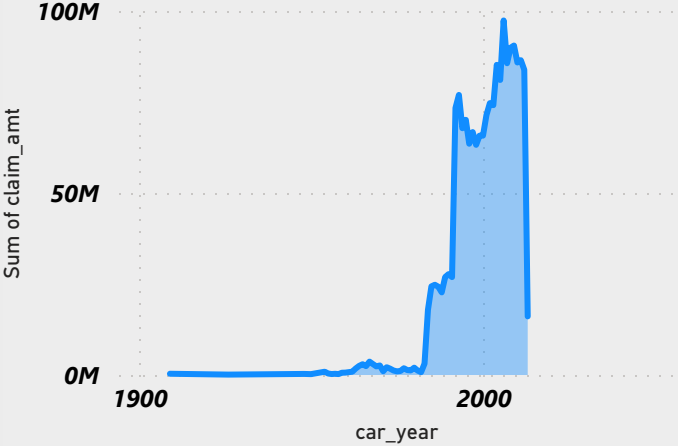
Sum of claim_amt by car_use



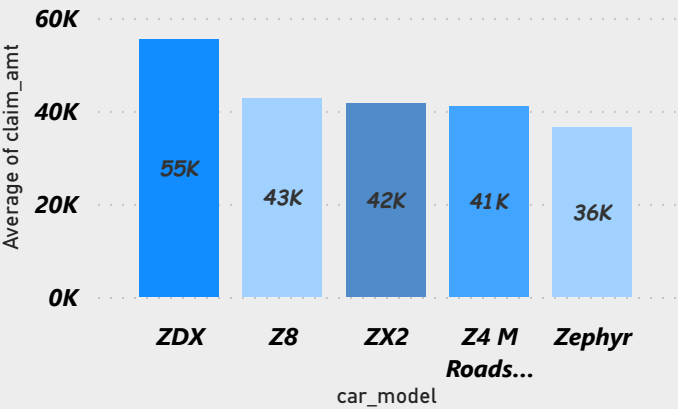
Sum of claim_amt by coverage_zone



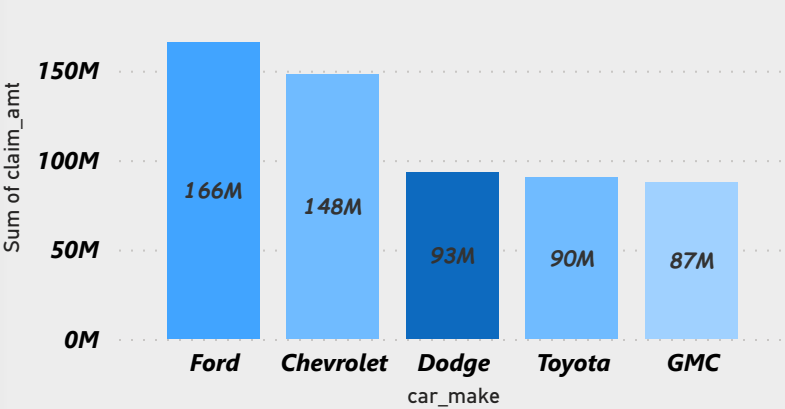
Sum of claim_amt by car_year



Average of claim_amt by car_model



Sum of claim_amt by car_make



Sum of claim_freq by car_model

