

Credit Card Transactions Report

Silver

Blue

Gold

Platinum

Week_Start_Date

All

Medium

Low

High

Q4

Q3

Q2

Q1

F

M

55M

Total Revenue

8M

Total Interest_Earned

45M

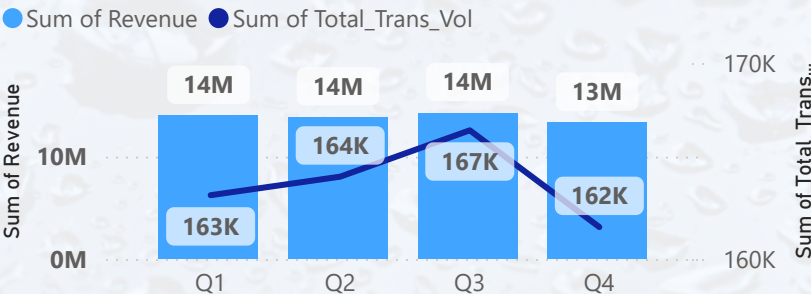
Total Trans. Amount

656K

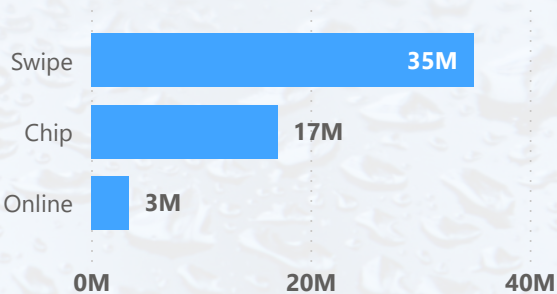
Total Trans. Count

Card_Category	Sum of Revenue	Sum of Total_Trans_Amt	Sum of Interest_Earned
Platinum	1135608	953314	16
Gold	2454072	2024078	37
Silver	5586332	4586746	81
Blue	46139398	36957875	649
Total	55315410	44522013	784

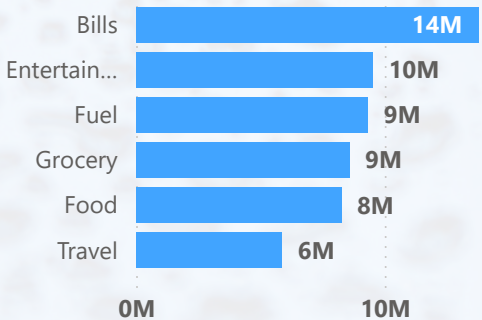
QTR Revenue and Total Trans. Count



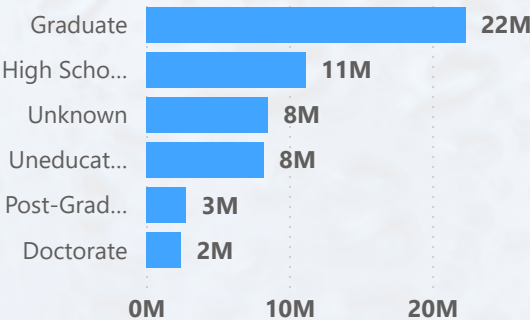
Revenue by Transaction Type



Revenue by Expenditure Type



Revenue by Education Type



Revenue by Job Type



Revenue by Card Type

