

Sample Superstore Profit Report

- ☐ Alabama
- ☐ Arizona
- ☐ Arkansas
- ☐ California
- ☐ Colorado
- ☐ Connecticut
- ☐ Delaware
- ☐ District of Columbia
- ☐ Florida
- ☐ Georgia
- ☐ Idaho
- ☐ Illinois
- ☐ Indiana
- ☐ Iowa
- ☐ Kansas
- ☐ Kentucky
- ☐ Louisiana
- ☐ Maine
- ☐ Maryland
- ☐ Massachusetts

Sum of Sales

2.30M

Sum of Profit

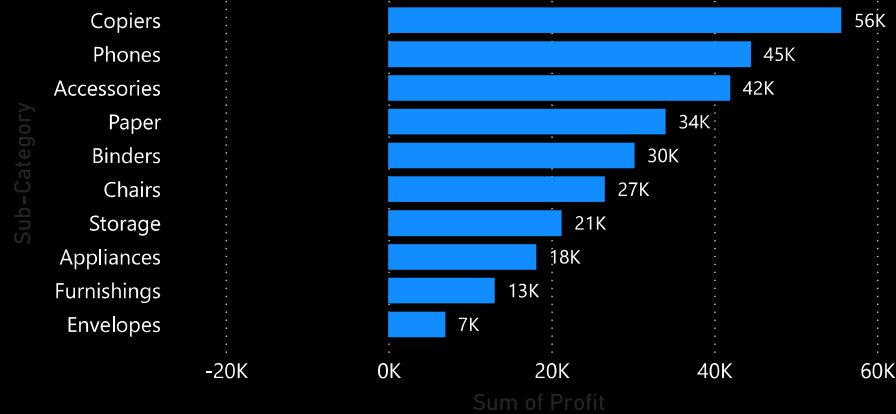
286.40K

Sum of Quantity

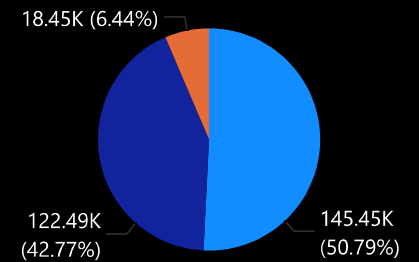
38K

| Sub-Category | Central | East | South | West | Total |
|--------------|-------------|-------------|-------------|-------------|--------------|
| Accessories | 33,956.08 | 45,033.37 | 27,276.75 | 61,114.12 | 1,67,380.32 |
| Appliances | 23,582.03 | 34,188.47 | 19,525.33 | 30,236.34 | 1,07,532.16 |
| Art | 5,765.34 | 7,485.76 | 4,655.62 | 9,212.07 | 27,118.79 |
| Binders | 56,923.28 | 53,498.00 | 37,030.34 | 55,961.11 | 2,03,412.73 |
| Bookcases | 24,157.18 | 43,819.33 | 10,899.36 | 36,004.12 | 1,14,880.00 |
| Chairs | 85,230.65 | 96,260.68 | 45,176.45 | 1,01,781.33 | 3,28,449.10 |
| Copiers | 37,259.57 | 53,219.46 | 9,299.76 | 49,749.24 | 1,49,528.03 |
| Total | 5,01,239.89 | 6,78,781.24 | 3,91,721.91 | 7,25,457.82 | 22,97,200.86 |

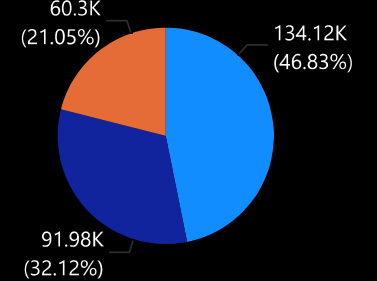
Profit by Sub-Category



Profite By Category



Profite By Segment



Profite By Region

