

CREDIT CARD

WEEKLY STATUS

REPORT

Credit Card Transaction Report

Total Revenue
55.3M

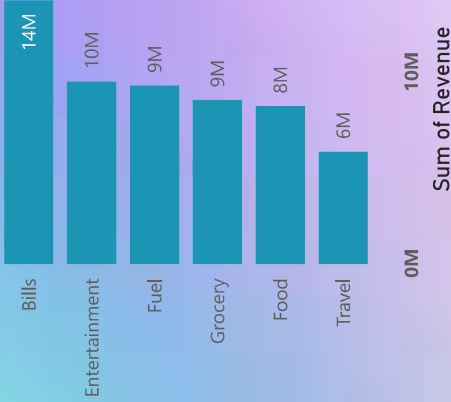
Total Interest
7.8M

Transaction
Count
655.7K

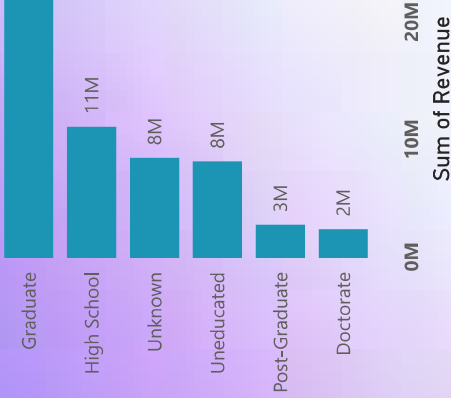
Transaction
Amount
44.5M

card_category	Sum of Revenue	Sum of interest_earned	Sum of annual_fees
Blue	46139398	64,95,887.74	2685635
Gold	2454072	3,73,784.16	56210
Platinum	1135608	1,61,629.05	20665
Silver	5586332	8,12,081.28	187505
Total	55315410	78,43,382.23	2950015

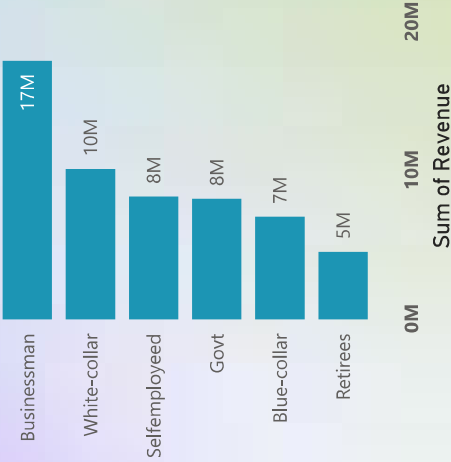
Revenue By Expenditure Type



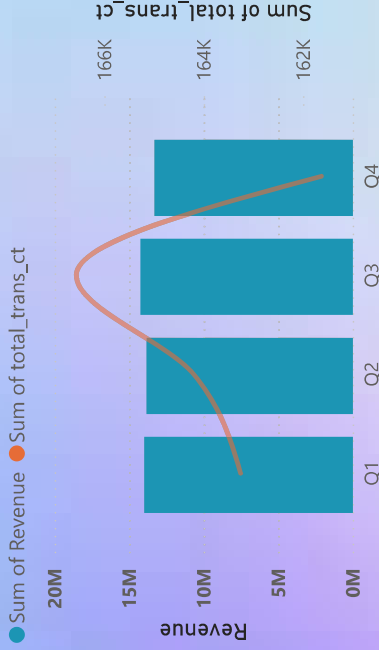
Revenue by Education Level



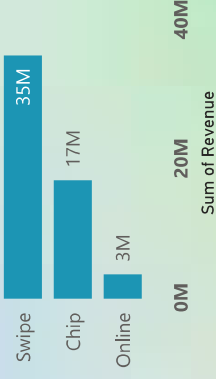
Revenue By Customer Job



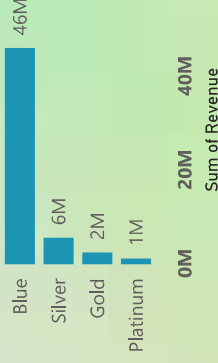
Qtr Revenue and Transaction Count



Revenue by Use Chip



Revenue By Card Category



Credit Card Customer Report

Total Revenue
55.3M

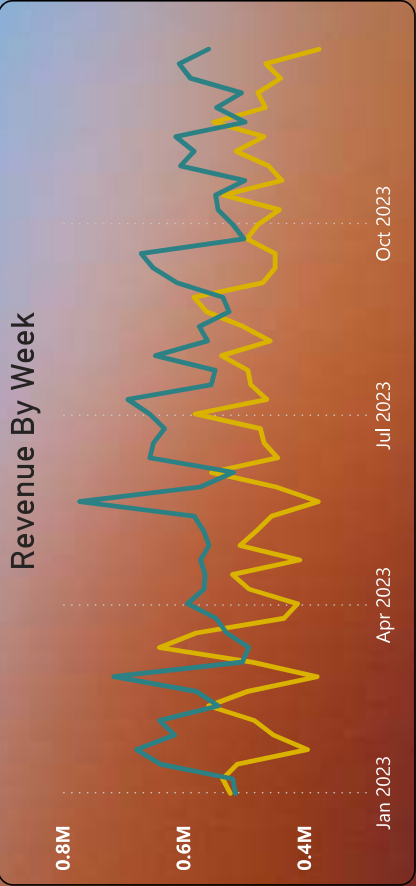
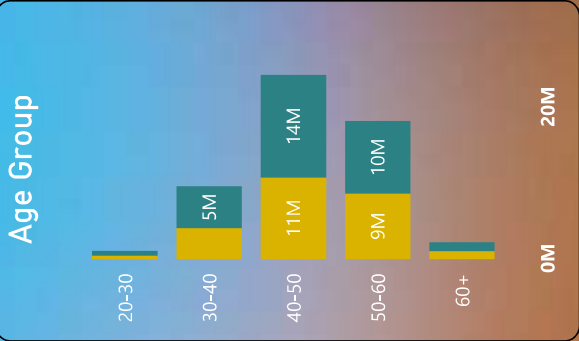
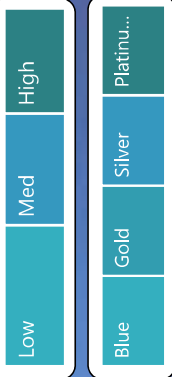
Total Interest
7.8M

Transaction Count
575.9M

Transaction Amount
44.5M

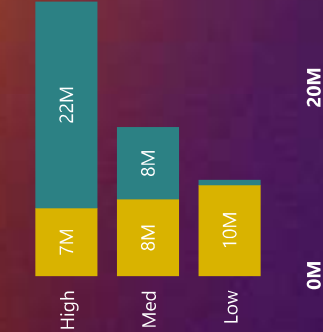
Q4 Q3 Q2 Q1

All

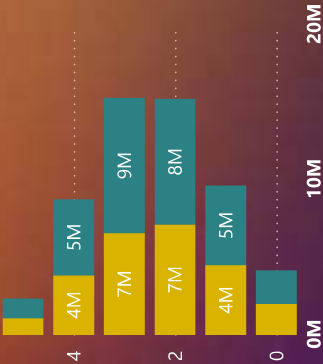


customer_job	Sum of Revenue	Sum of total_trans_amt	Sum of income
Blue-collar	6904279	548838	72262158
Businessman	17387832	14285412	186959919
Govt	8111701	6507875	88773989
Retirees	4535184	3623120	48675030
Selfemployed	8261758	6395026	75313288
White-collar	10114656	8221742	103930055
Total	55315410	44522013	575914439


Salary Group



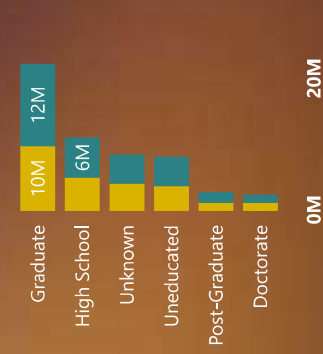
Dependent Count



Marital Status



Education Level



Top 5 States

