

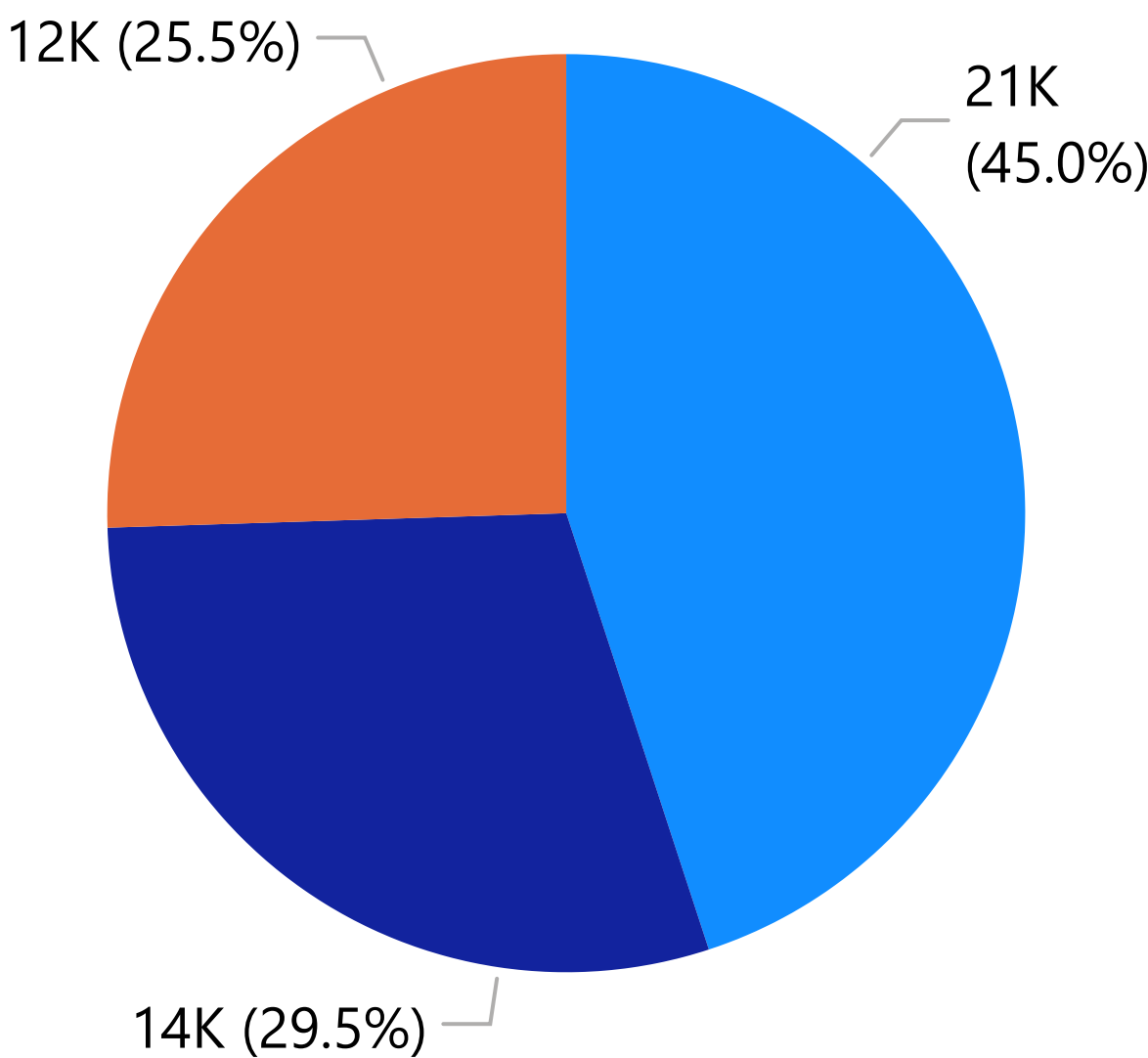
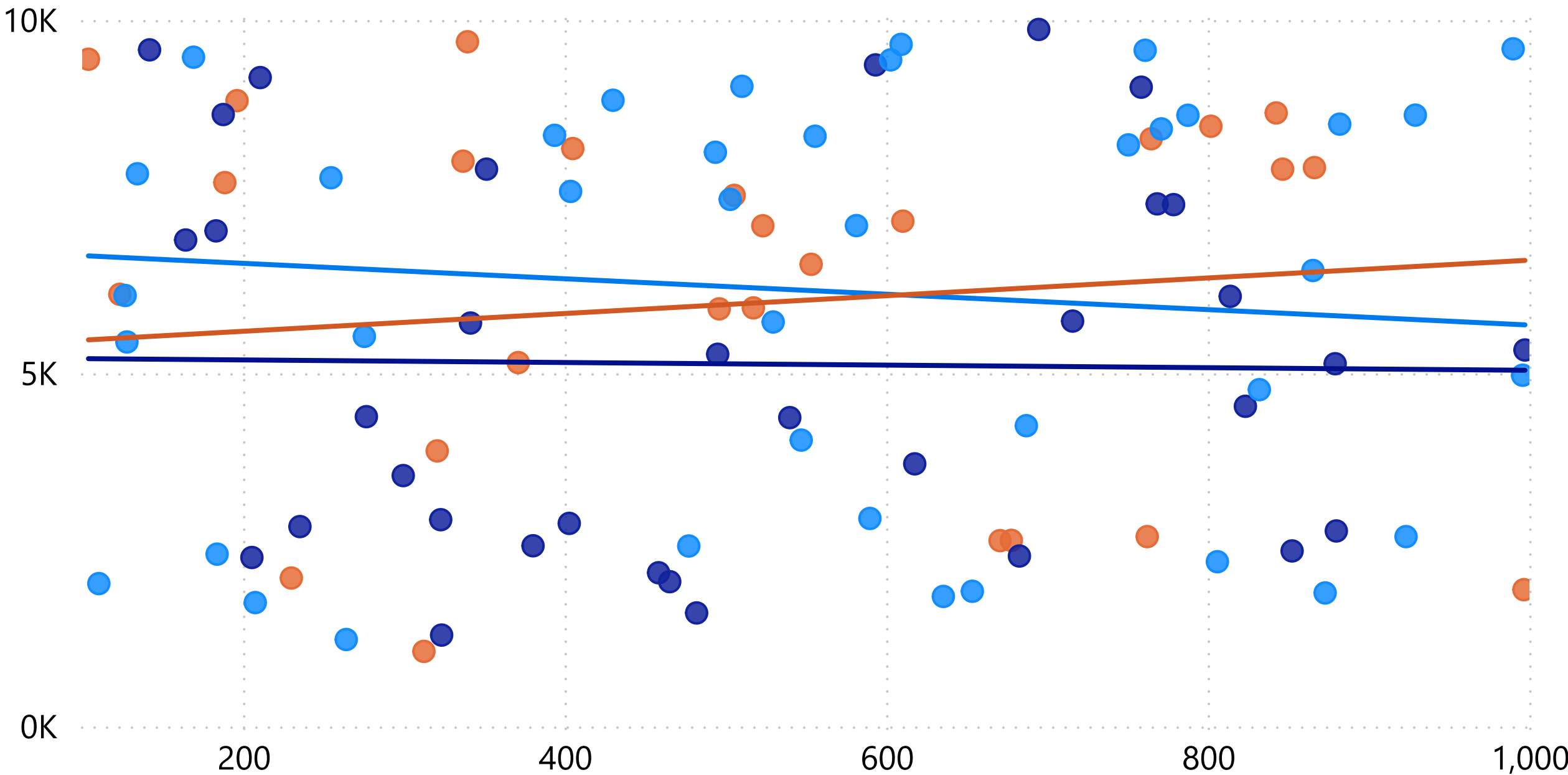
# Supply Chain Dashboard

## Revenue Generated by Different Product Types

## Sales by Product Type

Product Type

Product type cosmetics haircare skincare



Product type

skincare

haircare

cosmetics

All



Shipping Carrier

All



Customer Types

All



Location

All



## Revenue Generated by Sale of Product to customers

Product type	cosmetics		haircare		skincare		Total
Customer demographics	No. of products sold	Net Revenue generated	No. of products sold	Net Revenue generated	No. of products sold	Net Revenue generated	No. of products
Female	4K	69.55K	1K	12.72K	8K	79.24K	
Male	2K	21.39K	2K	50.60K	3K	54.64K	
Non-binary	3K	26.24K	3K	38.97K	5K	51.16K	
Unknown	3K	44.35K	8K	72.16K	5K	56.58K	
Total	12K	161.52K	14K	174.46K	21K	241.63K	

No. of Available products

4840

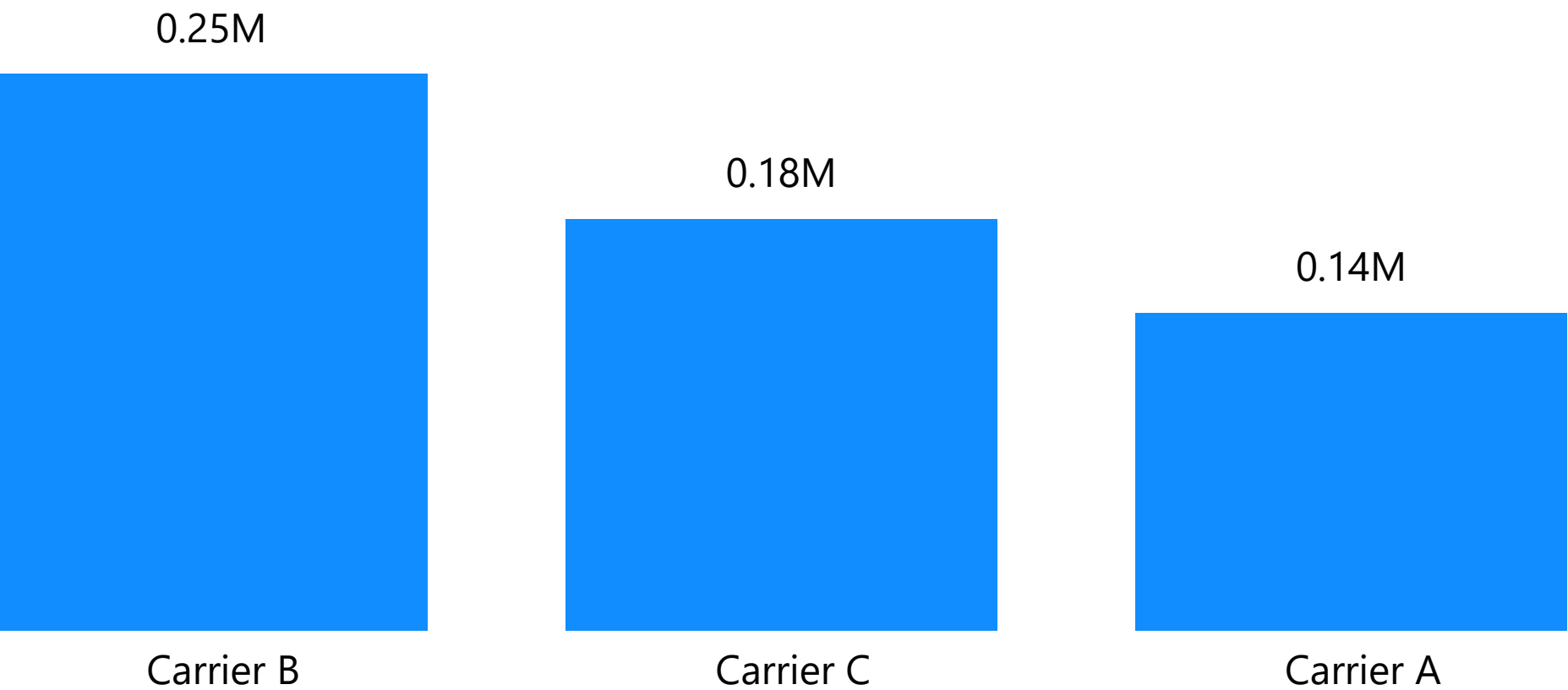
Level of Product

4777

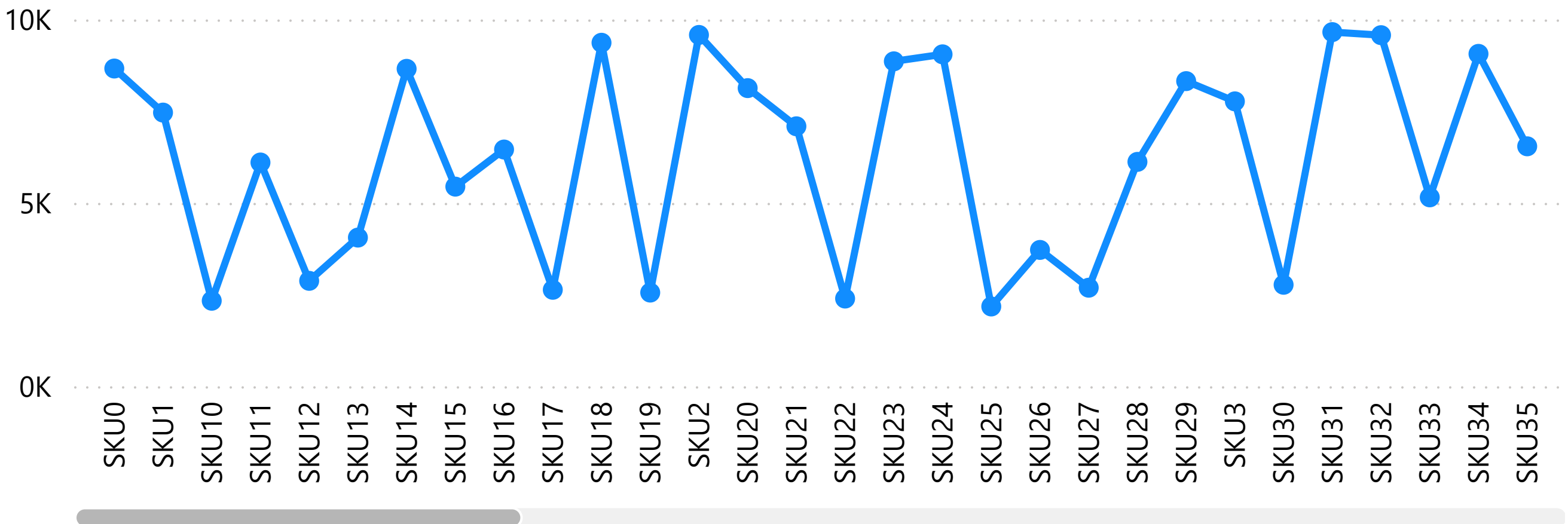
Total Number of Quantities  
Ordered

4922

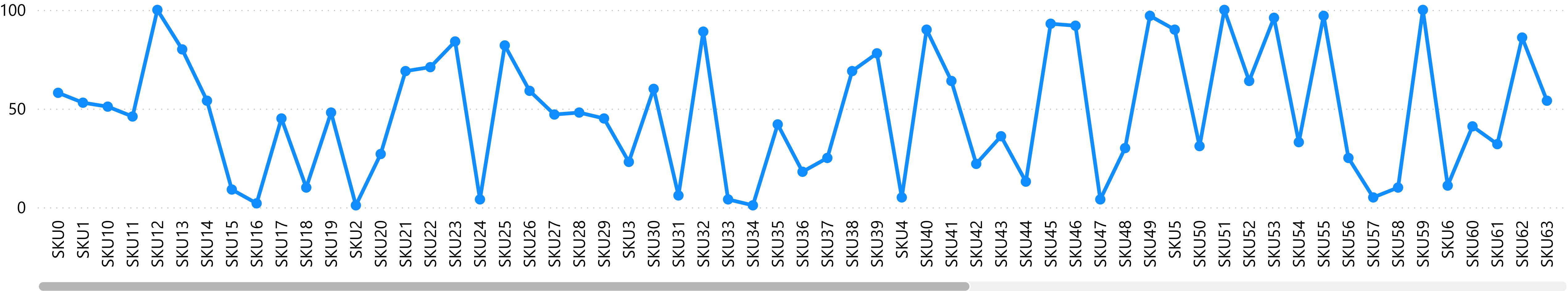
Total Revenue by Shipping Carrier



Revenue Generated by SKU



Stock Levels by SKU



Shipping Cost by Carrier

Carrier C

Carrier B

Carrier A

Cost Distribution by Transportation Mode

7.1K (13.4%)

16.05K (30.3%)

14.6K (27.6%)

15.17K (28.7%)

Transportation modes

Road

Rail

Air

Sea

SKU

All

Transportation Modes

All

Total Cost of Supplier

Supplier name	Route A	Route B	Route C	Total
Supplier 1	4,283.6	7,271.3	3,966.1	15,521.0
Supplier 2	5,490.9	4,525.0	1,314.6	11,330.6
Supplier 3	1,955.5	4,115.6	960.9	7,032.0
Supplier 4	4,663.7	2,363.8	2,365.0	9,392.6
Supplier 5	4.482.0	3.763.6	1.402.8	9.648.4
Total	20,875.8	22,039.4	10,009.4	52,924.6

Location Wise Production Volumes

Location	Net Production volumes
Bangalore	7827
Chennai	11984
Delhi	8362
Kolkata	15451
Mumhai	13160
Total	56784

Order Quantity by SKU

Average Defect Rates by Product Type

93

skincare

84

haircare

50

cosmetics

Defect Rates by Transportation Mode

Road

Rail

Air

Sea

76.0 (33.4%)

64.9 (28.5%)

47.4 (20.8%)

39.4 (17.3%)

Product wise Price, Quantity Order and Sales

Product type	Net Price	Net Quantity Ordered	Number of products sold
cosmetics	1,491.39	1343	11757
haircare	1,564.49	1480	13611
skincare	1,890.37	2099	20731
Total	4,946.25	4922	46099

Revenue Generated by Different Customers

Unknown

Female

Male

Non-binary

173.1K (30.0%)

161.5K (28.0%)

126.6K (21.9%)

116.4K (20.1%)

Location Wise Shipping Cost and Time

Shipping carriers	Carrier A		Carrier B		Carrier C		Total	
Location	Net Shipping cost	Shipping time	Net Shipping cost	Shipping time	Net Shipping cost	Shipping time	Net Shipping cost	Shipping time
Bangalore	39.66	39	46.54	44	17.27	12	103.47	95
Chennai	36.76	37	28.01	50	29.01	33	93.78	120
Delhi	25.33	35	30.76	28	19.96	26	76.05	89
Kolkata	27.65	42	66.09	53	50.29	54	144.04	149
Mumbai	26.13	19	65.49	53	45.86	50	137.48	122
Total	155.54	172	236.90	228	162.38	175	554.81	575