

## Department Wise Profile

**4.9%**  
% Due for Promotion

**95.1%**  
% Not Due

**1353**  
On Service

Department

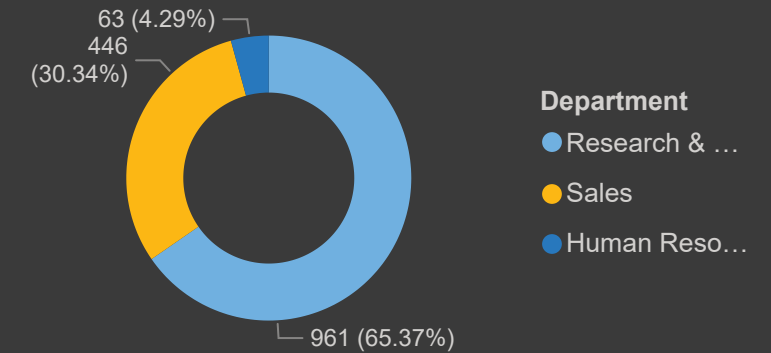
Human Resources

Research & Development

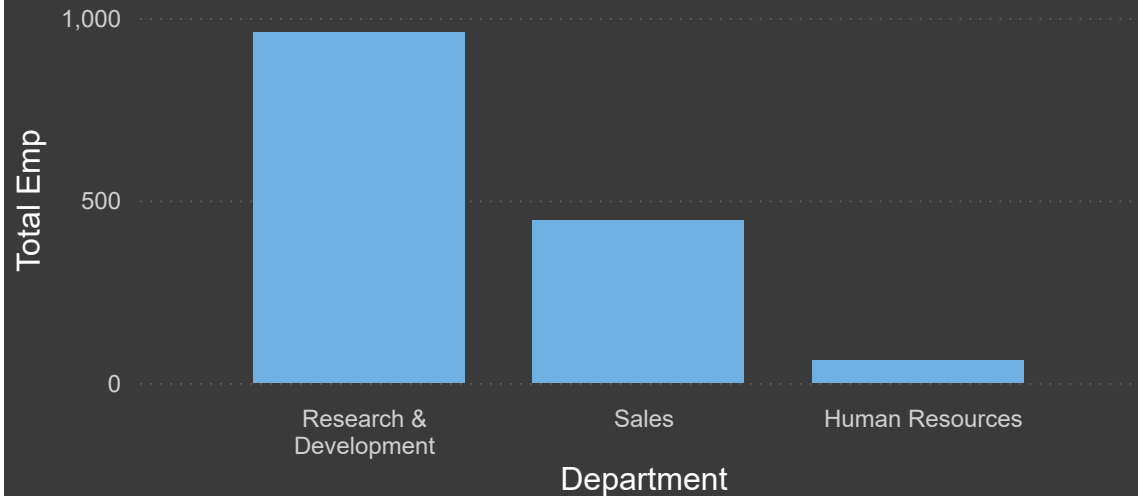
Sales

Department	Total Emp	Male	Female	On Service	Lay-Off	Due for Promotion	Not Due	% Male	% Female
Human Resources	63	43	20	56	7	2	61	68%	32%
Research & Development	961	582	379	887	74	47	914	61%	39%
Sales	446	257	189	410	36	23	423	58%	42%
Total	1470	882	588	1353	117	72	1398	60%	40%

Count of Employee name by Department



Total Emp by Department



Employee name	JobRole	Service Year	OverTime	Distance Status
Adelaide L Harrop	Healthcare Representative	20 years	No	Very Close
Agnes D Doud	Healthcare Representative	5 years	Yes	Very Close
Aiko Blossom	Healthcare Representative	17 years	No	Very Far
Aileen Hiltz	Healthcare Representative	8 years	Yes	Very Close
Alise O Baltzell	Healthcare Representative	10 years	No	Very Far
Andrea Rhymes	Healthcare Representative	9 years	No	Very Far
Anisha Jasmin	Healthcare Representative	3 years	No	Very Close
August C Navarette	Healthcare Representative	18 years	No	Very Close
Ben Lagrange	Healthcare Representative	7 years	No	Very Close
Bernarda E Gervais	Healthcare Representative	4 years	No	Close
Bert Q Lauritzen	Healthcare Representative	9 years	No	Very Close
Bert S Kinkade	Healthcare Representative	8 years	Yes	Close
Bertha E Harbison	Healthcare Representative	1 years	No	Close

HR Dashboard Full  
Insight

588

Female

40%

Female

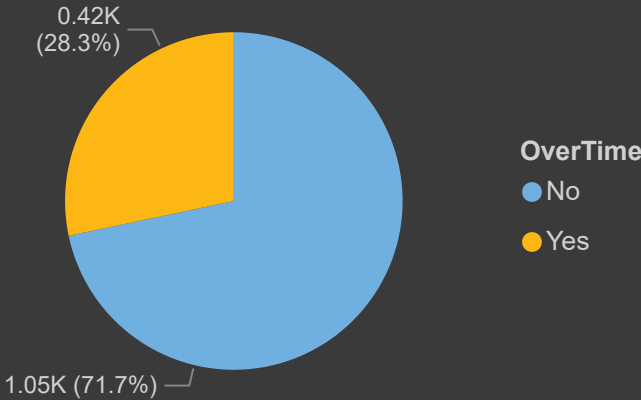
882

Male

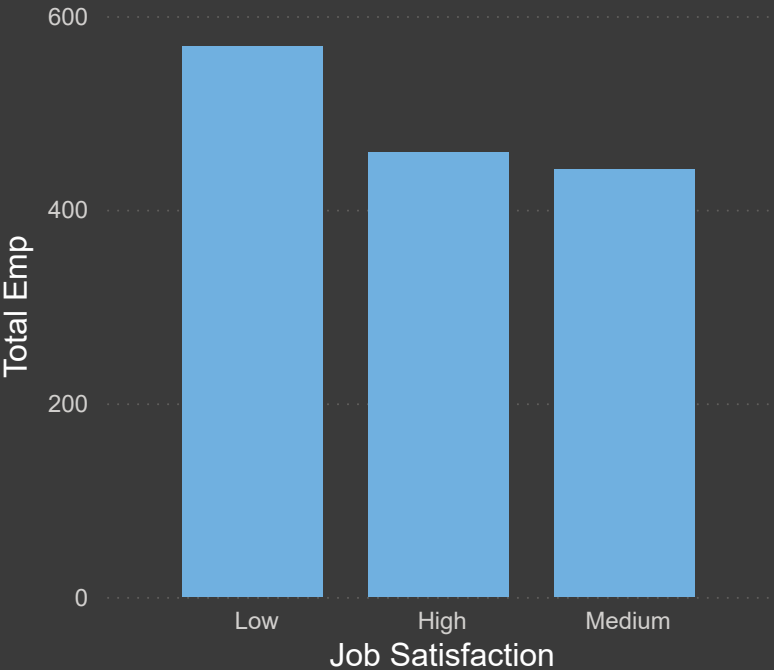
60%

Male

Total Emp by OverTime



Total Emp by Job Satisfaction



JobRole	Due for Promotion	Lay-Off
Healthcare Representative	16	13
Human Resources		1
Laboratory Technician	3	5
Manager	22	44
Manufacturing Director	4	9
Research Director	8	20
Research Scientist	3	5
Sales Executive	16	20
Sales Representative		0
Total	72	117

1470

Total Emp

Employee name	Due for Promotion
Adelaide L Harrop	1
Aiko Blossom	1
Alexis Q Grose	1
Aliza X Sammons	1
America V Lobel	1
Amiee Z Chaffins	1
Andrew Detweiler	1
Brendon E Mone	1
Buck H Rancourt	1
Candelaria Zajicek	1
Carlotta T Ryles	1
Carmelia E Bergeron	1
Total	72

Employee name	Lay-Off
Abbey Schindler	0
Abe J Macleod	0
Abe Morales	0
Abe X Paro	0
Abram Q Keffer	0
Abram S Manrique	0
Adalberto W Creek	1
Adam B Katzer	0
Adelaide L Harrop	1
Adele M Burnam	0
Adelia Abbas	0
Adelia U Villagomez	0
Total	117

# HR DATA ANALYSIS

882

Male

588

Female

1470

Total Emp

117

Lay-Off

60%

Male

40%

Female

72

Due for Promotion

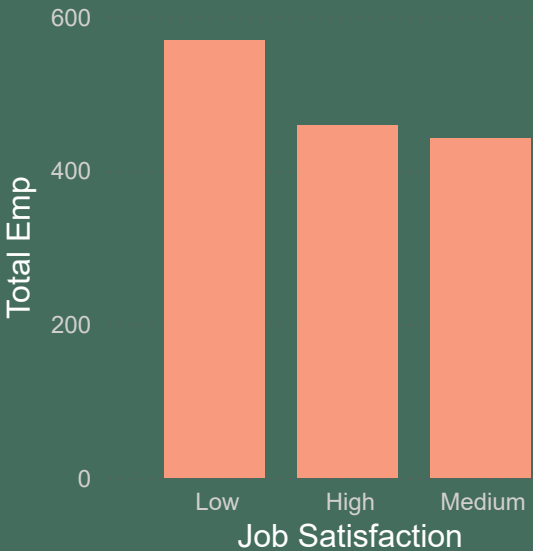
Monthly Income

10M

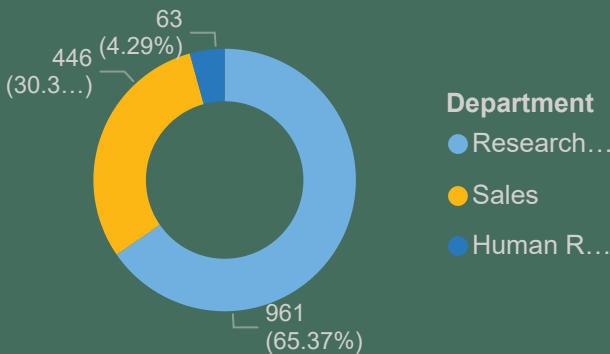
1353

On Service

Total Emp by Job Satisfaction



Count of Employee name by Department



Employee name	JobRole	Service Year	OverTime	Distance	Status
Adelaide L Harrop	Healthcare Representative	20 years	No	Very Close	A
Agnes D Doud	Healthcare Representative	5 years	Yes	Very Close	A
Aiko Blossom	Healthcare Representative	17 years	No	Very Far	A
Aileen Hiltz	Healthcare Representative	8 years	Yes	Very Close	A
Alise O Baltzell	Healthcare Representative	10 years	No	Very Far	A
Andrea Rhymes	Healthcare Representative	9 years	No	Very Far	A
Anisha Jasmin	Healthcare Representative	3 years	No	Very Close	A
August C Navarette	Healthcare Representative	18 years	No	Very Close	A
Ben Lagrange	Healthcare Representative	7 years	No	Very Close	B
Bernarda E Gervais	Healthcare Representative	4 years	No	Close	B
Bert Q Lauritzen	Healthcare Representative	9 years	No	Very Close	B
Bert S Kinkade	Healthcare Representative	8 years	Yes	Close	B