

Flexbox Cheatsheet

harshitap2003@gmail.com



To activate powers

`display: flex;` on flex container

Do you want rows or columns?

rows

columns

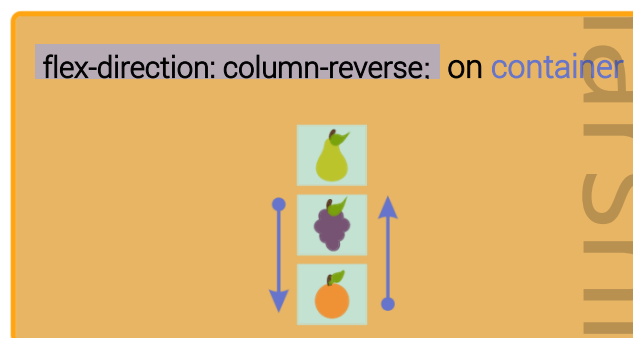
`flex-direction: row;` on container

`flex-direction: column;` on container

OR



OR



Do you want these items located at the beginning of the main axis?

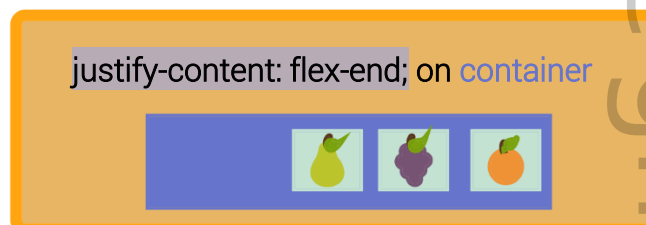
YES, beginning

OK, default value has you covered.

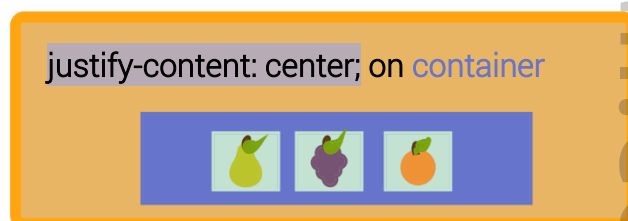


NO, other

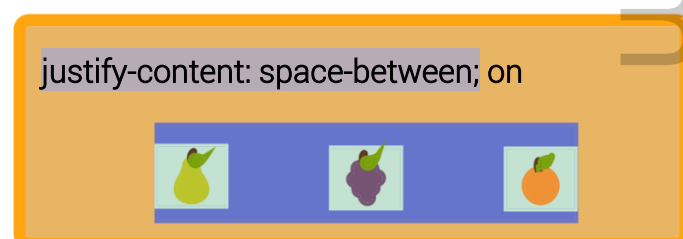
OK, use one of these



OR



OR



OR

`justify-content: space-around;` on container



Do you want the items on one line or to move to another when adjusting viewport?

One line

Move to another

OK, default value has you covered.

`flex-wrap: nowrap;` on container



OK, use one of these:

`flex-wrap: wrap;` on container



OR

`flex-wrap: wrap-reverse;` on container



How do you want these items laid out on the cross axis?

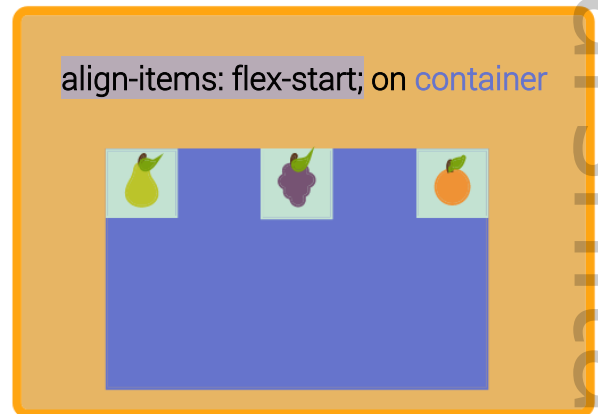
stretched

not stretched

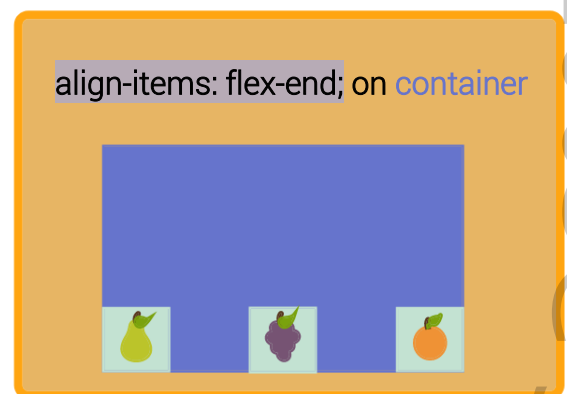
OK, default value has you covered.



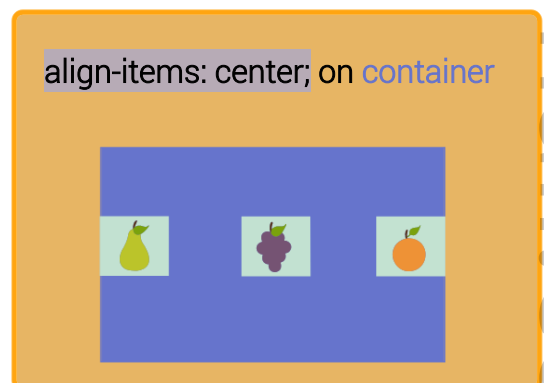
OK, use one of these:



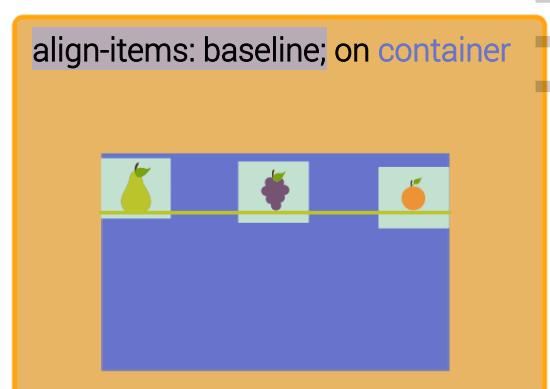
OR



OR



OR



If you have multiple lines of content, how do you want this aligned?

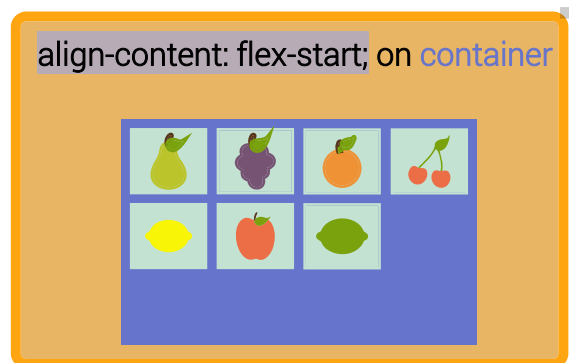
stretched

OK, default value has you covered.

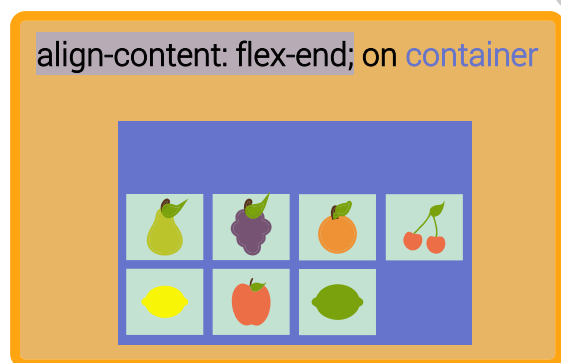


not stretched

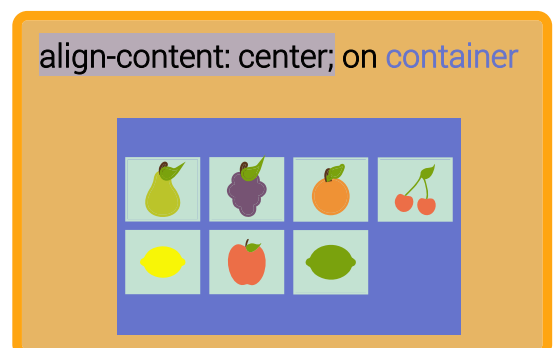
OK, use one of these:



OR



OR



align-content: space-between; on container



OR

align-content: space-around; on container



Do you want to change the order of the items?



Awesome, don't do anything.
That was easy.

OK, use these:

```
order: <whole number>; on item
```

Do you need some items to grow if necessary?



Awesome, don't do anything. That was easy.

OK, use these:

```
Flex-grow: <whole number>; on item
```


Do any of these items need to be aligned differently than the others?



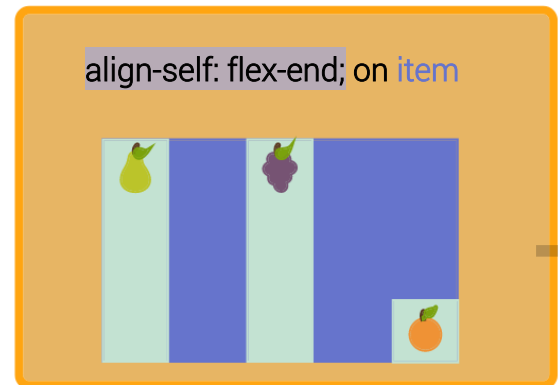
OK, you're done. That was super easy.

OK, use these:

```
align-self: flex-start; on item
```



OR



OR



OR



OR

