

## Sales Performance &amp; Growth Analysis Dashboard (2017-2021)



**Total Accounts**  
60



**Total Unit Sales**  
1480848



**Average 5YR CAGR**  
51.77%



**Account Types**  
4

## Yearly Sales

2017 2018 2019 2020 2021

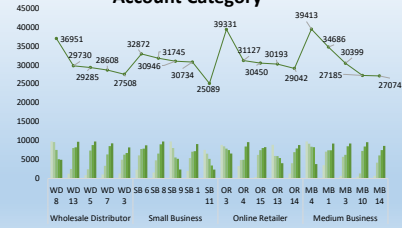


## Sales by Account Type

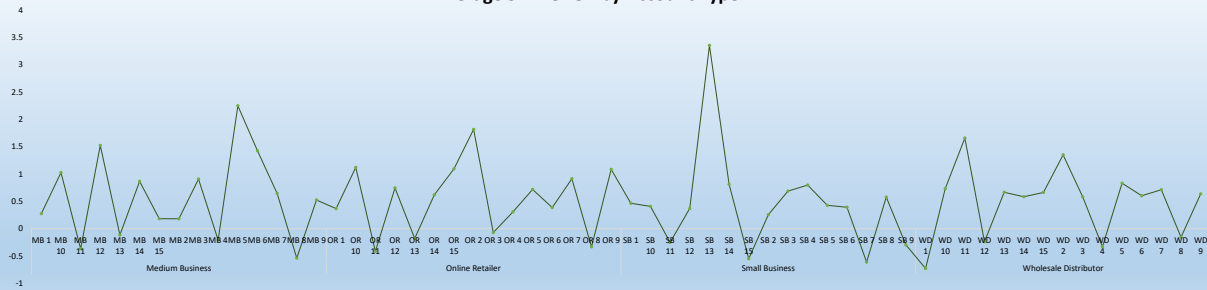
Medium ... Online Re... Small Bus... Wholosal...



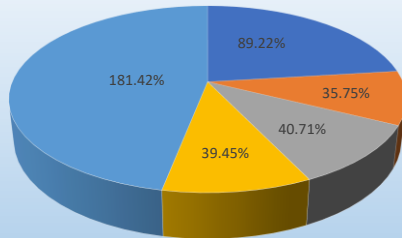
## 2017-2021 Top 5 Performers in Each Account Category



## Average 5 YR CAGR by Account Type



## Average 5-Year CAGR Distribution by Region



## Region

Bronx NY

Brooklyn NY

New York NY

Staten Island NY

Yonkers NY

## Account Type

Medium Business

Online Retailer

Small Business

Wholesale Distributor