



HR ANALYSTICS DASHBOARD

Department

Human Resources

Research & Development

Sales

Attrition by Gender

Female

Male

63

Count of EmpID

12

Sum of AttritionCount

19.05%

Attrition Rate

38

Average Age

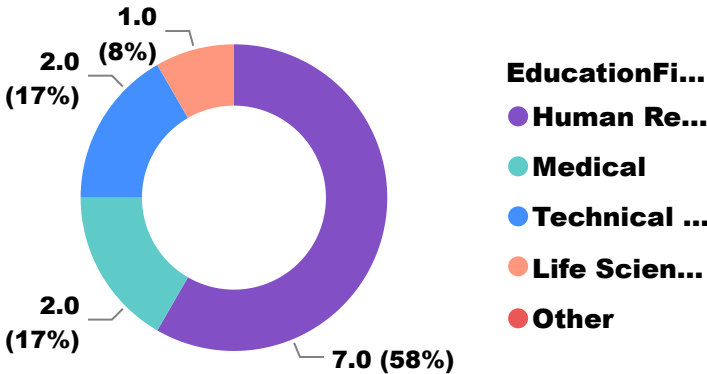
6.7K

Avg Income

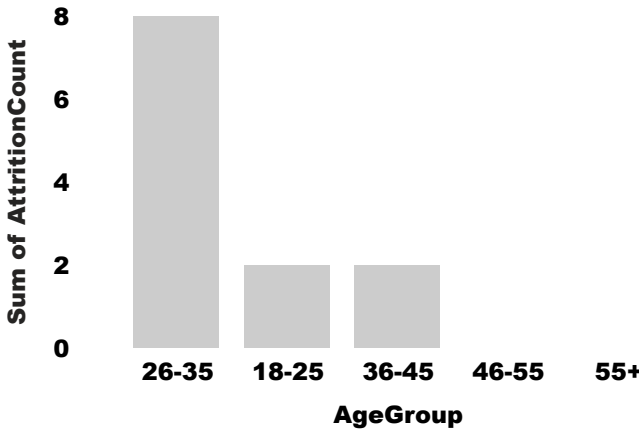
7.2

Avg Years

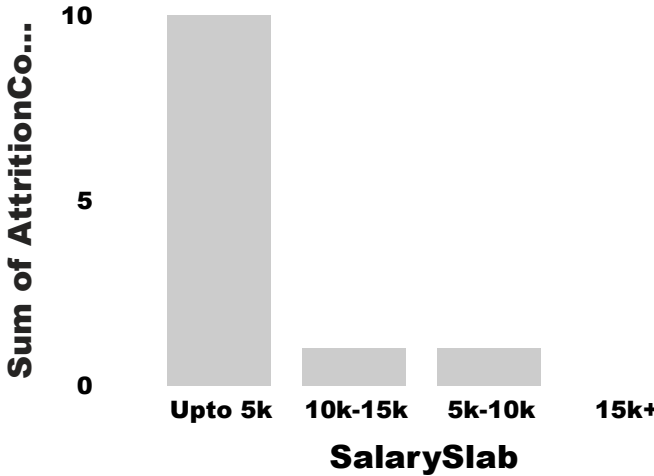
Attrition by EducationField



Attrition Age Group



Attrition Salary



| JobRole | 1 | 2 | 3 | 4 | Total |
|---------|---|---|---|---|-------|
| | | | | | 12 |
| | | | | | 0 |
| | 5 | 2 | 3 | 2 | 12 |

Attrition Age Group

