

FILTER PANEL

Outlet Location Type

All

Outlet Size

All

Item Type

All

\$1.20M

TOTAL SALES

\$141

AVG SALES

8523.0

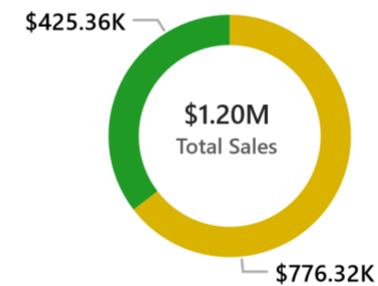
NO OF ITEMS

3.92

AVG RATINGS

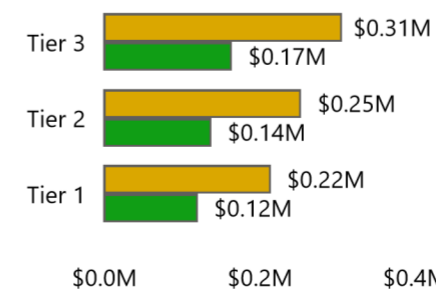
FAT CONTENT

● Low Fat ● Regular

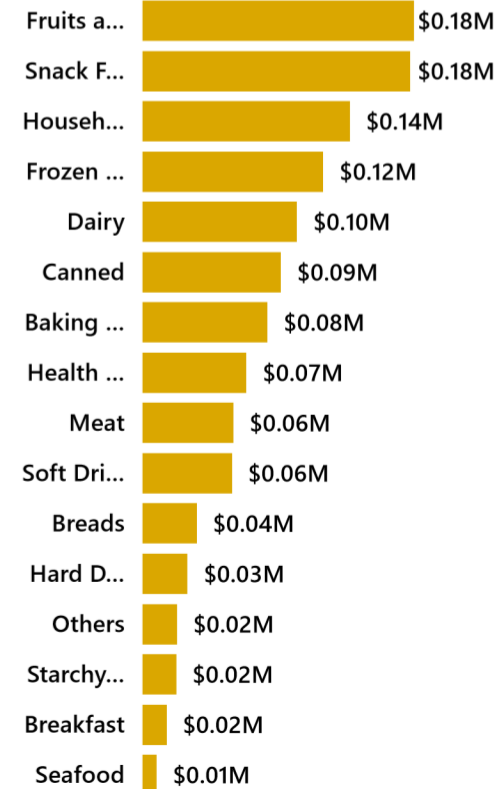


FAT BY OUTLET

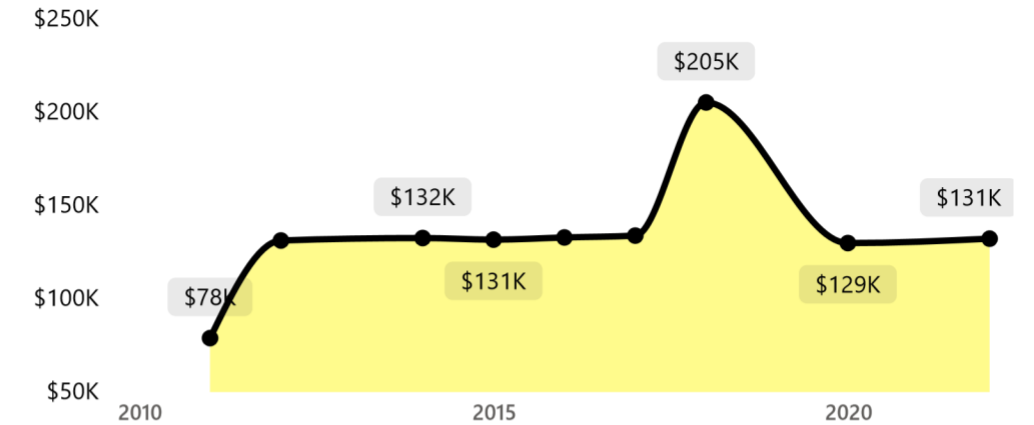
● Low Fat ● Regular



ITEM TYPE

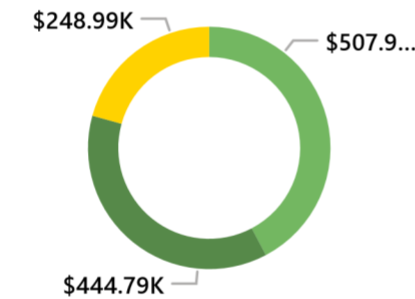


OUTLET ESTABLISHMENT

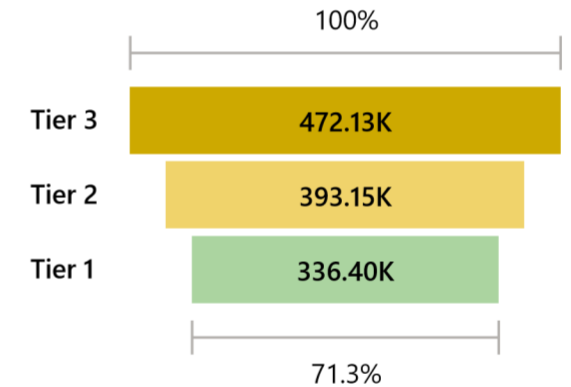


OUTLET SIZE

● Medium ● Small ● High



OUTLET LOCATION



OUTLET TYPE

Outlet Type	Total Sales	No of Items	Avg Sales	Avg Rating	Item Visibility
Supermarket Type2	\$131.48K	928	\$142	3.93	56.62
Grocery Store	\$151.94K	1083	\$140	3.93	113.57
Supermarket Type1	\$787.55K	5577	\$141	3.92	338.65
Supermarket Type3	\$130.71K	935	\$140	3.91	54.80