

blinkit

India's Last Minute App

FILTER PANAL

Outlet Location Type
All

Outlet Size
All

Item Type
All

\$1.20M

TOTAL SALES

\$141

AVG SALES

8523

NO OF ITEMS

3.9

AVG RATING

Total SalesAvg SalesNo of ItemsAvg Rating

Fat Content

Low FatRegular

\$425K

\$1M

Total Sales

\$776K

FAT BY OUTLET

Item...Low FatRegular

Tier 3

\$0.31M

\$0.17M

Tier 2

\$0.25M

\$0.14M

Tier 1

\$0.22M

\$0.12M

\$0.0M

\$0.2M

ITEM TYPES

Fruits and...\$0.18M

Snack Fo...\$0.18M

Household\$0.14M

Frozen Fo...\$0.12M

Dairy\$0.10M

Canned\$0.09M

Baking G...\$0.08M

Health an...\$0.07M

Meat\$0.06M

Soft Drinks\$0.06M

Breads\$0.04M

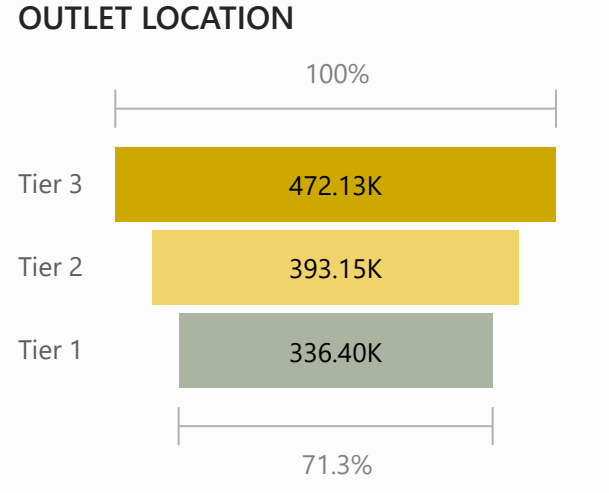
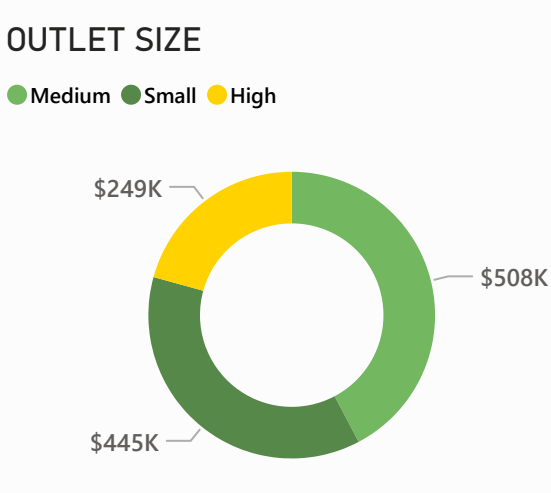
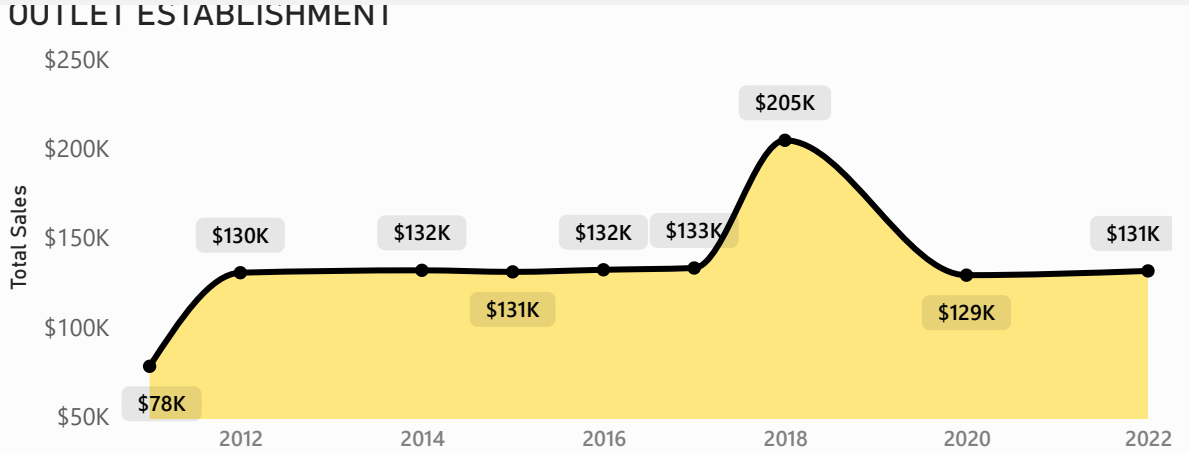
Hard Drin...\$0.03M

Others\$0.02M

Starchy F...\$0.02M

Breakfast\$0.02M

Seafood\$0.01M



OUTLET TYPE

Outlet Type	Total Sales	No of Items	Avg Sales	Avg Rating	Item Visibility
Grocery Store	\$152K	1083	\$140	4	0.10
Supermarket Type1	\$788K	5577	\$141	4	0.06
Supermarket Type2	\$131K	928	\$142	4	0.06
Supermarket Type3	\$131K	935	\$140	4	0.06