



# HR ANALYTICS DASHBOARD

Human  
Resources

Research &  
Development

Sales

## Attrition by Gender

Male  
150

Female  
87

Total Employee

1470

Attrition

237

Attrition Rate

16.1%

Avg Age

37

Avg Salary

6.5K

Avg Years

7.0

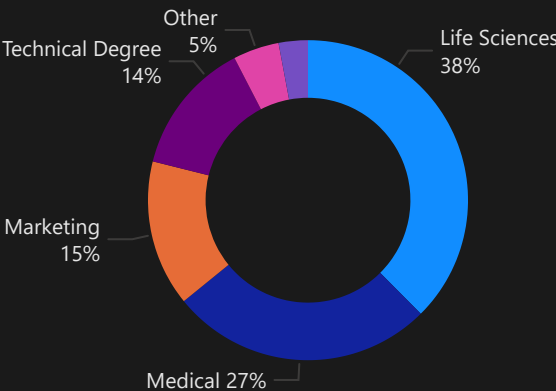
## Attrition by Job Role



## Attrition By Job Role & Satisfaction Score

JobRole	1	2	3	4	Total
Sales Representative	7	10	9	7	33
Sales Executive	16	9	18	14	57
Research Scientist	13	10	15	9	47
Research Director	0	1	1	0	2
Manufacturing Director	2	2	4	2	10
Manager	1	2	1	1	5
Laboratory Technician	20	8	21	13	62
Human Resources	5	2	3	2	12
Healthcare Representative	2	2	1	4	9
Total	66	46	73	52	237

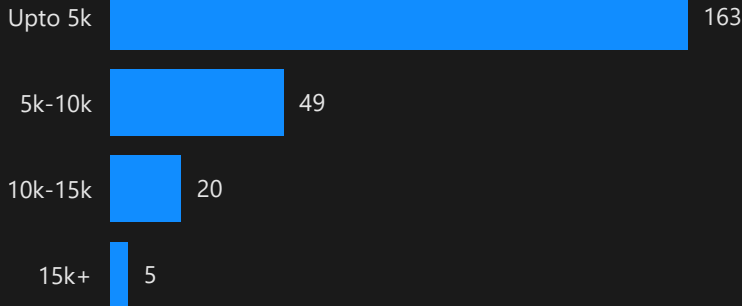
## Attrition by Education



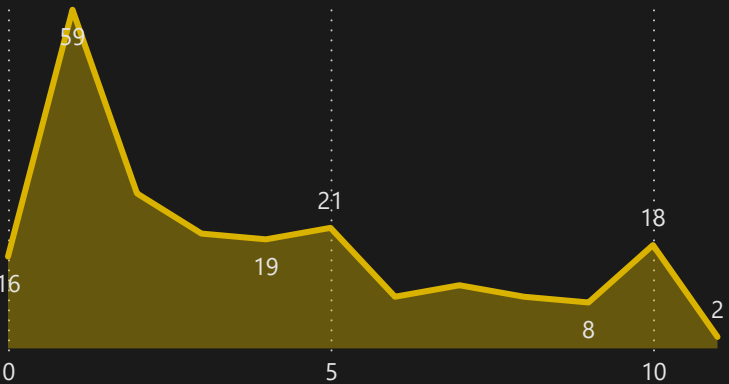
## Top 5 Employees

Emp ID	Department	Job Role	Years At Company	Age	Gender
RM099	Sales	Sales Executive	37	58	Male
RM1117	Sales	Manager	36	55	Male
RM127	Research & Development	Healthcare Representative	40	58	Female
RM271	Research & Development	Manager	36	55	Male
RM562	Sales	Manager	34	52	Male

## Attrition by Salary Slab



## Attrition by Year At Company



## Attrition by Age

