

”How a country can attain sustainable growth ”.

Factors a country should focus on to sustain GDP/ Capita.

Factors Affecting GDP/Capita

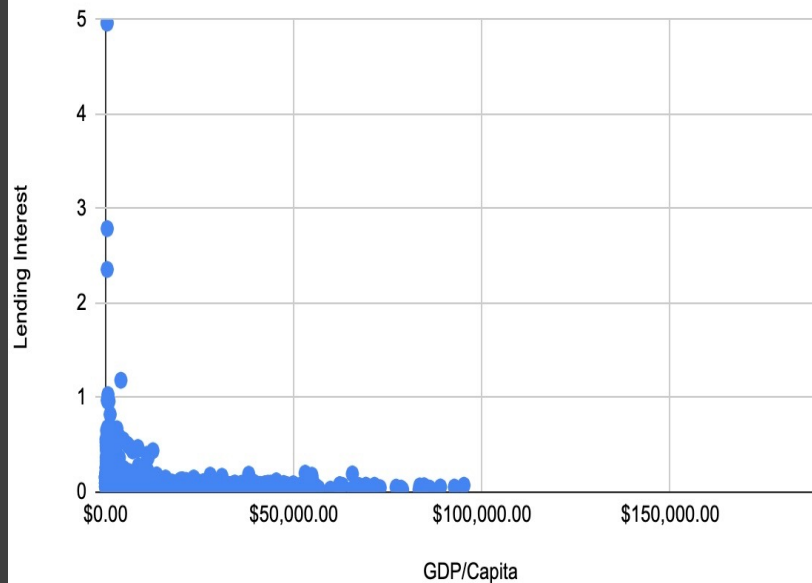
- The Organisation for Economic Co-operation and Development is creating a department under its name which will focus on how a country can attain sustainable growth.
- Data from 2000 to 2012 of different region of Africa, Asia, Europe, Middle East, Oceania, The Americas has taken.
- We see that GDP/Capita have a strong correlation with many factors.
- On an average Europe Region have max of GDP/Capita.
- Higher Health exp% GDP, higher the GDP/Capita.
- As Lending Interest increases the GDP/Capita decreases.
- GDP/Capita will be good as Health Exp/Capita increased.
- Energy have slightly positive impact on GDP/Capita.
- Higher the Birth Rate lesser the GDP/Capita.
- Higher the Infant Mortality Rate lesser the GDP/Capita.
- As Higher Life Expectancy of both Male and Female shows that GDP/Capita will increases.
- As Population 0-16 increases GDP/Capita decreases.
 - Population 15-64 increases GDP/Capita increases.
 - Population 65+ increases GDP/Capita increases.
- GDP/Capita increases as population in urban increases.
- Tourism Coming helping in increases the GDP/Capita.
- GDP/Capita decreases due to the increases Business tax Rate.

- Increase Days To Start Business GDP/Capita decreases.
- Ease Of Business increases GDP/Capita decreases.
- Hours to do Tax increases GDP/Capita decreases.
- Increases Internet Usage shows the higher growth in GDP/Capita.
- Mobile Phone usage increases GDP/Capita also increases.

Factors Affecting GDP/Capita

Lending Interest increases,
the GDP/Capita decreases.

Lending Interest vs. GDP/Capita



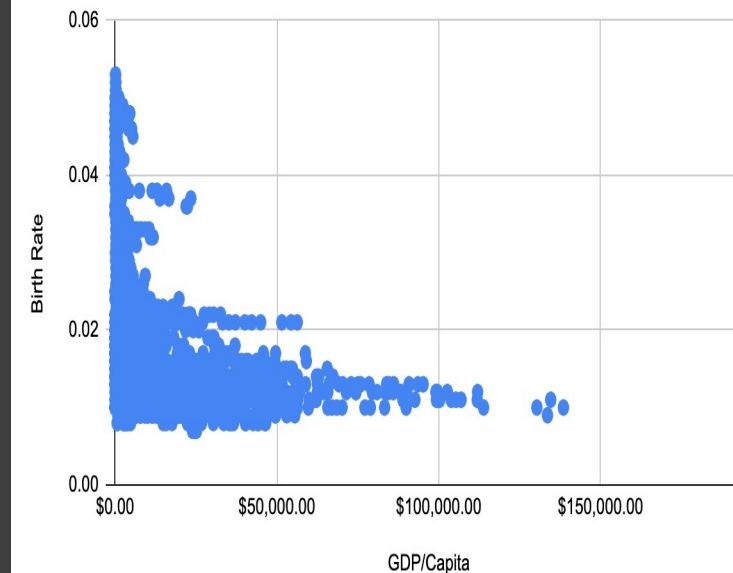
GDP/Capita will be good as
Health Exp/Capita increased.

Health Exp/Capita vs. GDP/Capita

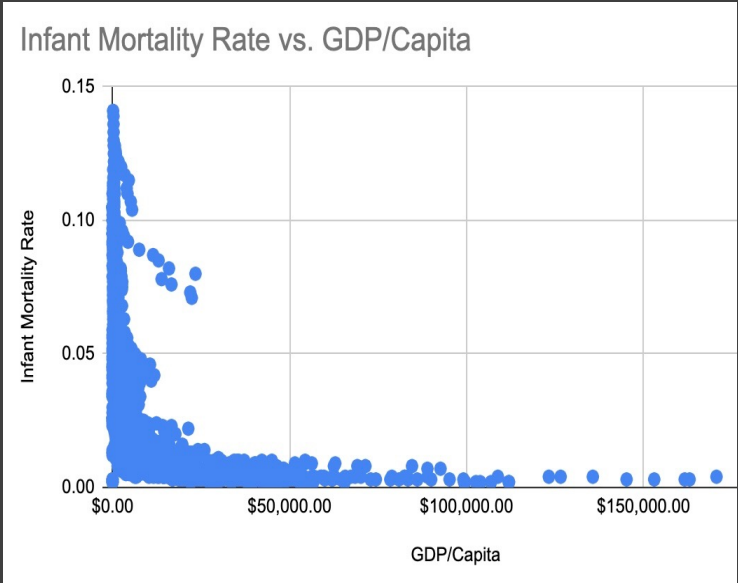


Higher the Birth Rate lesser
the GDP/Capita

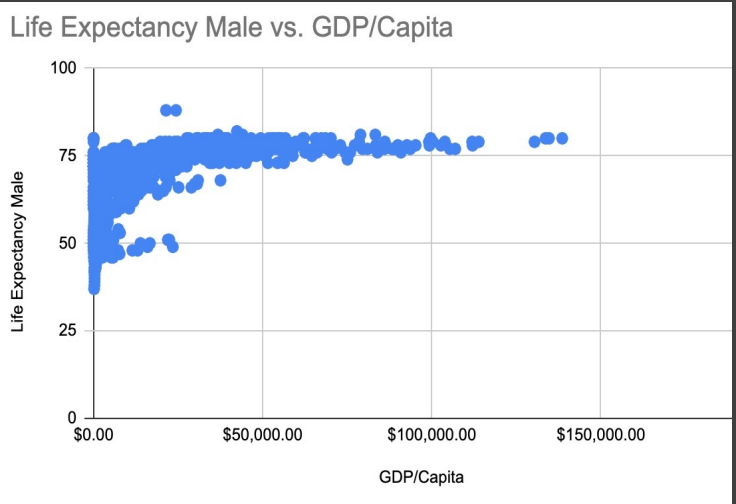
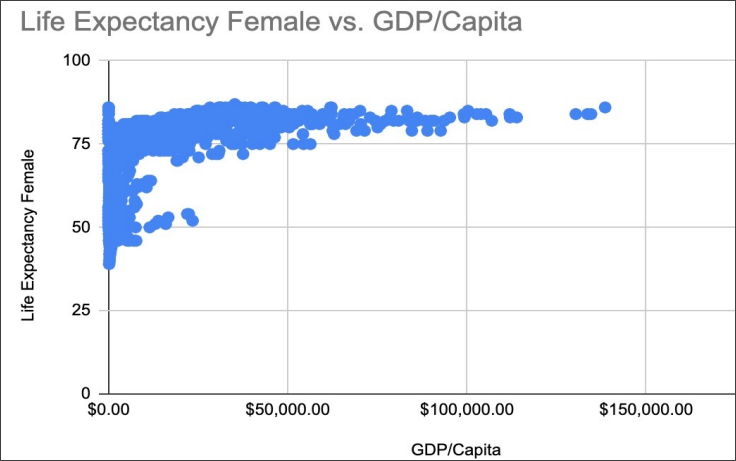
Birth Rate vs. GDP/Capita



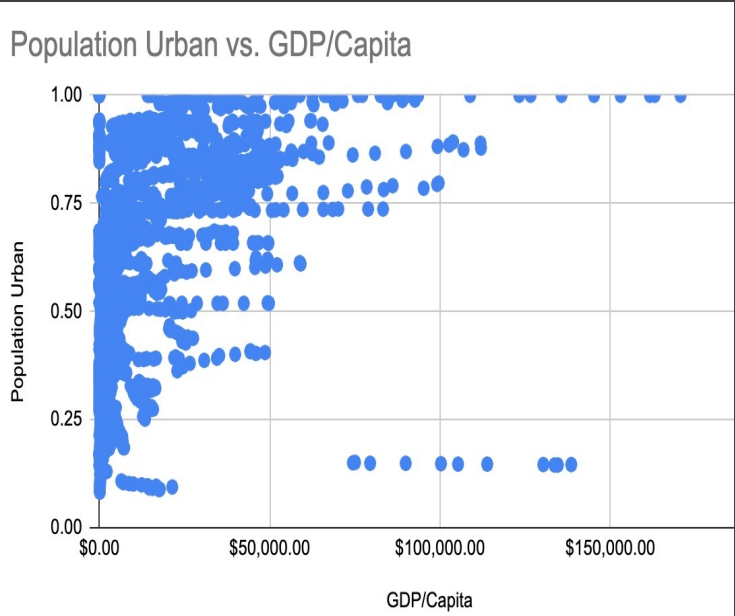
Higher the Infant Mortality Rate lesser the GDP/Capita.



Higher Life Expectancy of both Male and Female shows that GDP/Capita will increase.

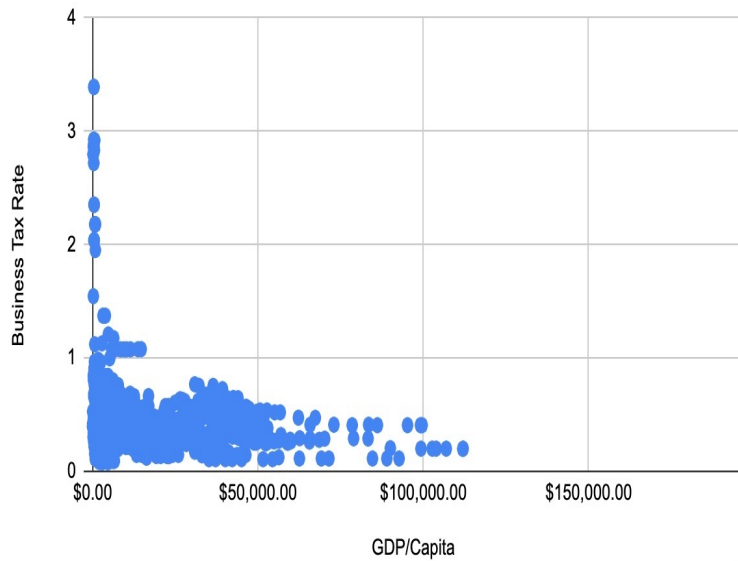


GDP/Capita increases as population in urban increases.



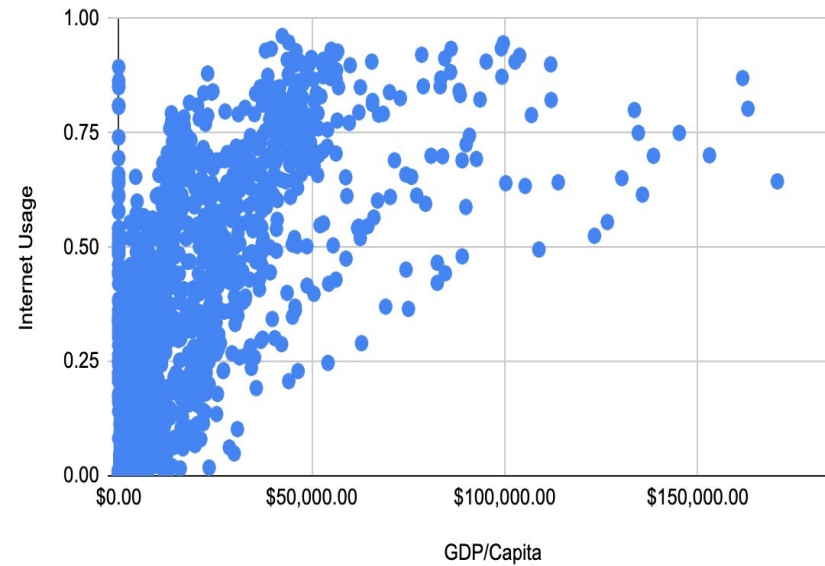
GDP/Capita decreases due to the increases Business tax Rate.

Business Tax Rate vs. GDP/Capita



Increases Internet Usage shows the higher growth in GDP/Capita.

Internet Usage vs. GDP/Capita



Mobile Phone usage increases GDP/Capita also increases

Mobile Phone Usage vs. GDP/Capita

