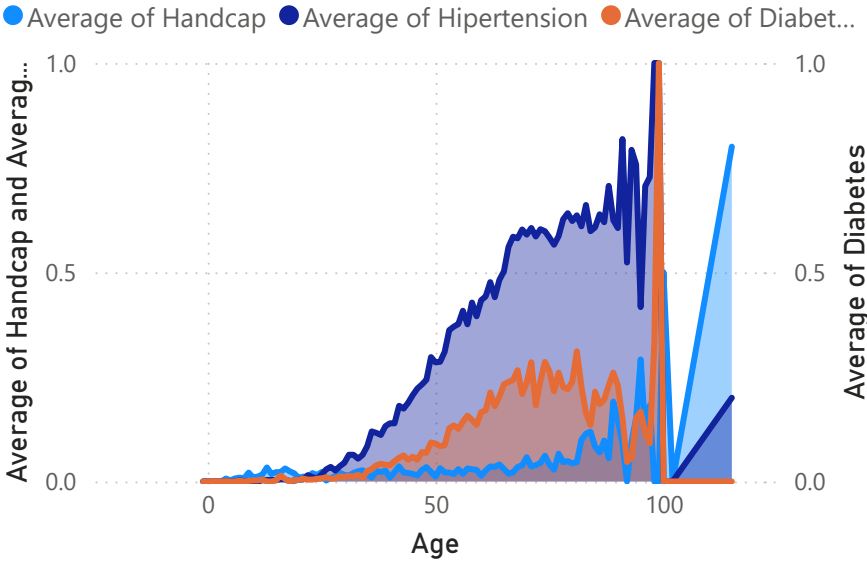


Average of Handcap, Average of Hipertension and Average of Diabetes by Age

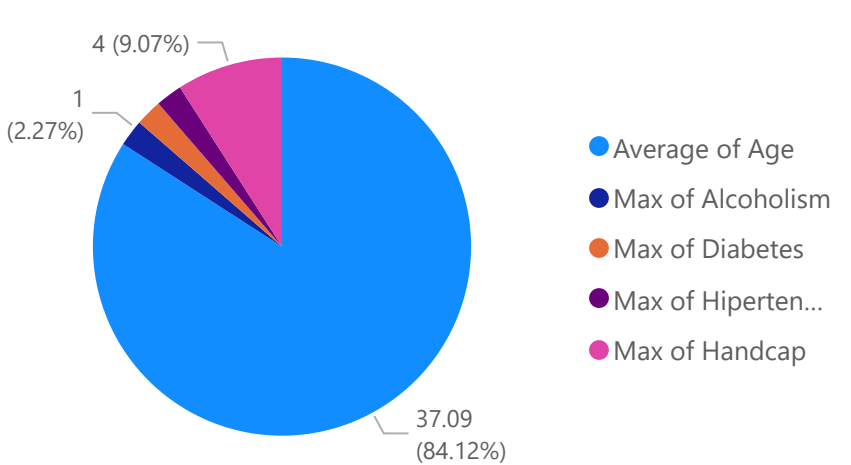


total alcoholism

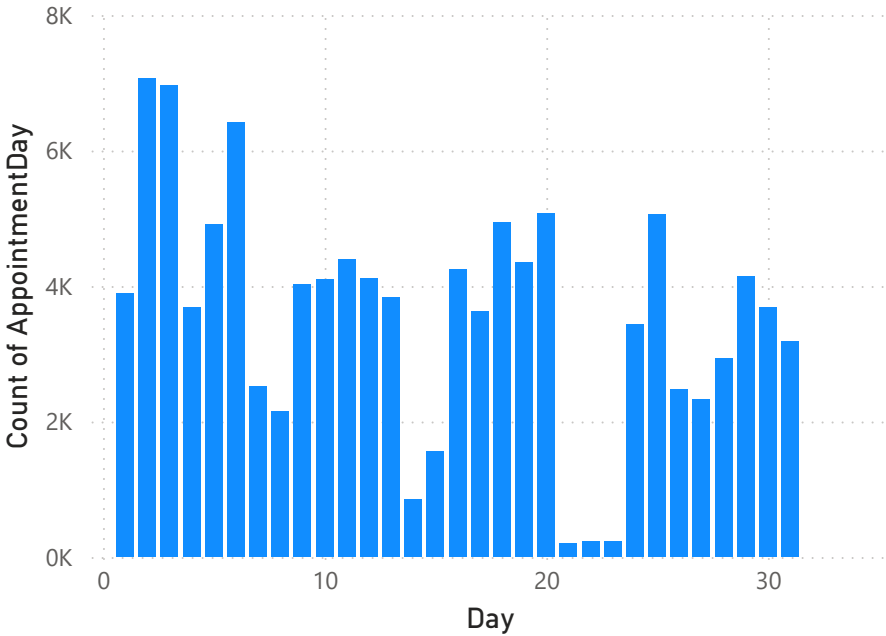
3360

Sum of Alcoholism

Average of Age, Max of Alcoholism, Max of Diabetes, Max of Hipertension and Max of Handcap



Count of AppointmentDay by Day



Day	Count of PatientId	Count of AppointmentID	Count of :
1	3887	3887	
2	7058	7058	
3	6957	6957	
4	3683	3683	
5	4907	4907	
6	6406	6406	
7	2523	2523	
8	2141	2141	
9	4015	4015	
10	4097	4097	
11	4384	4384	
12	4115	4115	
13	3827	3827	
14	856	856	
Total	110527	110527	

