



Overall



Vehicle Type



Revenue



Cancellation




Ratings

Date

7/1/2024

7/31/2024



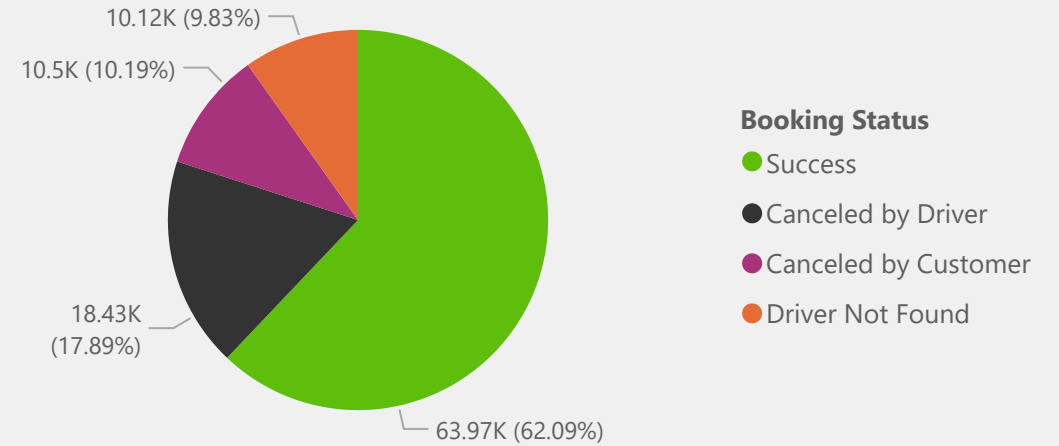
Total Booking

103024

Total Booking Value

35.08M

Booking Status Breakdown



Ride Volume Over Time





Overall



Vehicle Type



Revenue



Cancellation



Ratings

7/1/2024



7/31/2024



Vehicle Type	Total Booking Value	Success Booking Value	Avg. Distance Travelled	Total Distance Travelled
 Prime Sedan	8.30M	5.22M	25.01	234.54K
 Prime SUV	7.93M	4.88M	24.88	223.85K
 Prime Plus	8.05M	5.02M	25.03	227.19K
 Mini	7.99M	4.89M	24.98	225.70K
 Auto	8.09M	5.05M	10.04	92.04K
 Bike	7.99M	4.97M	24.93	227.75K
 E-Bike	8.18M	5.05M	25.15	230.84K



OLA



Overall



Vehicle Type



Revenue

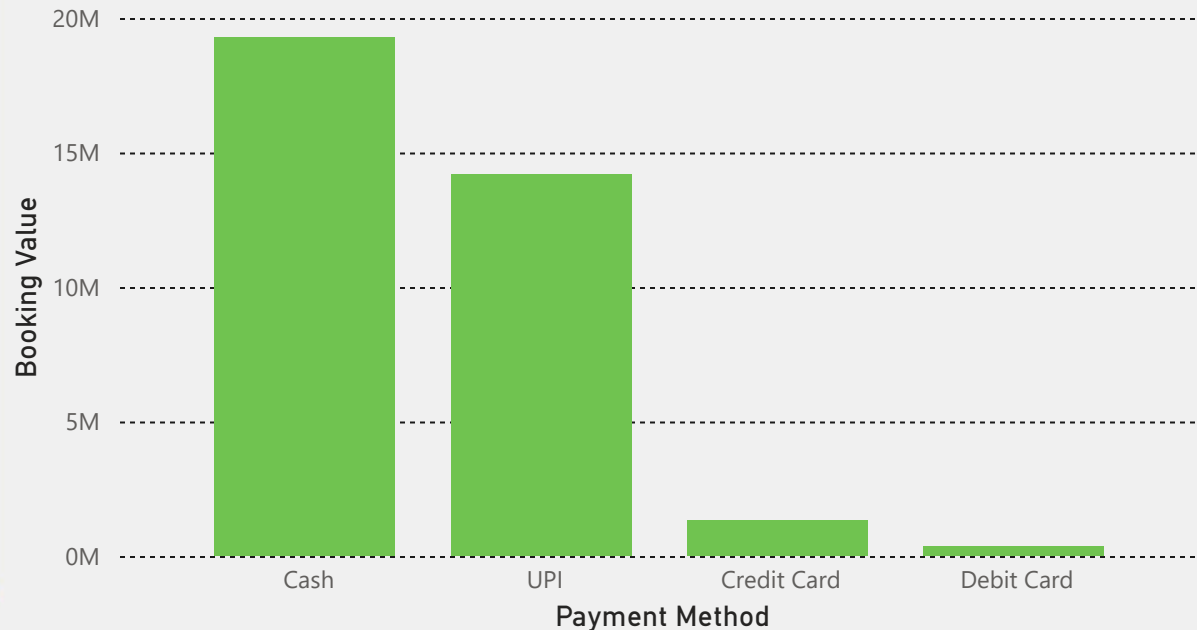


Cancellation



Ratings

Revenue by Payment Method



Date

7/1/2024



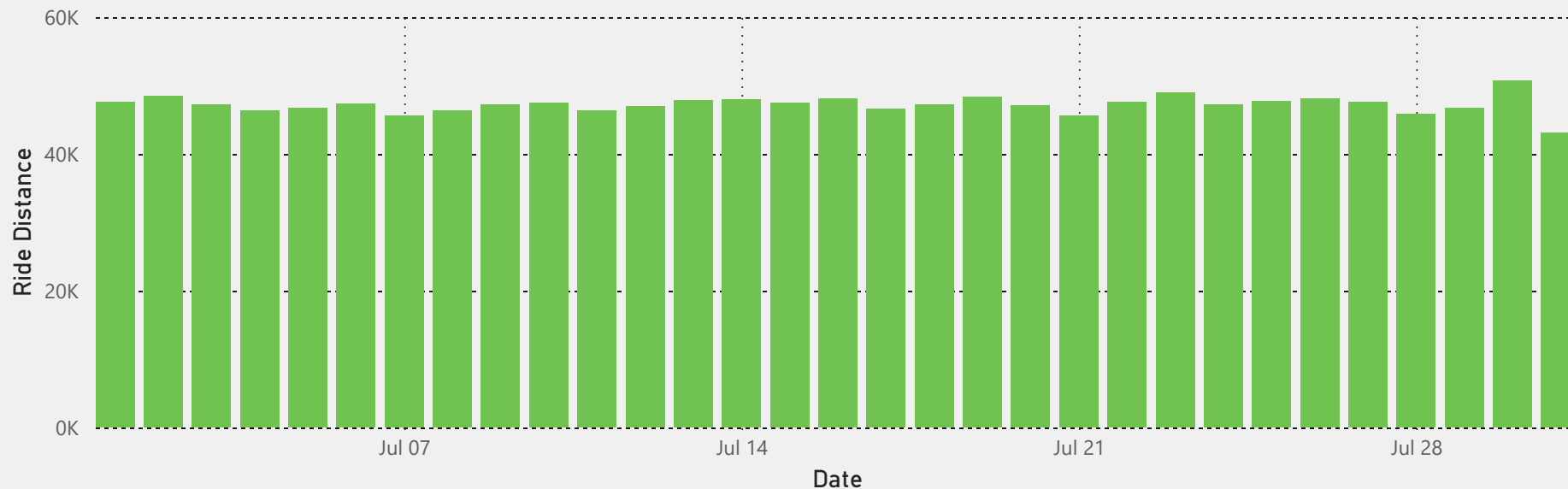
7/31/2024



Top 5 Customers

Customer_ID	Sum of Booking_Value
CID308763	6281
CID353074	6110
CID734557	6177
CID785112	8025
CID836942	6019
Total Booking Value	32612

Ride Distance Distribution Per Day





OLA



Overall



Vehicle Type



Revenue



Cancellation



Ratings

Date

7/1/2024



7/31/2024



Total Booking

103024

Total Successful Booking

63.97K

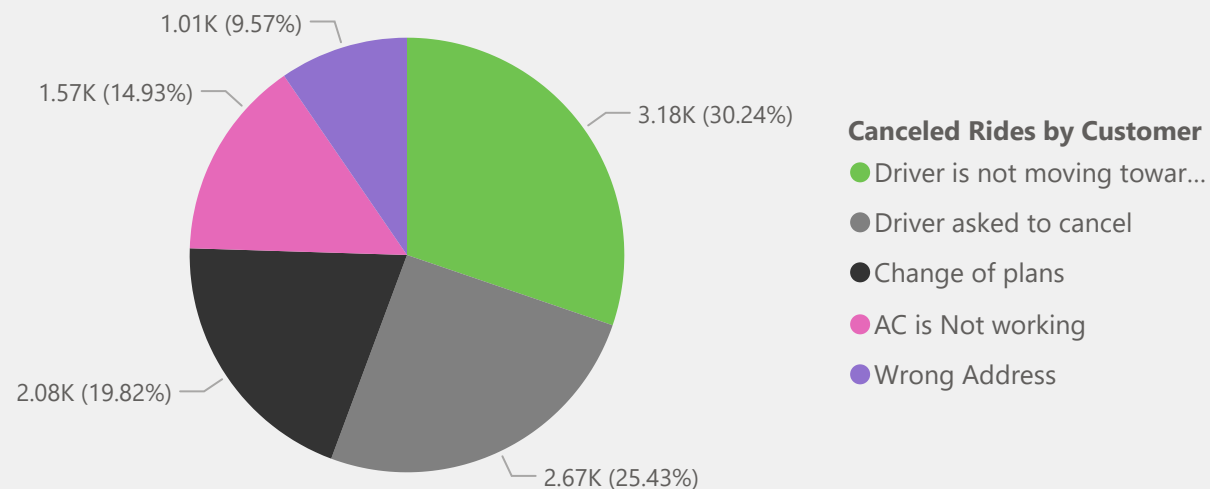
Total Cancelled Booking

28.93K

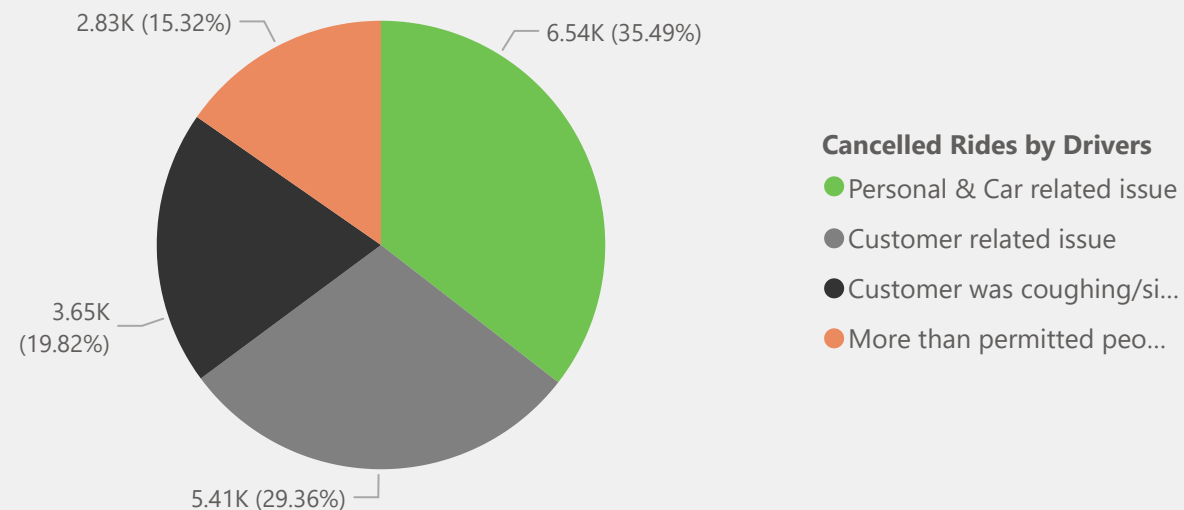
Cancellation Rate

28.08%

Cancelled Rides Reasons (Customer)



Cancelled Rides Reasons (Drivers)





Overall



Vehicle Type



Revenue



Cancellation



Ratings

Customer Ratings

						
Prime Sedan	Prime SUV	Prime Plus	Mini	Auto	Bike	E-Bike
4.00	4.00	4.01	4.00	4.00	3.99	3.00

Driver Ratings

						
Prime Sedan	Prime SUV	Prime Plus	Mini	Auto	Bike	E-Bike
3.99	4.01	4.00	3.99	4.00	3.98	4.01