

DETAILS AND ORDERS DASHBOARD OVERVIEW

DATA OVERVIEW

City	Order ID	Category	Sum of Amount	Sum of Profit
city 1	B-25659	Clothing	148	72
city 1	B-25662	Clothing	24	-2
city 1	B-25662	Electronics	86	-21
city 1	B-25662	Furniture	385	-77
city 1	B-25670	Clothing	112	32
city 1	B-25670	Furniture	656	-36
city 1	B-25682	Electronics	545	-73
city 1	B-25709	Clothing	33	-12
city 1	B-25709	Furniture	41	-6
city 1	B-25727	Clothing	384	66
city 1	B-25728	Clothing	322	-113
city 1	B-25728	Electronics	1826	-160
city 1	B-25794	Electronics	176	37
city 1	B-25806	Furniture	632	-114
city 1	B-25822	Clothing	34	13
city 1	B-25829	Clothing	345	38
city 1	B-25842	Electronics	1543	370
city 1	B-25867	Clothing	434	52
city 1	B-25908	Clothing	179	-25
city 1	B-25912	Clothing	102	11
city 1	B-25913	Clothing	103	21
city 1	B-25933	Clothing	252	11
Total			43777	3463

Sum of Profit

37K

Sum of Amount by
City

32394

Sum of Quantity

6K

Sum of Amount by
State

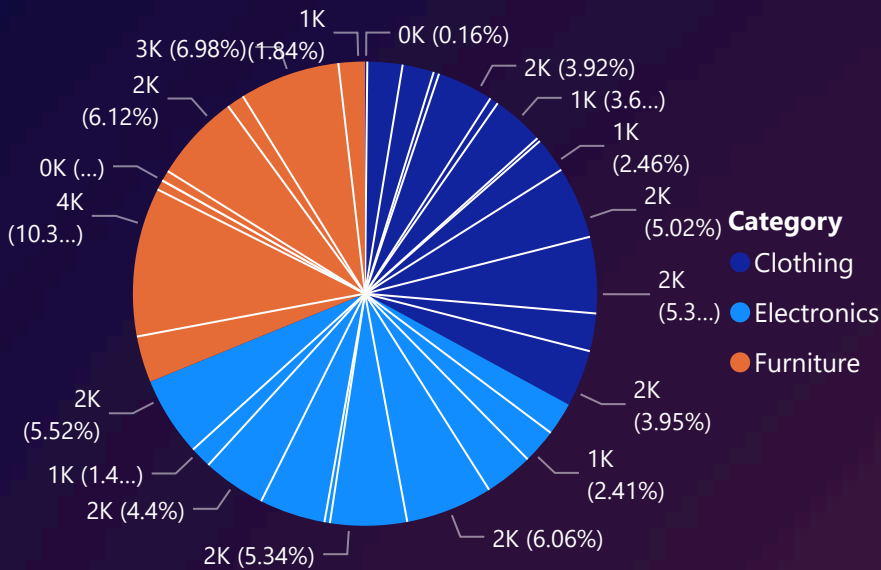
26304

Sum of Profit by Category

10476

SALES AND PROFIT OVERVIEW

Sum of Profit by Category and State



Sum of Amount by Sub-Category

7382

Sum of Profit by Sub-Category

1500

Sum of Quantity by Sub-Category

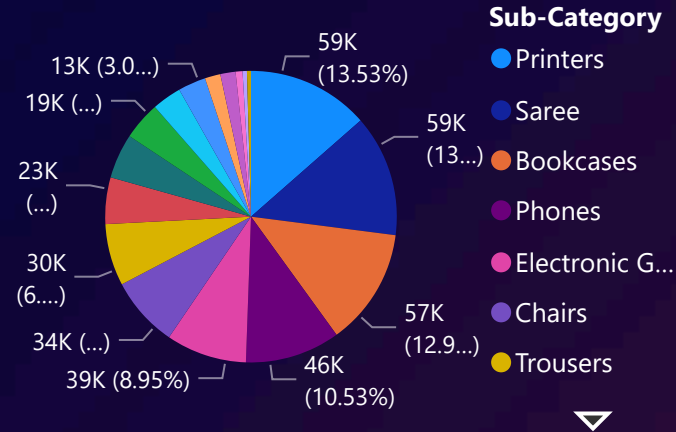
305

Sum of Quantity by City

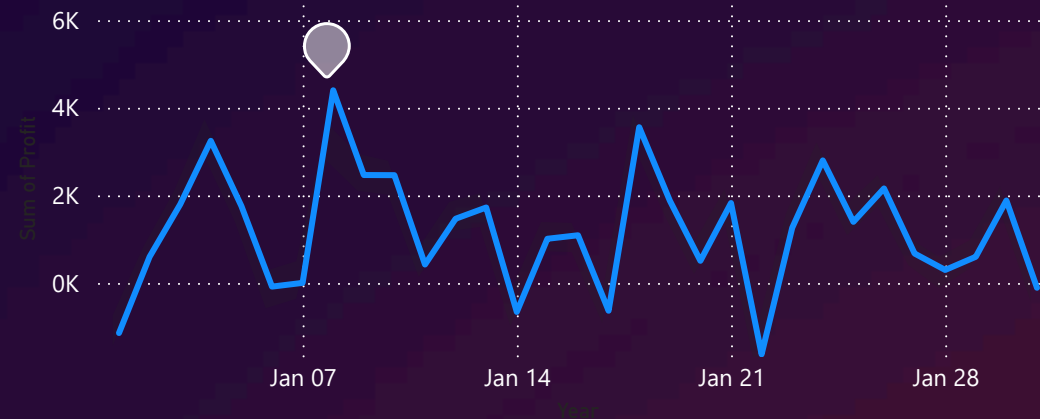
388

TREND ANALYSIS AND PERFORMANCE METRICS

Sum of Amount by Sub-Category



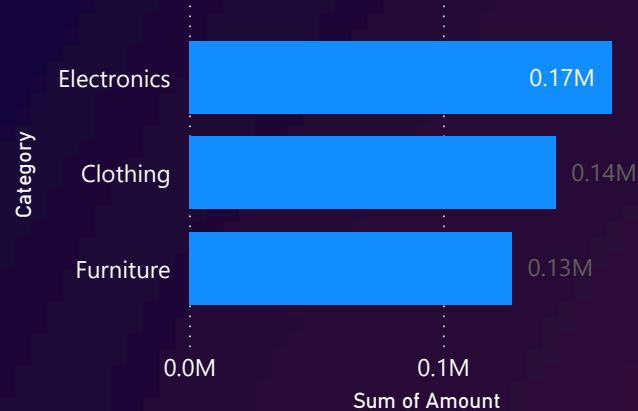
Sum of Profit by Year and Day



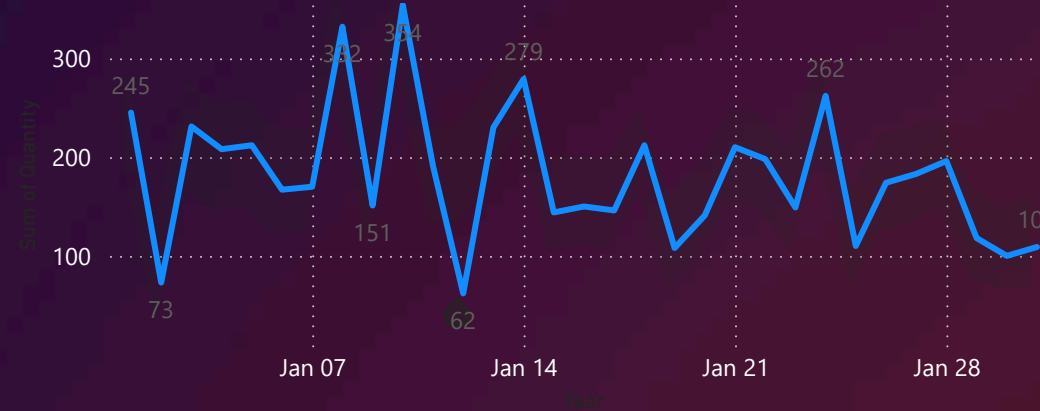
Order Date: All

- ☐ Monday, January 01, 2018
- ☐ Tuesday, January 02, 2018
- ☐ Wednesday, January 03, 2018
- ☐ Thursday, January 04, 2018
- ☐ Friday, January 05, 2018
- ☐ Saturday, January 06, 2018
- ☐ Sunday, January 07, 2018
- ☐ Monday, January 08, 2018

Sum of Amount by Category



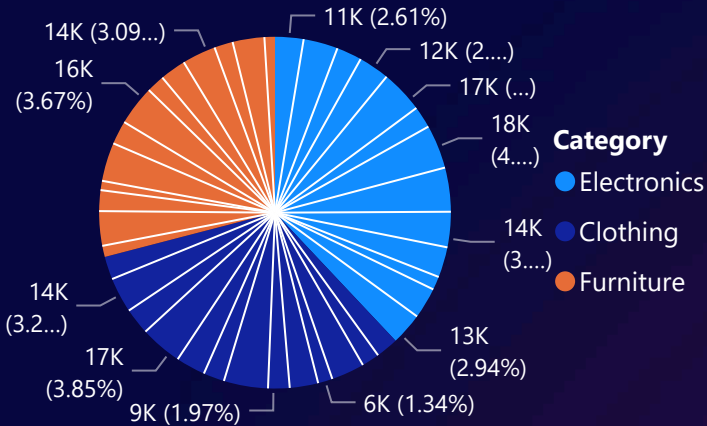
Sum of Quantity by Year and Day



State

- ☐ Johor
- ☐ Kedah
- ☐ Kelantan
- ☐ Melaka
- ☐ Negeri Sembilan
- ☐ Pahang
- ☐ Perak

Sum of Amount by Category and State



Sum of Amount

438K

Sum of Quantity

6K

Sum of Profit

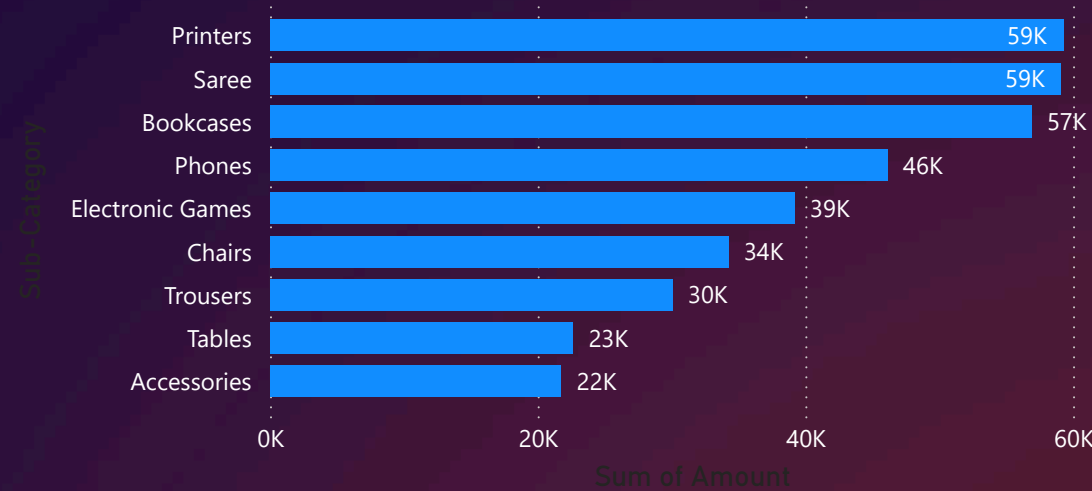
37K

Sum of Profit by City

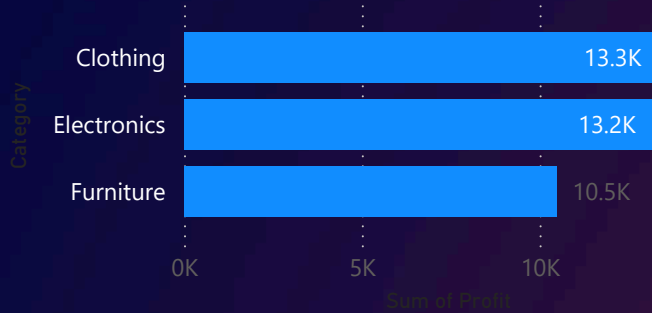
2656

FINANCIAL DASHBOARD OVERVIEW

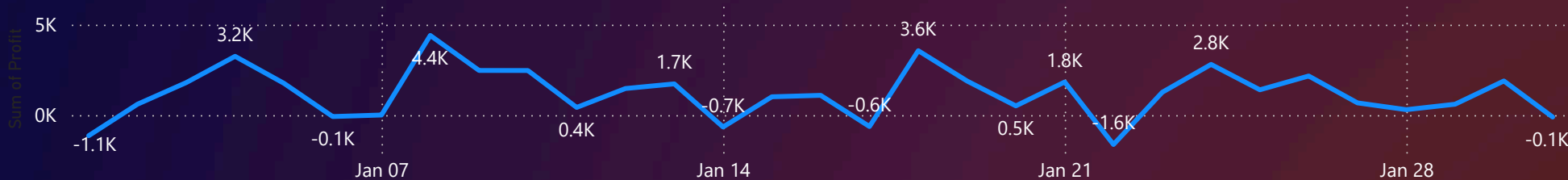
Sum of Amount by Sub-Category



Sum of Profit by Category



Sum of Profit by Year and Day



Insights of Cities

City

- ☐ city 1
- ☐ city 10
- ☐ city 11
- ☐ city 12
- ☐ city 13
- ☐ city 2
- ☐ city 3
- ☐ city 4

State

- ☐ Johor
- ☐ Kedah
- ☐ Kelantan
- ☐ Melaka
- ☐ Negeri Sembilan
- ☐ Pahang
- ☐ Perak