

# Sales Statistics

#orders

31K

#orders

SubTotal

\$109.85M

SubTotal

Total Due

\$123.22M

TotalDue

Tax Amount

\$10.19M

TaxAmt


Online VS Offline orders



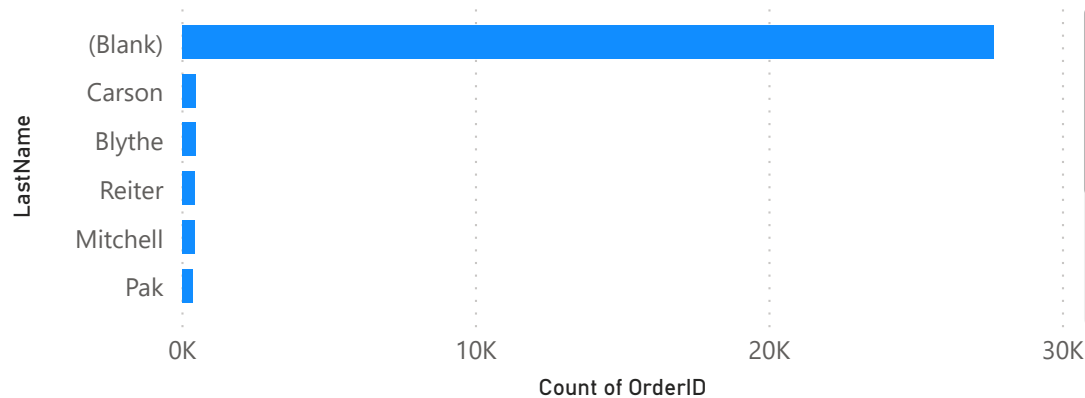
#orders by ship method



#orders by category



top 10 sales person by orders



#Product by Category

Components

Bikes

Clothing

134

97

35

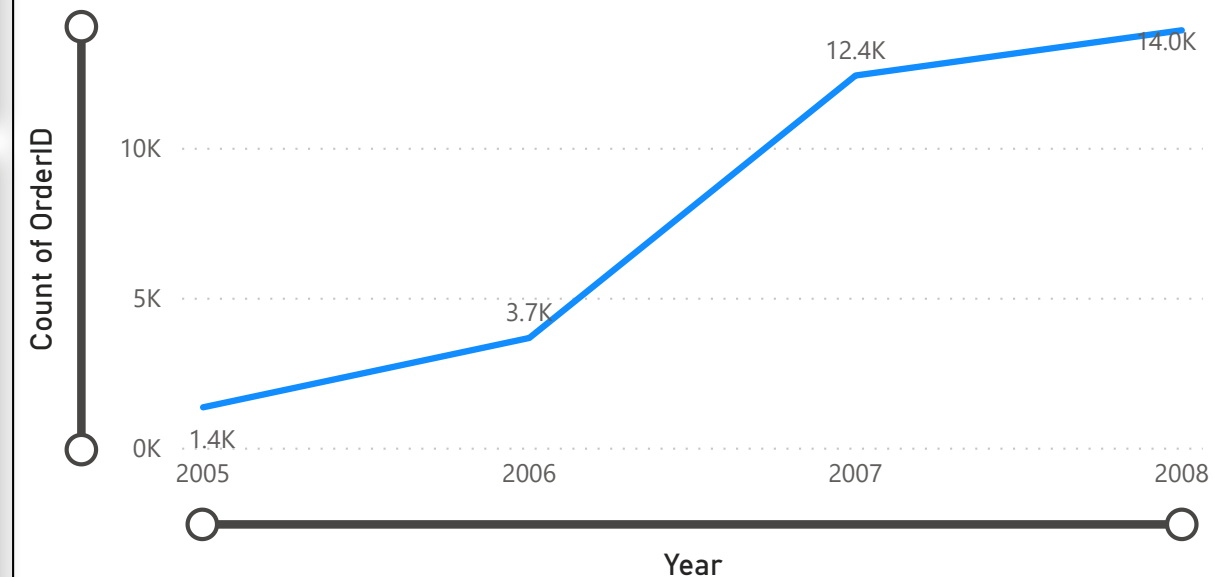
Accessori...

29

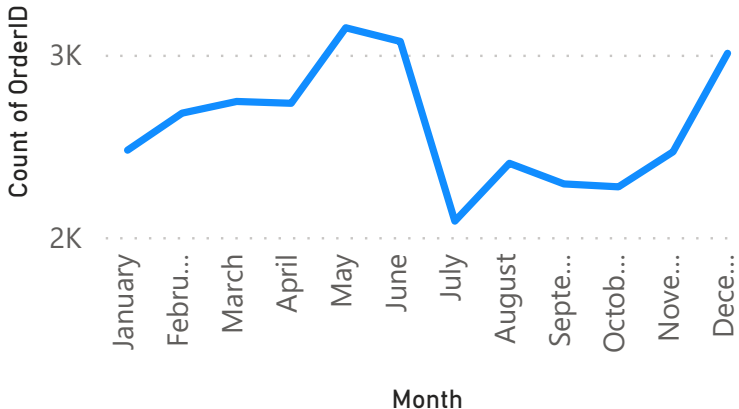
ProductCategoryName

- Components
- Bikes
- Clothing
- Accessories

Orders Date



# OrdersTimeline





# Order Details

OrderID	Count of ProductID	Count of SalesOrderID	Status
51721	72	72	Shipped
51739	72	72	Shipped
51160	71	71	Shipped
53465	71	71	Shipped
47355	68	68	Shipped
51120	67	67	Shipped
57046	67	67	Shipped
47395	66	66	Shipped
51090	66	66	Shipped
55297	66	66	Shipped
46616	65	65	Shipped
46981	65	65	Shipped
47369	65	65	Shipped
51751	65	65	Shipped
57061	65	65	Shipped
58918	65	65	Shipped
51748	64	64	Shipped
51774	62	62	Shipped
51822	62	62	Shipped
53560	62	62	Shipped
53518	61	61	Shipped
Total	121317	121317	