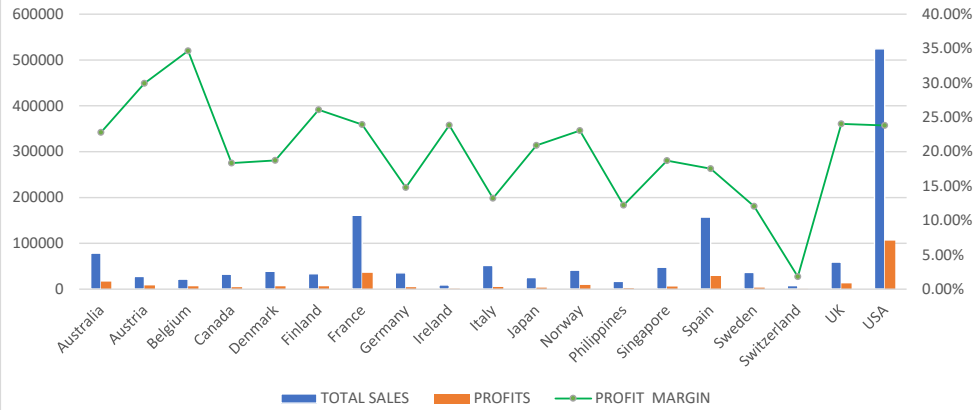
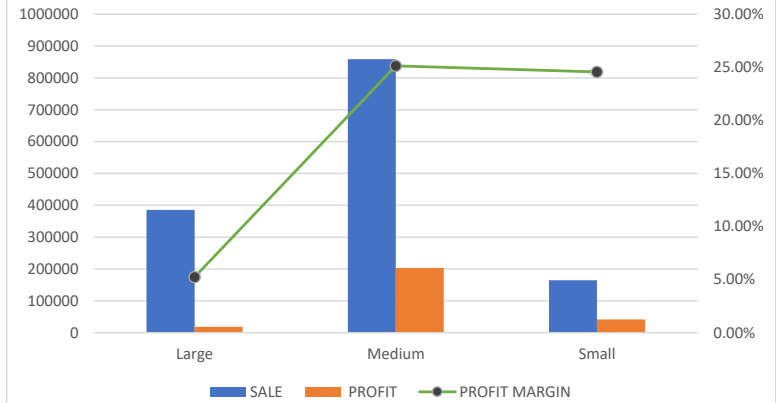


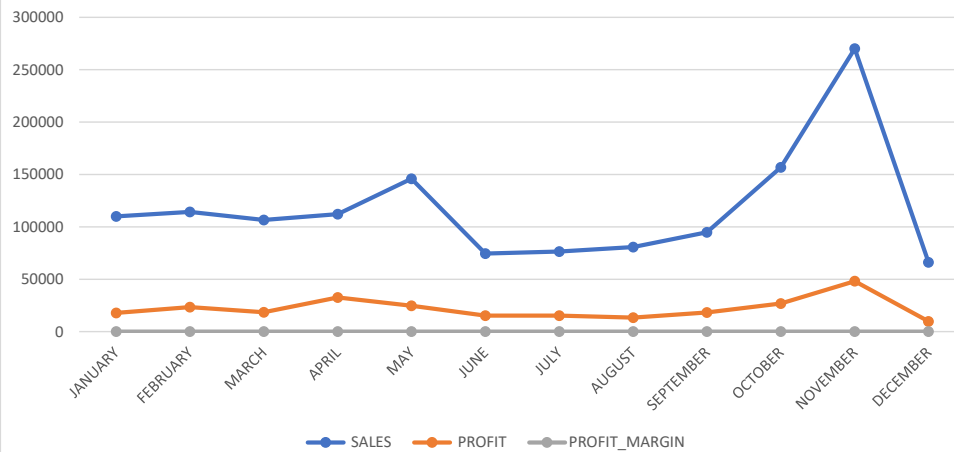
SALES BY COUNTRY



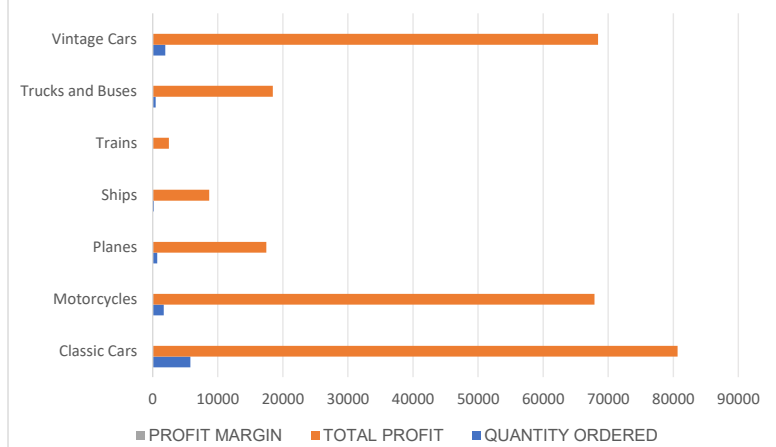
ORDER SIZE



MONTHLY TREND



PRODUCTS PROFIT



TOTAL SALES BY COUNTRY			
COUNTRY	TOTAL SALES	PROFITS	PROFIT MARGIN
Australia	78724.68	16577.21	22.79%
Austria	27942.6	8265.58	29.95%
Belgium	21988.67	6091.36	34.66%
Canada	32586.08	4083.22	18.33%
Denmark	39151.18	6228.7	18.74%
Finland	33648.3	6218.67	26.09%
France	161203.7	35539.41	23.93%
Germany	35784.47	4379.41	14.77%
Ireland	9251.19	907.75	23.85%
Italy	51544.44	4629.5	13.21%
Japan	25491.37	3551.75	20.92%
Norway	41482.37	8986.87	23.05%
Philippines	17154.35	2001	12.21%
Singapore	47702.18	5543.1	18.70%
Spain	157078.92	28925.92	17.51%
Sweden	36716.41	3381.04	12.05%
Switzerland	7950.15	144	1.81%
UK	58880.53	12500.78	24.05%
USA	524383.89	106128.95	23.82%
Grand Total	1408665.48	264084.22	22.02%

DEALSIZE			
DEALSIZE	SALE	PROFIT	PROFIT MARGIN
Large	385225.84	18397.66	5.24%
Medium	858879.42	203715.44	25.13%
Small	164560.22	41971.12	24.57%
Grand Total	1408665.48	264084.22	22.02%

PRODUCT SALES			
PRODUCTLINE	QUANTITY ORDERED	TOTAL PROFIT	PROFIT MARGIN
Classic Cars	5787	80662.1	10.54%
Motorcycles	1682	67907.39	39.69%
Planes	704	17462.69	21.74%
Ships	176	8672.7	49.37%
Trains	59	2474.26	46.55%
Trucks and Buses	468	18470.27	33.17%
Vintage Cars	1932	68434.81	35.49%
Grand Total	10808	264084.22	22.02%

MONTHLY TREND			
MONTH_ID	SALES	PROFIT	PROFIT_MARGIN
JANUARY	109979.69	17792.88	17.17%
FEBRUARY	114294.27	23422.09	19.97%
MARCH	106581.9	18460.03	19.10%
APRIL	112145.03	32581.37	33.11%
MAY	146003.9	24761.15	21.66%
JUNE	74518.27	15286.61	25.40%
JULY	76429.62	15215.82	27.27%
AUGUST	80698.98	13375.58	24.68%
SEPTEMBER	94750.5	18343.57	26.84%
OCTOBER	156925.07	26930.55	23.90%
NOVEMBER	270092.26	48113.33	16.95%
DECEMBER	66245.99	9801.24	18.64%
Grand Total	1408665.48	264084.22	22.02%