

Staff status

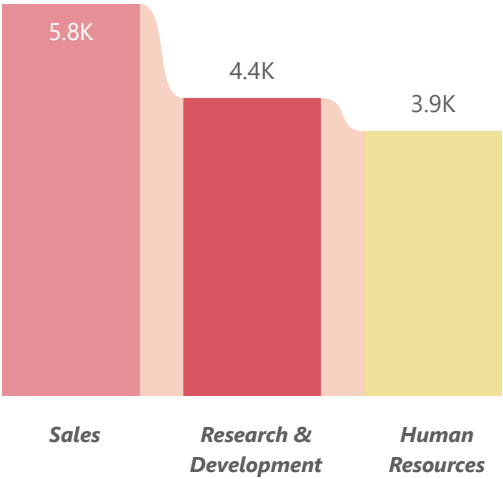
1,470  
total Employee

2.7  
Average Job Satisfaction

2.8  
Average Work-Life Balance

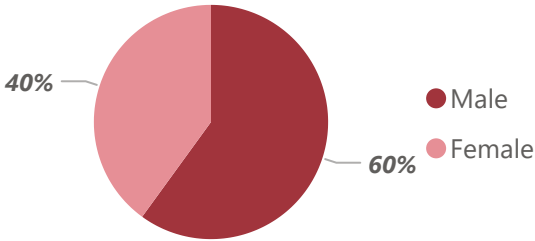
11  
Average Years at Company

Median salaries for Department by Department



EducationField	EmployeeNumber	YearsWithCurrManager	MonthlyIncome	PerformanceRating
Life Sciences	162	15	19537	3
Life Sciences	206	15	2348	3
Life Sciences	880	15	10685	4
Life Sciences	1892	16	16823	3
Life Sciences	515	17	3034	3
Life Sciences	1523	17	16328	3
Marketing	776	16	16856	3
Marketing	851	17	16307	3
Marketing	1293	17	10231	3
Medical	254	15	18722	3
Medical	36	17	10248	3
Medical	957	17	4721	3
Other	1225	17	4541	4
Technical Degree	319	15	19232	3

Count of Gender by Gender



☐ Select all

☐ Human Resources

☐ Research & Development

☐ Sales

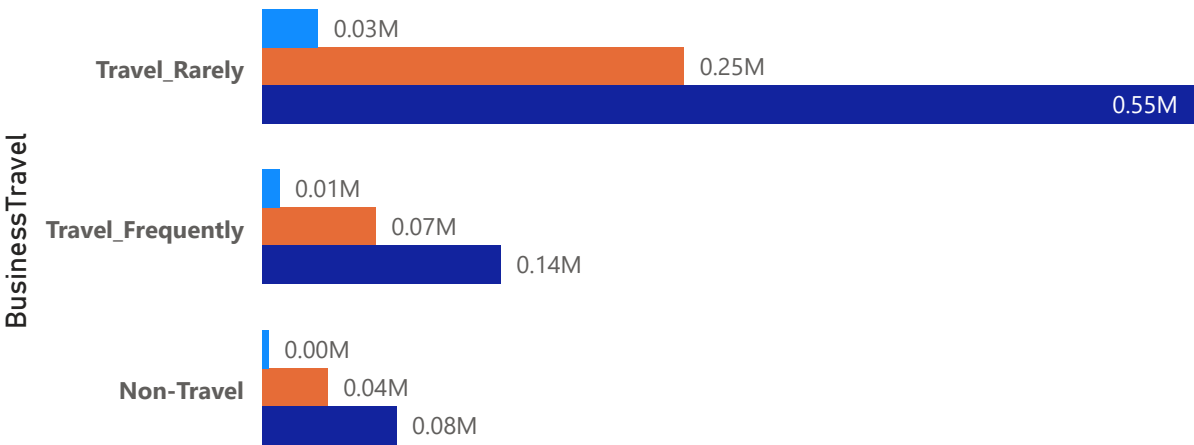
Attriti...

Select all

No

Yes

Department Human Resources Research & Development Sales



Sum of DailyRate