

BANK LOAN REPORT | SUMMARY

Summary

Overview

Detail

Financial

State

All

Grade

All

Purpose

All

Total Loan Applications

38.6K

MTD

0.0K

MoM

-100.0%

Total Funded Amount

\$435.8M

MTD

\$0.0M

MoM

-100.0%

Total Amount Received

\$473.1M

MTD

\$0.0M

MoM

-100.0%

Average Interest Rate

12.0%

MTD

10.6%

MoM

-13.1%

Average DTI

13.3%

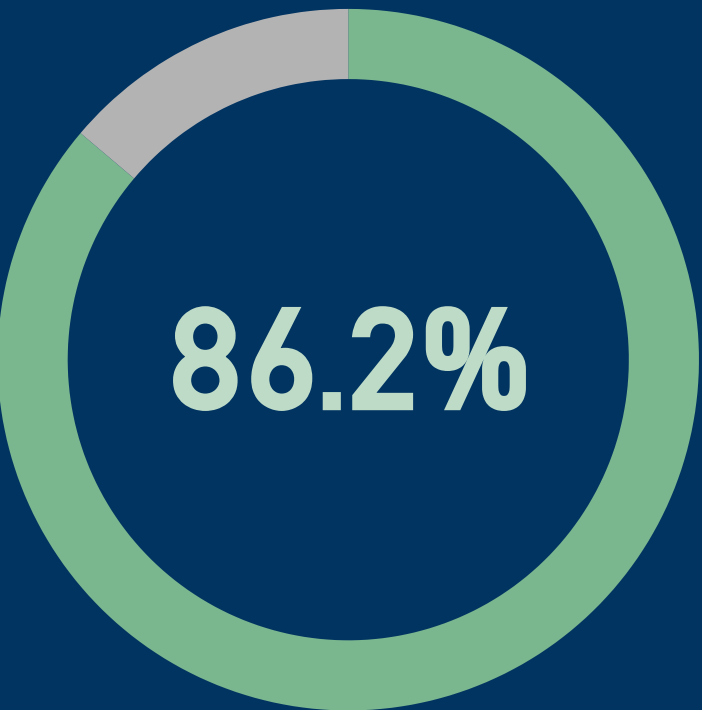
MTD

13.9%

MoM

0.4%

GOOD LOAN ISSUED



Good Loan Applications

33K

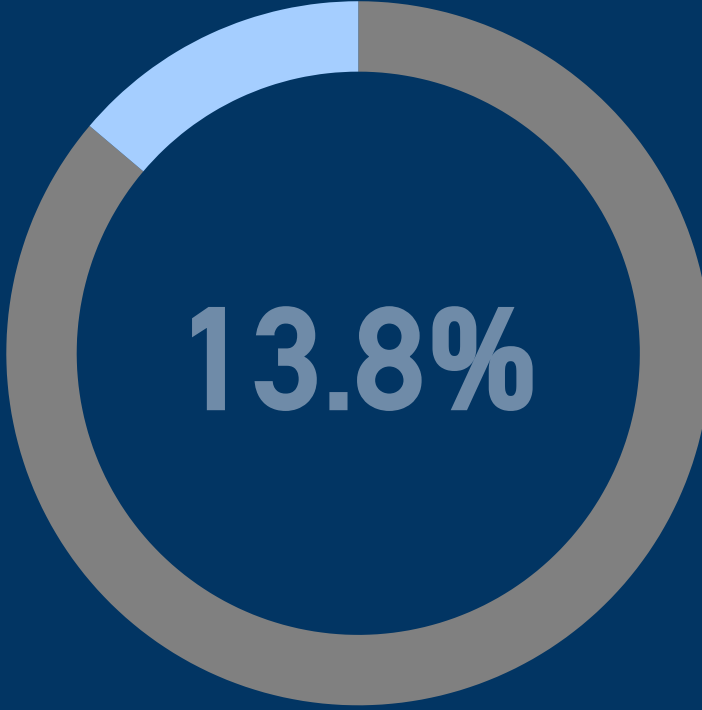
Good Loan Funded Amount

\$370.2M

Good Loan Amount Received

\$435.8M

BAD LOAN ISSUED



Bad Loan Applications

5K

Bad Loan Funded Amount

\$65.5M

Bad Loan Amount Received

\$37.3M

LOAN STATUS

loan_status	Total Loan Application	Total Funded Amount	Total Amount Received	MTD Funded Applications	MTD Total Amount Received	Avg Interest Rate	Avg DTI
Current	1098	\$18,866,500	\$24,199,914			15.10%	14.72%
Charged Off	5333	\$65,532,225	\$37,284,763			13.88%	14.00%
Fully Paid	32145	\$351,358,350	\$411,586,256	\$5,000	\$5,863	11.64%	13.17%
Grand Total	38576	\$435,757,075	\$473,070,933	\$5,000	\$5,863	12.05%	13.33%

BANK LOAN REPORT | OVERVIEW

Summary

Overview

Detail

Financial

Select Measure

Total Amount Rec... ▾

State

WI ▾

Grade

All ▾

Good Vs Bad Loan

All ▾

Total Loan Applications

446

MTD

(Blank)

MoM

-100.0%

Total Funded Amount

\$5.1M

MTD

(Blank)

MoM

-100.0%

Total Amount Received

\$5.5M

MTD

(Blank)

MoM

-100.0%

Average Interest Rate

12.1%

MTD

(Blank)

MoM

-100.0%

Average DTI

13.5%

MTD

(Blank)

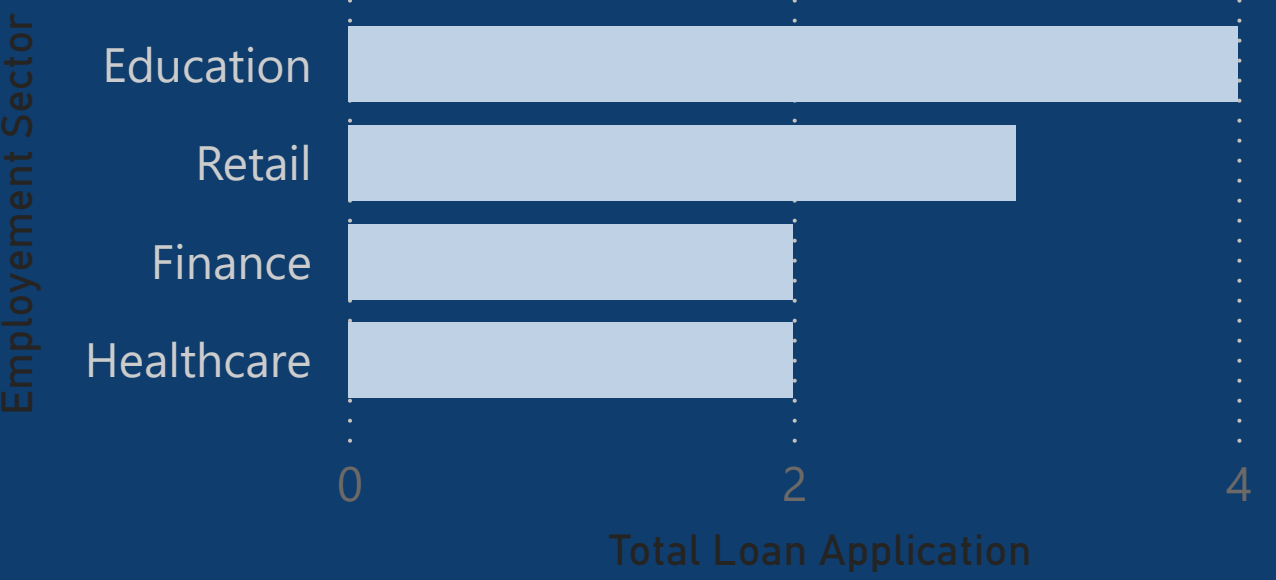
MoM

-100.0%

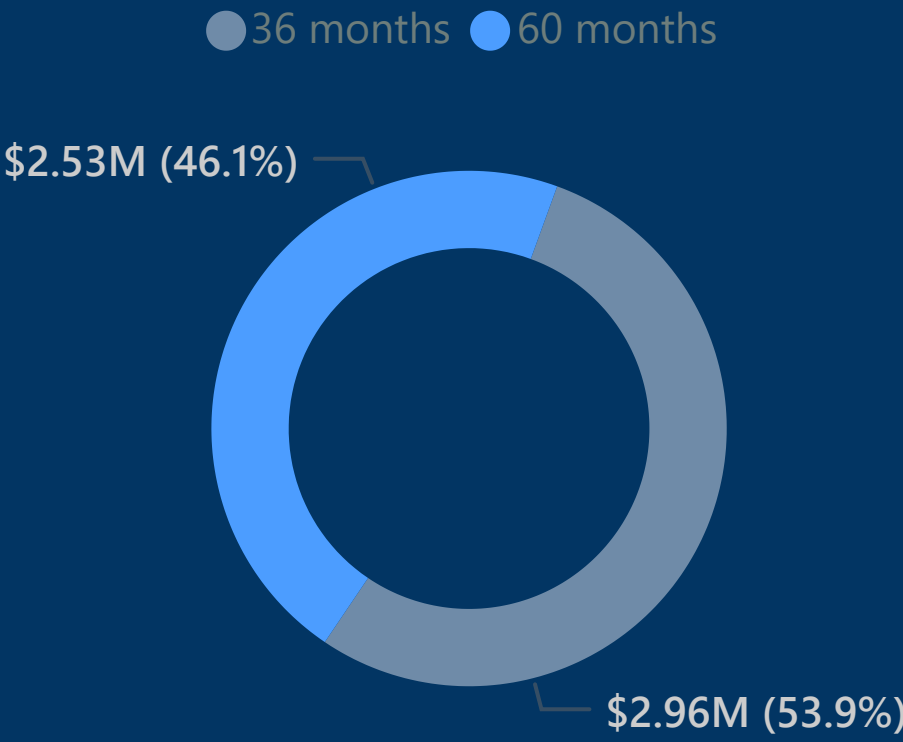
Total Amount Received by Month




Total Loan Application by Employment Sector



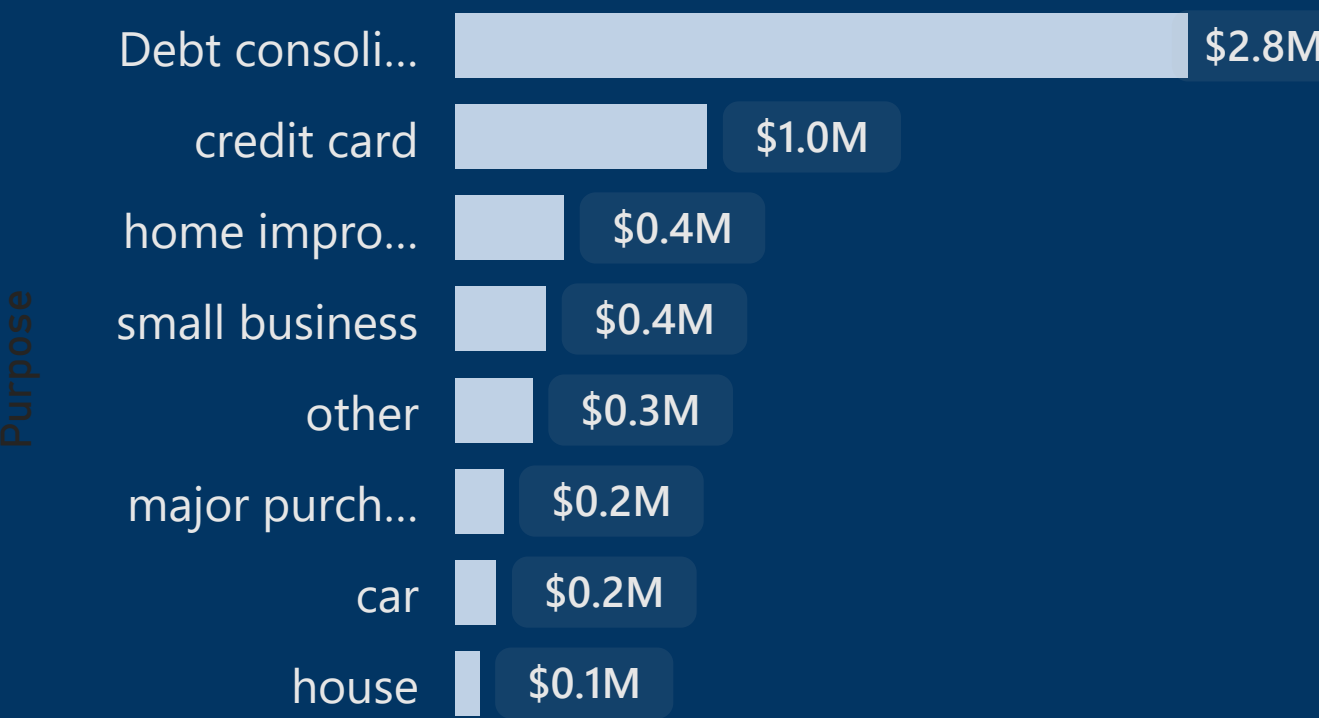
Total Amount Received by Term



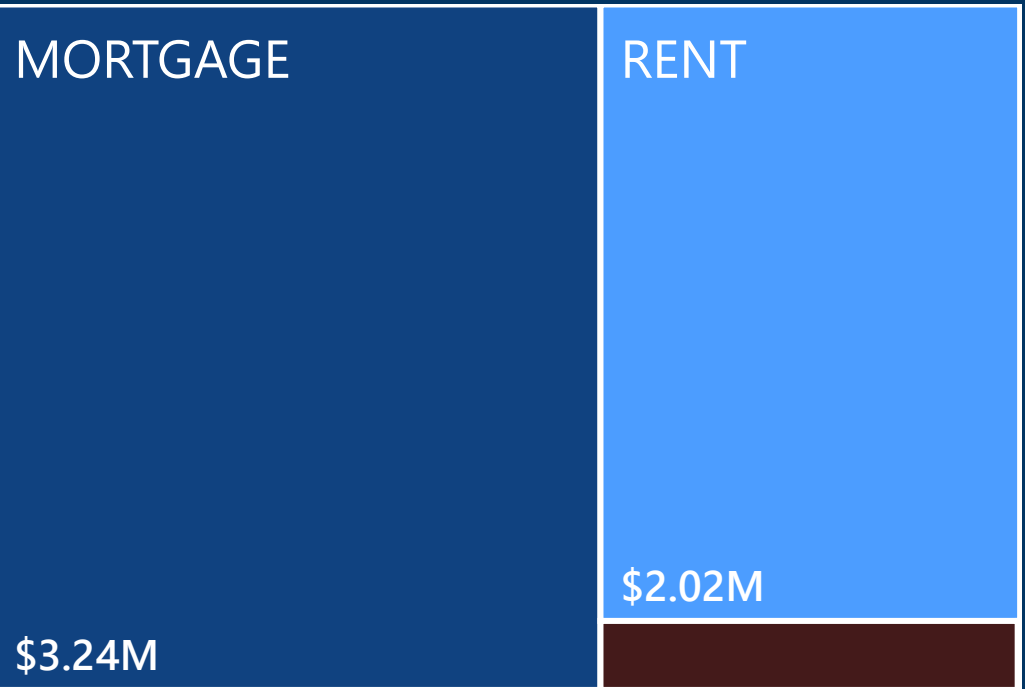
Total Amount Received by Employee Length



Total Amount Received by Purpose



Total Amount Received by Home Ownership



BANK LOAN REPORT | DETAILS

Summary

Overview

Detail

Financial

State

All

Grade

All

Good Vs Bad Loan

All

Total Loan Applications

38.6K

MTD

0.0K

MoM

-100.0%

Total Funded Amount

\$435.8M

MTD

\$0.0M

MoM

-100.0%

Total Amount Received

\$473.1M

MTD

\$0.0M

MoM

-100.0%

Average Interest Rate

12.0%

MTD

10.6%

MoM

-13.1%

Average DTI

13.3%

MTD

13.9%

MoM

0.4%

id	Purpose	Home Ownership	Grage	Sub Grade	Issue Date	Funded Amount	Int Rate	Installments	Amount Received
54734	Debt consolidation	RENT	B	B4	9/8/2021	\$25,000	0.12	829.10	\$29,330
55742	credit card	RENT	B	B5	8/5/2021	\$7,000	0.11	228.22	\$8,216
57245	Debt consolidation	OWN	C	C2	10/3/2021	\$1,200	0.13	40.50	\$1,458
57416	Debt consolidation	RENT	C	C3	9/11/2021	\$10,800	0.14	366.86	\$13,208
58915	Debt consolidation	RENT	B	B3	8/4/2021	\$7,500	0.10	162.34	\$5,844
59006	credit card	MORTGAGE	C	C5	9/9/2021	\$3,000	0.14	102.92	\$3,705
61390	credit card	MORTGAGE	A	A5	10/2/2021	\$4,000	0.08	125.13	\$4,452
61419	Debt consolidation	RENT	D	D2	10/2/2021	\$5,600	0.15	194.02	\$6,475
62102	Debt consolidation	RENT	B	B1	10/4/2021	\$3,200	0.10	103.08	\$3,414
65426	car	MORTGAGE	B	B1	9/8/2021	\$4,000	0.11	131.22	\$2,755
65640	home improvement	MORTGAGE	C	C2	8/5/2021	\$5,000	0.11	87.19	\$3,154
66431	Debt consolidation	RENT	B	B5	9/2/2021	\$2,525	0.12	84.12	\$3,028
66749	Debt consolidation	MORTGAGE	C	C4	8/12/2021	\$10,625	0.13	360.43	\$12,975
66943	Debt consolidation	RENT	B	B4	10/8/2021	\$2,800	0.11	61.57	\$3,144
66964	Debt consolidation	MORTGAGE	D	D3	8/6/2021	\$7,500	0.13	253.58	\$9,129
67503	Debt consolidation	MORTGAGE	A	A4	9/10/2021	\$10,000	0.09	316.11	\$11,280
68163	small business	MORTGAGE	A	A3	10/2/2021	\$3,000	0.07	92.82	\$3,342

