

4

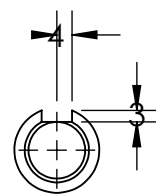
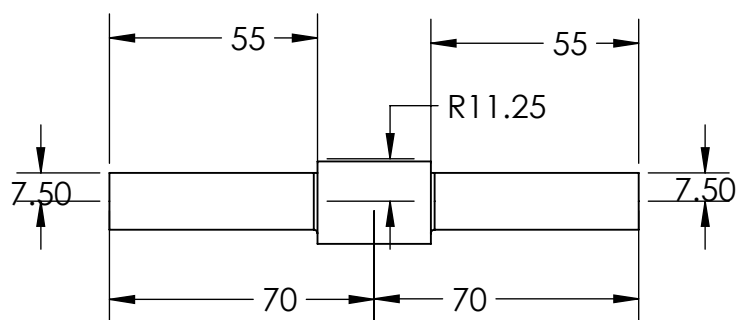
3

2

1

F

F

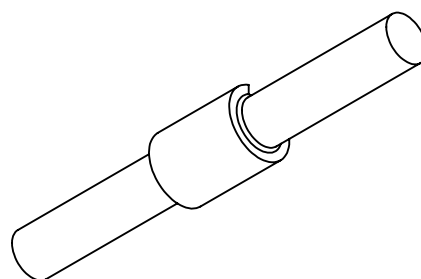
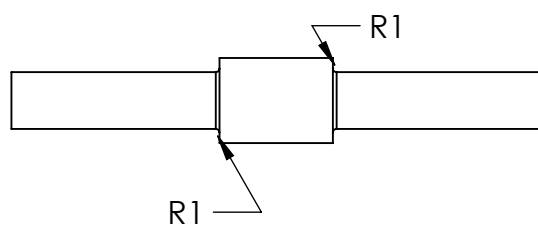


# E

E

D

D



C

C

B

B

UNLESS OTHERWISE SPECIFIED: DIMENSIONS ARE IN MILLIMETERS SURFACE FINISH: TOLERANCES: LINEAR: ANGULAR:						FINISH:		DEBURR AND BREAK SHARP EDGES		DO NOT SCALE DRAWING		REVISION	
	NAME		SIGNATURE		DATE					TITLE:			
DRAWN													
CHK'D													
APPV'D													
MFG													
Q.A													
							MATERIAL:		DWG NO.		pinion shaft		A4
							WEIGHT:		SCALE:1:2		SHEET 1 OF 1		

A

A

4

3

2

1