









KIMHEANG TAING

Front-end Developer

My Contact

-  kimheang.taing10@gmail.com
-  +34 631 933 632
-  Spain
-  <https://kimheangt.dev/>
-  [linkedin.com/in/kimheangt/](https://www.linkedin.com/in/kimheangt/)
-  github.com/Heangt

Education

SheCodes – Certified Fronted-end Developer
2022-2023

Skills

HTML; CSS; JavaScript; APIs; Bootstrap; React.js

Tools

Git, VSCode, NPM

Languages

- Cambodian-Native
- Thai- Fluent
- English- Advanced
- Spanish- Intermediate

Additional courses

- Master of digital traffic management
- Copywriting
- Ecommerce
- Affiliate marketing
- Youtube

Languages

- Cambodian-Native
- Thai- Fluent
- English- Advanced
- Spanish- Intermediate

Hobbies

- Healthy cooking-I am diet person
- Reading- self help books
- fashion design
- Music

About Me

With my passion for writing code and ability to learn and collaborate in rapidly changing environments. Certified by SheCodes Workshops, learning HTML, CSS, JavaScript, React, GitHub, Bootstrap, Responsiveness. Eager to learn and tackle fronted-end web development to achieve lasting impacts on user experience.

Work Experience

Chiropractor Mauricio-Traffic Manager
April 2020

- Was responsible for developing and implementing advertising campaigns on the Internet in order to increase brand visibility and achieve marketing objectives.

Projects

Dictionary App-Creator

- Developed front-end user experience using loops in React and integrated with APIs.
- Allowed users to search any English word based on Dictionary API given.

Weather App-Creator

- Developed front-end with React, HTML, CSS, and Bootstrap.
- Integrated with Open Weather APIs to search for temperature and weekly forecasts of any city based on longitude and latitude combinations.

Portfolio website

- Designed my portfolio website for showcase.
- Developed front-end with HTML, CSS and Bootstrap.
- Created Mobile Responsive User Experience with CSS Grids and Flexbox that allowed the user to view any device.