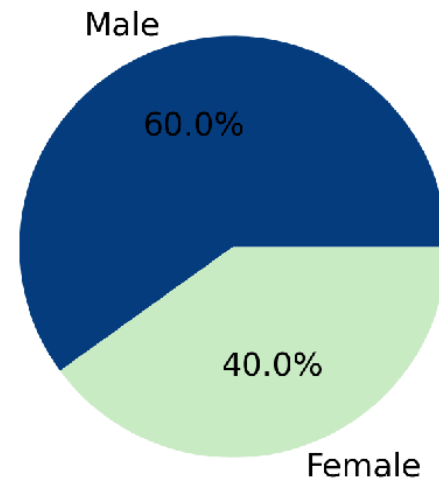


# IBM Dashboard

Average Age by Department and Job Role

Department	Job Role	Female	Male
Human Resources	Manager	50.5	47.71
Human Resources	Human Resources	34.44	35.97
Research & Development	Manager	47.5	44.73
Research & Development	Research Director	41.91	45.47
Research & Development	Healthcare Representative	38.9	40.39
Research & Development	Manufacturing Director	38.64	37.96
Research & Development	Laboratory Technician	35.27	33.52
Research & Development	Research Scientist	33.99	34.39
Sales	Manager	47.32	47.39
Sales	Sales Executive	37.83	36.25
Sales	Sales Representative	30.05	30.62


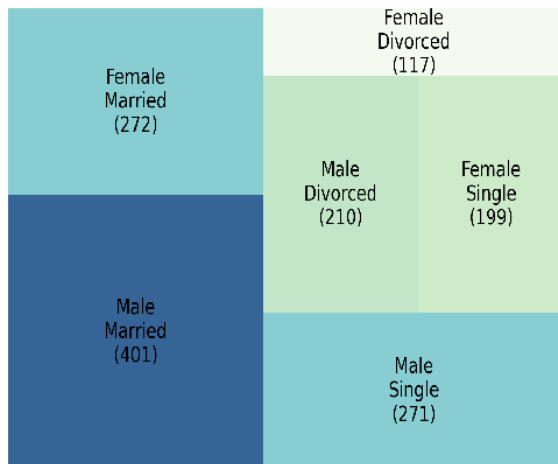
Gender in The Company



Gender and Job Role

Job Role	Female	Male
Sales Executive	132	194
Research Scientist	114	178
Laboratory Technician	85	174
Manufacturing Director	72	73
Healthcare Representative	51	80
Manager	47	55
Sales Representative	38	45
Research Director	33	47
Human Resources	16	36

Gender and Marital States



Total Employees

1470

Average Age

36.92

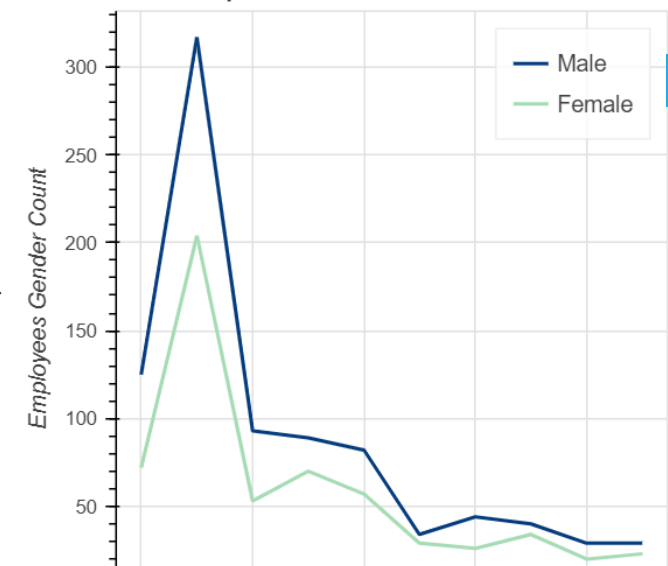
Avg. Years at Company

7.008

Avg. Total Working Years

11.28

Total Companies Worked For



## Total Employees by Education Field

Life Sciences	606
Medical	464
Marketing	159
Technical Degree	132
Other	82
Human Resources	27

