

Monthly Attendance Tracker-ALL Department

Click To next

1920

Total Man Days

57

Man Days Lost-Auditing

66

Man Days Lost-Finance

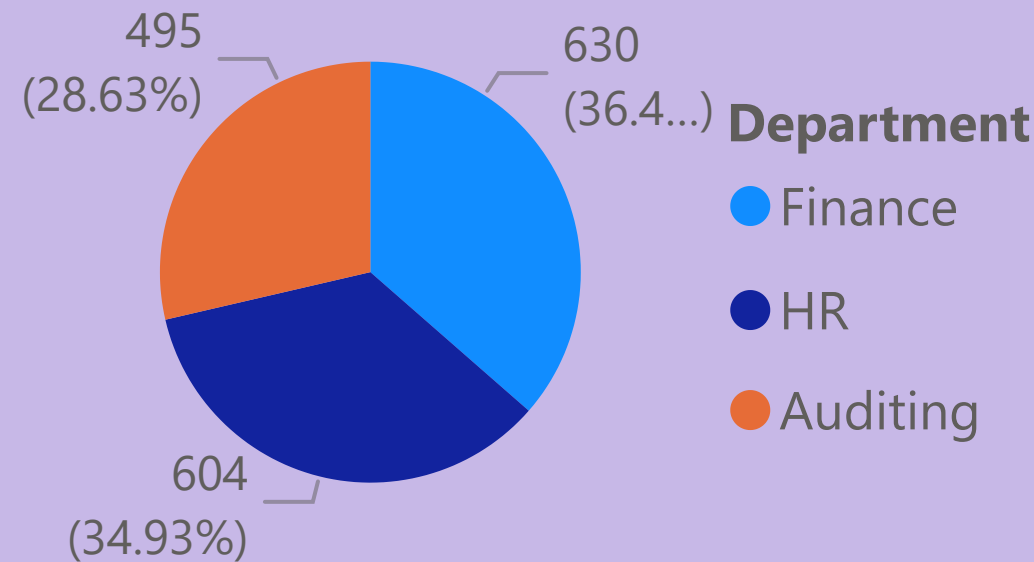
68

Man Days Lost-Finance

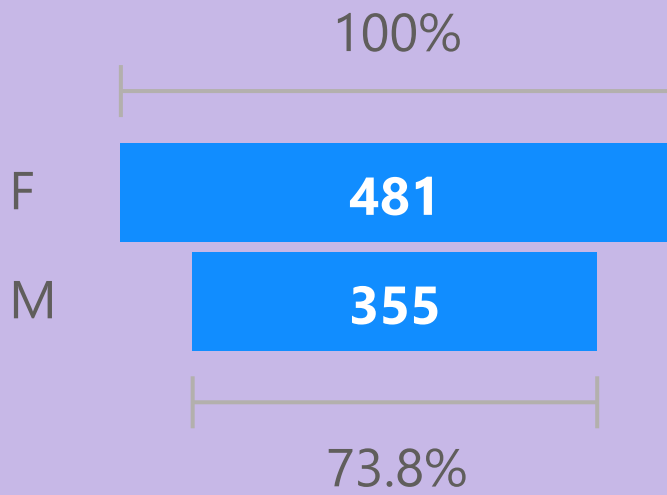
Day	Auditing	Finance	HR	Total
2	9%		7%	5%
3	9%	3%	11%	8%
4	13%	14%	14%	14%
5	13%	21%	7%	14%
6	9%	24%	14%	16%
7	9%	10%	4%	8%
9	9%	10%	14%	11%
10	22%	17%		13%
11	4%	3%	14%	8%
12	17%		14%	10%
13	4%	14%	7%	9%
14		7%	14%	8%
16	4%	14%	11%	10%
17	17%	3%	7%	9%
18	9%	10%	21%	14%
19	9%	3%	21%	11%
20	13%			4%
Total	100%	97%	86%	94%

Department	Count of Late/On-Time
▲	
⊕ Auditing	234
⊕ Finance	309
⊕ HR	293
Total	836

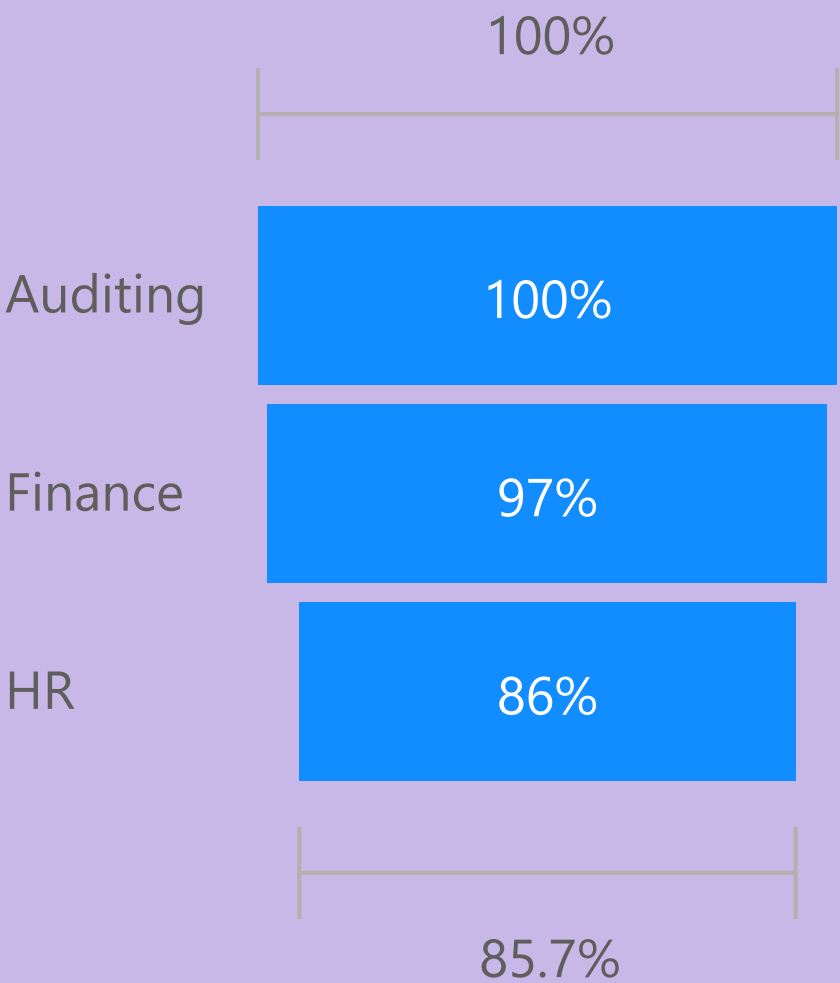
TotalPresentDays by Department



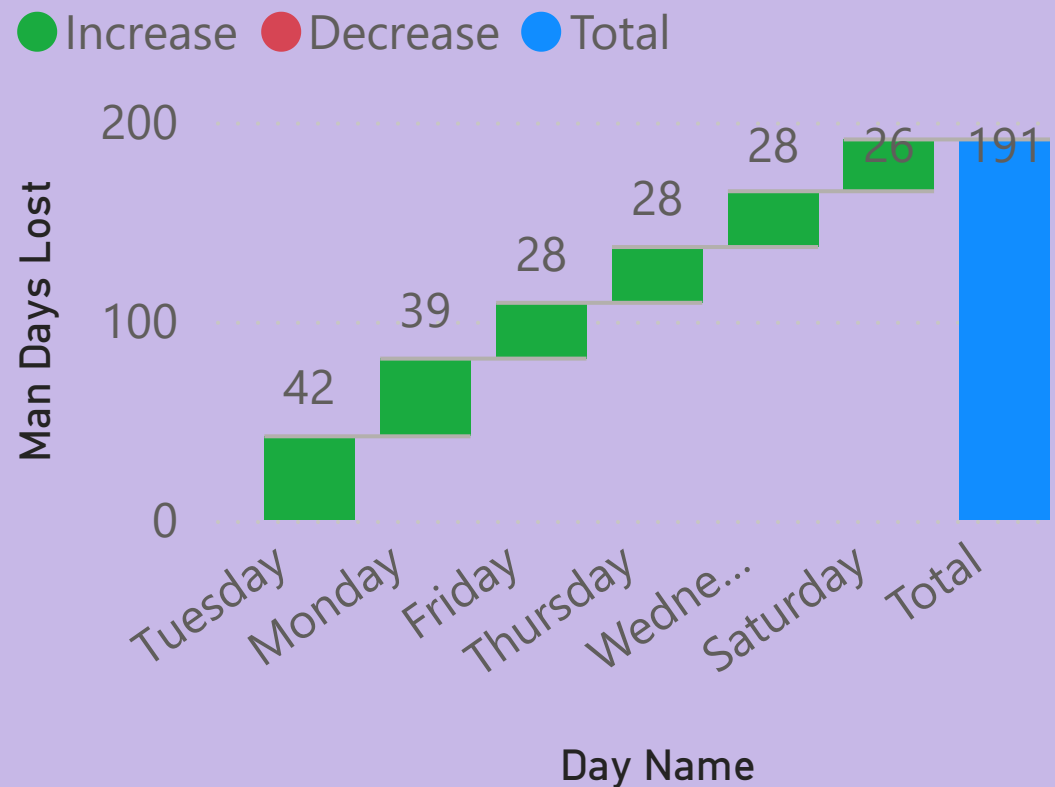
Late arrivals by gender



%Absent by Department



Man Days Lost by Day Name



LateArrivalsByGender and Man Days Lost by Department

