











## Top 10 products based on the % increase in their net sales from 2020 to 2021

### FILTERS

region	All
division	All

All values in USD

Country	2020	2021	% Increase
AQ Electron 4 3600 Desktop Processor	3.0M	19.4M	 641.3%
AQ Smash 2	0.4M	11.2M	 2589.5%
AQ Home Allin1	0.7M	5.2M	 769.0%
AQ GT 21	0.8M	4.4M	 561.1%
AQ Pen Drive DRC	0.6M	3.8M	 587.7%
AQ Zion Saga	0.7M	3.6M	 528.5%
AQ Mx NB	0.0M	1.4M	 5723.5%
AQ LION x3	0.1M	1.2M	 1792.3%
AQ LION x2	0.1M	0.9M	 1768.9%
AQ LION x1	0.0M	0.8M	 1719.5%
<b>Grand Total</b>	<b>6.4M</b>	<b>52.0M</b>	<b>808.0%</b>